7 Mile Advisors



## Sectorwatch: Enterprise Software

November 2021



## Enterprise Software

- 4 Sector Dashboard
- 5 Public Basket Overview
- 6 Public Basket Performance
- 8 Operational Metrics
- 11 Valuation Comparison
- 14 Recent Deals
- 15 Appendix



7 Mile Advisors appreciates the opportunity to present this confidential information to the Company. This document is meant to be delivered only in conjunction with a verbal presentation, and is not authorized for distribution. Please see the Confidentiality Notice & Disclaimer at the end of the document. All data cited in this document was believed to be accurate at the time of authorship and came from publicly available sources. Neither 7 Mile Advisors nor 7M Securities make warranties or representations as to the accuracy or completeness of third-party data contained herein. This document should be treated as confidential and for the use of the intended recipient only. Please notify 7 Mile Advisors if it was distributed in error.

## Overview

#### 7MA provides Investment Banking & Advisory Services to the Business Services and Technology Industries globally.

We advise on M&A and private capital transactions and provide market assessments and benchmarking. As a close-knit team with a long history together and a laser focus on our target markets, we help our clients sell their companies, raise capital, grow through acquisitions, and evaluate new markets.

We publish our sectorwatch, a review of M&A and operational trends in the industries we focus.

#### DASHBOARD

- Summary metrics on the sector
- Commentary on market momentum by comparing the most recent 12-month performance against the last 3-year averages.

#### PUBLIC BASKET PERFORMANCE

• Summary valuation and operating metrics for a basket of comparable public companies.

#### **VALUATION COMPARISON**

• Graphical, detailed comparison of valuation multiples for the public basket.

#### **RECENT DEALS**

• The most recently announced deals in the sector





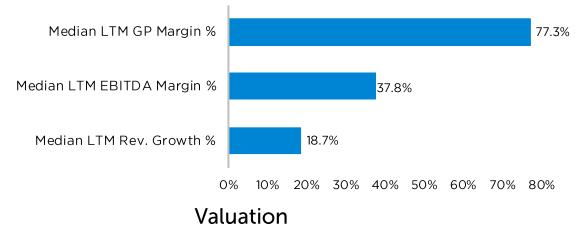
#### **REVENUE GROWTH MOMENTUM**

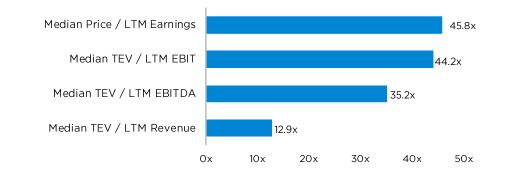


1 - year revenue growth compared to revenue growth average for last 3 years - Current revenue growth rate exceeds the average of the last 3 years by this amount, indicating that market momentum is increasing



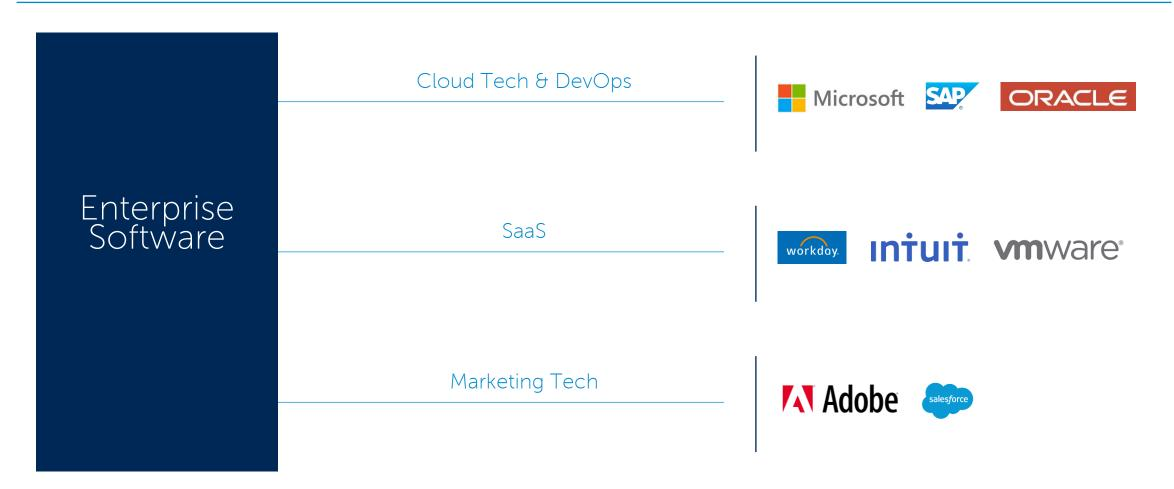
#### **Operating Metrics**







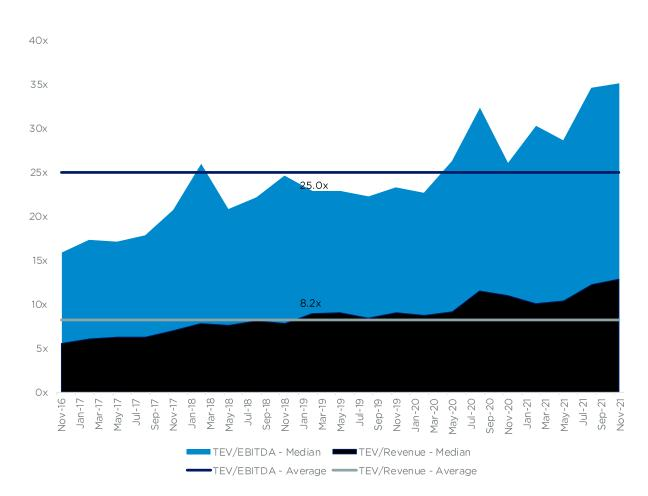
## Public Basket Overview



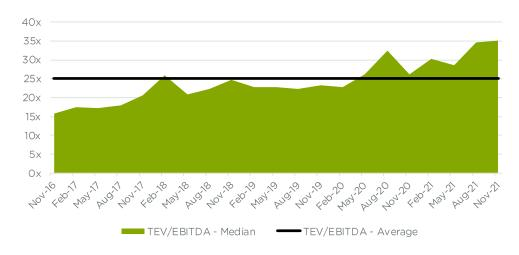


| Company                   | TEV \$m   | LTM<br>EBITDA \$m | LTM Rev<br>\$m | Rev<br>Growth<br>YoY | GP %  | EBITDA % | TEV / Rev<br>X | TEV /<br>EBITDA X | # FTEs  | Rev / FTE<br>\$k |
|---------------------------|-----------|-------------------|----------------|----------------------|-------|----------|----------------|-------------------|---------|------------------|
| VMware                    | 50,177    | 4,672             | 12,290         | 8.4%                 | 82.4% | 38.0%    | 4.1x           | 10.7x             | 34,000  | 361              |
| Workday                   | 67,967    | 1,595             | 4,894          | 17.6%                | 72.4% | 32.6%    | 13.9x          | 42.6x             | 12,500  | 392              |
| SAP                       | 161,147   | 12,301            | 32,743         | -1.6%                | 71.9% | 37.6%    | 4.9x           | 13.1x             | 105,015 | 312              |
| Intuit                    | 188,104   | 3,571             | 10,317         | 31.6%                | 82.1% | 34.6%    | 18.2x          | 52.7x             | 13,500  | 764              |
| Salesforce.com            | 284,111   | 6,250             | 23,539         | 21.5%                | 74.3% | 26.6%    | 12.1x          | 45.5x             | 56,606  | 416              |
| Oracle                    | 296,220   | 20,941            | 40,840         | 4.1%                 | 80.2% | 51.3%    | 7.3x           | 14.1x             | 132,000 | 309              |
| Adobe Systems             | 313,548   | 7,117             | 15,099         | 21.4%                | 88.2% | 47.1%    | 20.8x          | 44.1x             | 22,516  | 671              |
| Microsoft                 | 2,407,985 | 86,617            | 176,251        | 19.8%                | 68.9% | 49.1%    | 13.7x          | 27.8x             | 181,000 | 974              |
| Average                   | 471,157   | 17,883            | 39,497         | 15.4%                | 77.6% | 39.6%    | 11.9×          | 31.3x             | 69,642  | 525              |
| Median                    | 236,107   | 6,684             | 19,319         | 18.7%                | 77.3% | 37.8%    | 12.9x          | 35.2x             | 45,303  | 404              |
| share price as of 30Nov21 | 1         |                   |                | •                    | •     | 1        |                |                   |         |                  |

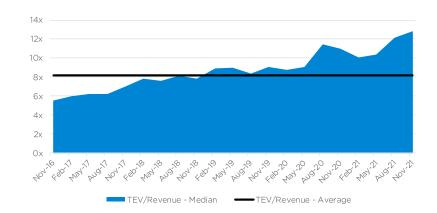




#### Public EBITDA Multiples over Time

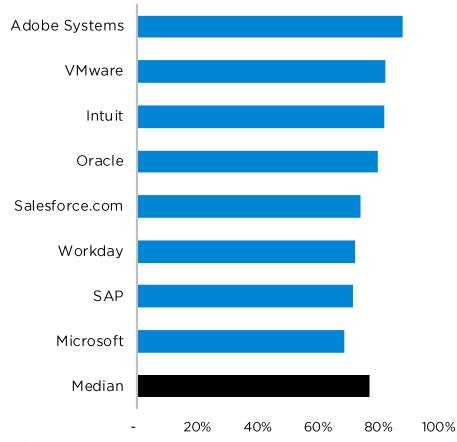


#### Public Revenue Multiples over Time

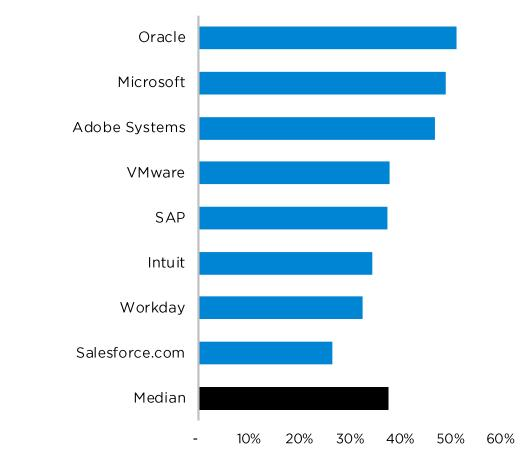




## **Operational Metrics**



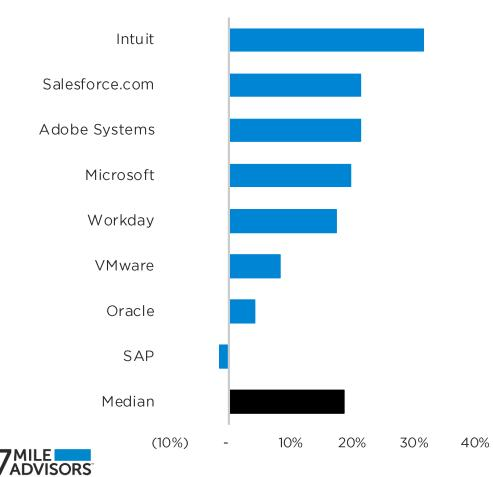
#### LTM Gross Profit Margin %



#### LTM EBITDA %

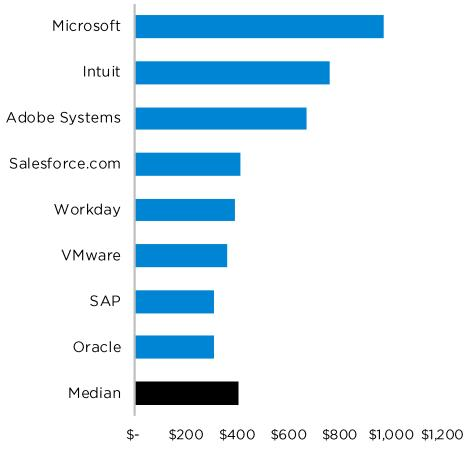


## **Operational Metrics**



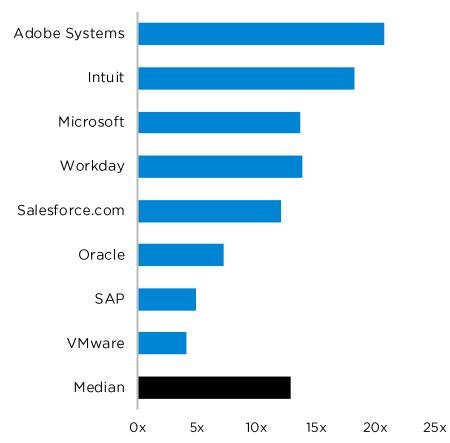
#### LTM Revenue Growth %

#### LTM Revenue per Full Time Employee x 000's



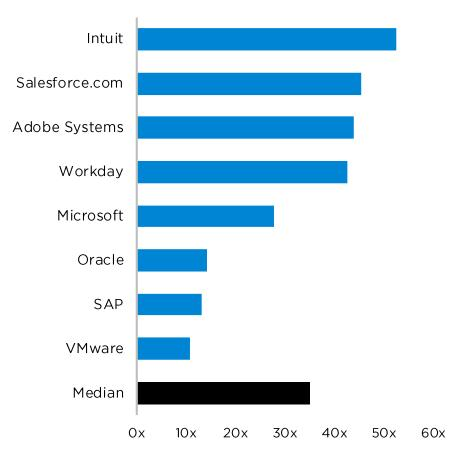


## Valuation



#### TEV / LTM Revenue

#### TEV / LTM EBITDA



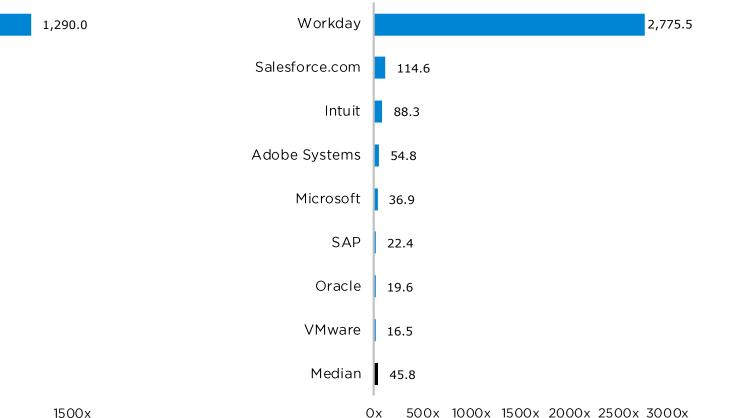


## Valuation

Workday 1,290.0 Salesforce.com 91.5 Intuit 72.4 Adobe Systems 56.6 Microsoft 31.8 SAP 23.1 Oracle 19.0 VMware 12.8 Median 44.2 Оx 500x 1000x

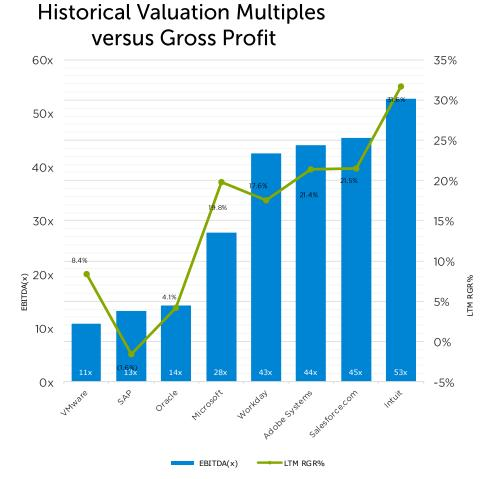
**TEV / LTM EBIT** 

Price / LTM Earnings

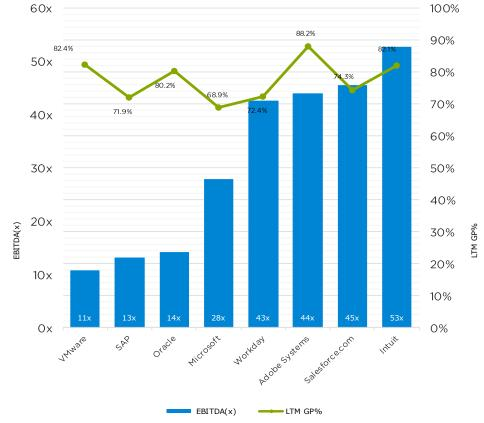




## Valuation



## Historical Valuation Multiples versus Revenue Growth Rate





## Recent Transactions

| Date      | Target                                    | Buyer                            | Total Transaction <u>Amount</u> | Target<br>Revenue | TEV /<br>Revenue | TEV /<br>EBITDA |
|-----------|---|----------------------------------|---------------------------------|-------------------|------------------|-----------------|
| 23-Nov-21 | Snapview                                  | BSI Business Systems Integration | -                               | -                 | -                | -               |
| 18-Nov-21 | Craft.io                                  | Fosun RZ Capital                 | 14.50                           | -                 | -                | -               |
| 17-Nov-21 | e-Emphasys                                | TA Associates Management         | -                               | -                 | -                | -               |
| 17-Nov-21 | Lemonsoft                                 | -                                | 62.40                           | -                 | -                | -               |
| 17-Nov-21 | Paragon Data Labs                         | Jody Kochansky                   | 2.30                            | -                 | -                | -               |
| 10-Nov-21 | Gett                                      | Rosecliff Acquisition I          | 253.00                          | -                 | -                | -               |
| 10-Nov-21 | Gett                                      | Access Technology Ventures       | 30.00                           | -                 | -                | -               |
| 10-Nov-21 | Woobie                                    | -                                | 0.05                            | -                 | -                | -               |
| 20-Oct-21 | Fyllo                                     | Ambria Capital                   | 40.00                           | -                 | -                | -               |
| 05-Nov-21 | Qad                                       | Thoma Bravo                      | 2000.00                         | 327.45            | 5.69             | 99.69           |
| 02-Nov-21 | Insilico Biotechnology                    | Yokogawa Electric                | -                               | -                 | -                | -               |
| 01-Nov-21 | LeapYear (Business/Productivity Software) | Harpoon                          | 16.00                           | -                 | -                | -               |
| 01-Nov-21 | SunSmart                                  | Venture Garage                   | -                               | -                 | -                | -               |
| 28-Oct-21 | AptEdge                                   | National Grid Partners           | -                               | -                 | -                | -               |
| 28-Oct-21 | NeuVector                                 | SUSE                             | 130.00                          | -                 | -                | -               |
| 27-Oct-21 | qBotica                                   | Peacock Ventures                 | 1.00                            | -                 | -                | -               |
| 27-Oct-21 | Waterdata                                 | -                                | -                               | -                 | -                | -               |
| 26-Oct-21 | Controltec                                | The Firmament Group              | -                               | -                 | -                | -               |
| 26-Oct-21 | Identitii                                 | -                                | 4.41                            | -                 | -                | -               |
| 26-Oct-21 | Ultimedia                                 | Remarkable Group International   | -                               | -                 | -                | -               |
| 22-Oct-21 | Clear Software                            | Microsoft                        | -                               | -                 | -                | -               |
| 22-Oct-21 | Clear Software                            | Innovatemap                      | 1.68                            | -                 | -                | -               |
| 22-Oct-21 | GoLinks                                   | FundersClub                      | 24.00                           | -                 | -                | -               |
| 22-Oct-21 | reeazily                                  | Moxi Works                       | -                               | -                 | -                | -               |
| 21-Oct-21 | MediSponsor                               | -                                | -                               | -                 | -                | -               |



Enterprise Software - November 2021

## Appendix

*Public Basket Contact Information* 

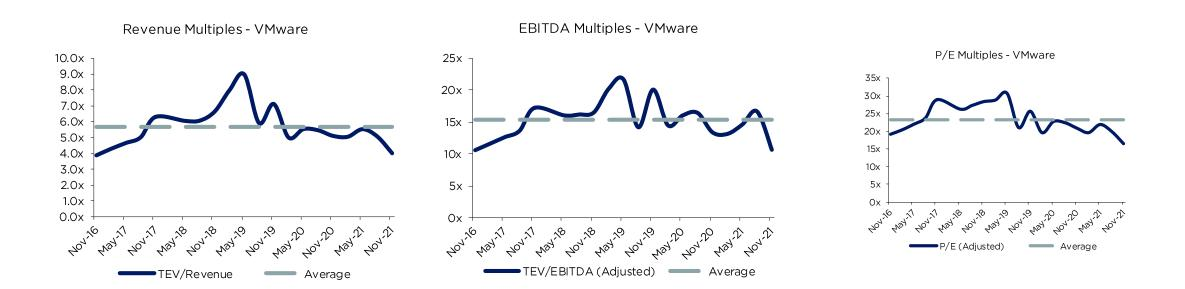


#### VMware

# VMware is an industry leader in virtualizing IT infrastructure and became a stand-alone entity after spinning off from Dell Technologies in November 2021.

The software provider operates in the three segments: licenses; subscriptions and software as a service; and services. VMware's solutions are used across IT infrastructure, application development, and cybersecurity teams, and the company takes a neutral approach to being the cohesion between cloud environments. The Palo Alto, California, firm operates and sells on a global scale, with about half its revenue from the United States, through direct sales, distributors, and partnerships.





| Company Name | Date      | Deal Synopsis   |
|--------------|-----------|---|
| Mesh7        | 31-Mar-21 | The company was acquired by VMware (NYS: VMW), a subsidiary of Dell Technologies (NYS: DELL), for an undisclosed amount on<br>March 18, 2021. |
| SaltStack    | 13-Oct-20 | The company was acquired by VMware (NYS: VMW), a subsidiary of Dell Technologies (NYS: DELL), for \$51 million on October 13, 2020.<br>16     |

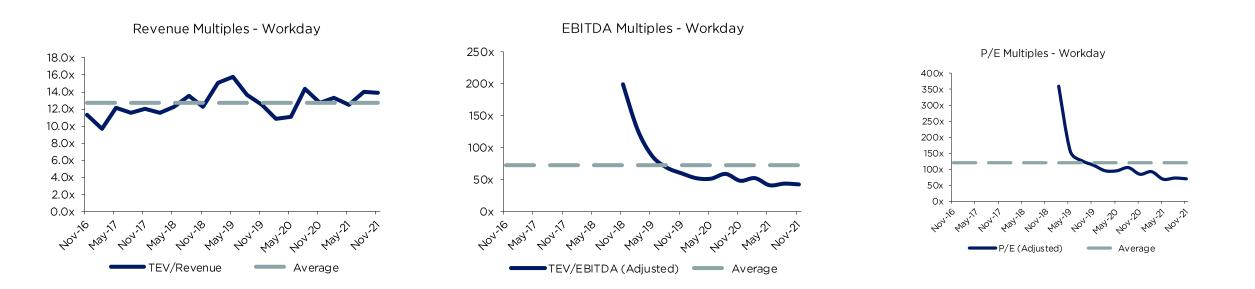
#### Workday

### Workday is a software company that offers human capital management, or HCM, financial management, and business planning solutions.

Known for being a cloud-only software provider, Workday is headquartered in Pleasanton, California. Founded in 2005, Workday now employs over 12,000 employees.



Workday



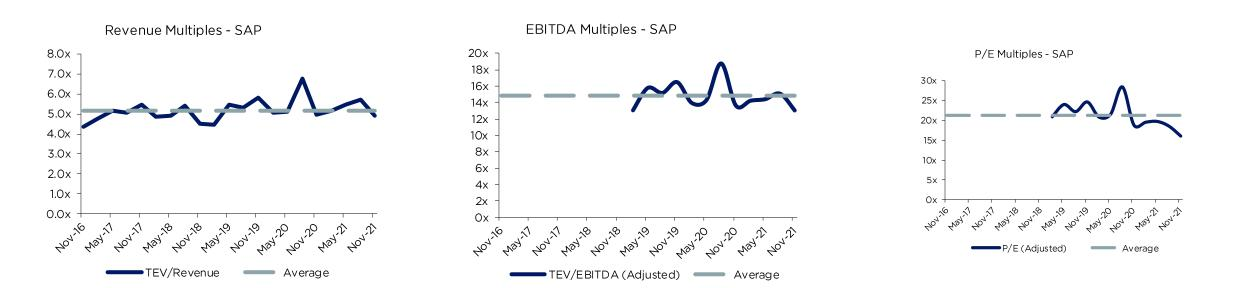
| Company Name            | Date      | Deal Synopsis  |    |
|-------------------------|-----------|--|----|
| Zimit                   | 08-Sep-21 | The company was acquired by Workday (NAS: WDAY) on an undisclosed date.                |    |
| Peakon<br><b>7 MILE</b> | 09-Mar-21 | The company was acquired by Workday (NAS: WDAY) for \$701.74 million on March 9, 2021. | 18 |

#### SAP

# Founded in 1972 by former IBM employees, SAP provides database technology and enterprise resource planning software to enterprises around the world.

Across more than 180 countries, the company serves 440,000 customers, approximately 80% of which are small to medium-size enterprises.





| Company Name | Date    | Deal Synopsis   |
|--------------|---------|---|
| ScaleMP      | 1/6/20  | The company was acquired by SAP (ETR: SAP) for an undisclosed amount on June 4, 2021.   |
| SAP Fioneer  | 5/22/19 | Dediq and SAP have entered into an agreement to form a joint venture as of April 13, 2021. As result of this transaction, SAP will hold a 20% stake in the company. |

#### SAP

#### Intuit

### Intuit is a provider of small-business accounting software (QuickBooks), personal tax solutions (TurboTax), and professional tax offerings (Lacerte).

Founded in the mid-1980s, Intuit controls the majority of U.S. market share for small-business accounting and DIY tax-filing software.



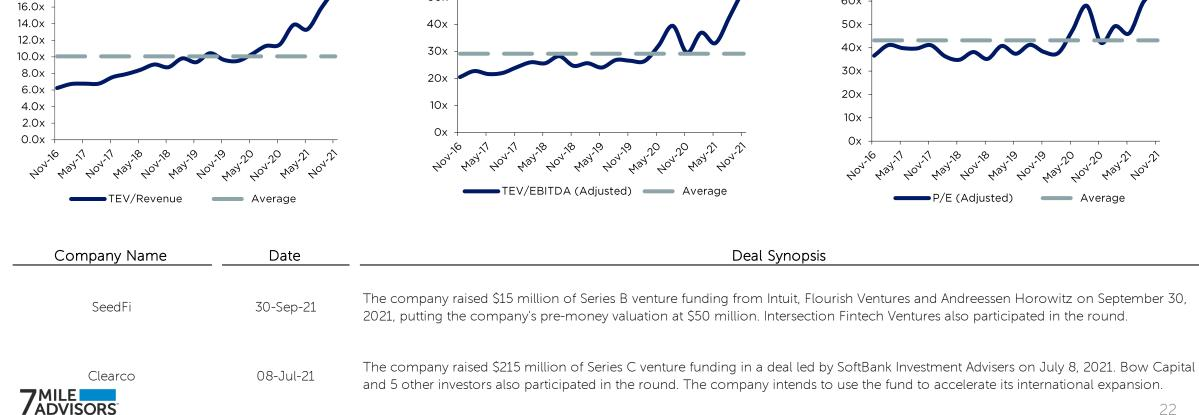
#### 22

## Public Basket

**Revenue Multiples - Intuit** 

20.0x

18.0x



EBITDA Multiples - Intuit

60x

50x

#### Intuit

P/E Multiples - Intuit

70x

60x

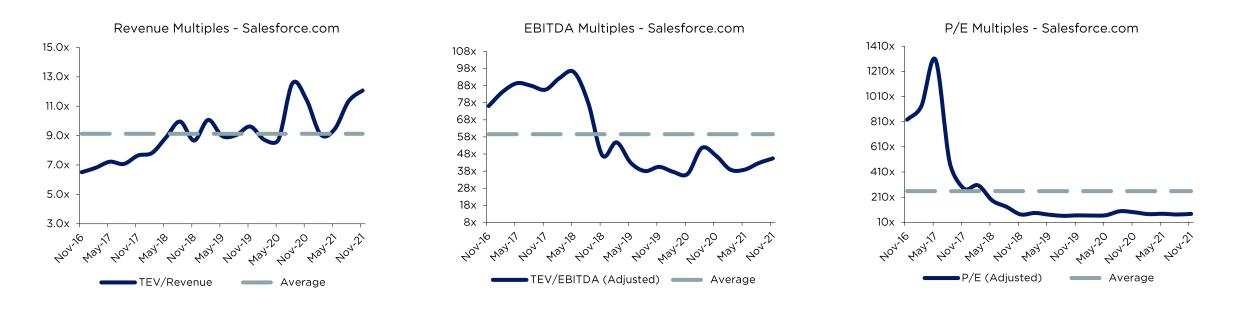
#### Salesforce.com

#### Salesforce.com provides enterprise cloud computing solutions, including Sales Cloud, the company's main customer relationship management software-as-a-service product.

Salesforce.com also offers Service Cloud for customer support, Marketing Cloud for digital marketing campaigns, Commerce Cloud as an e-commerce engine, the Salesforce Platform, which allows enterprises to build applications, and other solutions, such as MuleSoft for data integration.



#### Salesforce.com



| Company Name | Date      | Deal Synopsis   |
|--------------|-----------|---|
| LevelJump    | 01-Oct-21 | The company was acquired by Salesforce for an undisclosed sum on October 01 2021.   |
| Servicetrace | 02-Sep-21 | The company was acquired by Salesforce.com (NYS: CRM) for an undisclosed amount on September 2, 2021. The acquisition will help<br>Salesforce.com clients streamline their sales operations and customer case resolution. i5invest also participated in the round<br>24 |



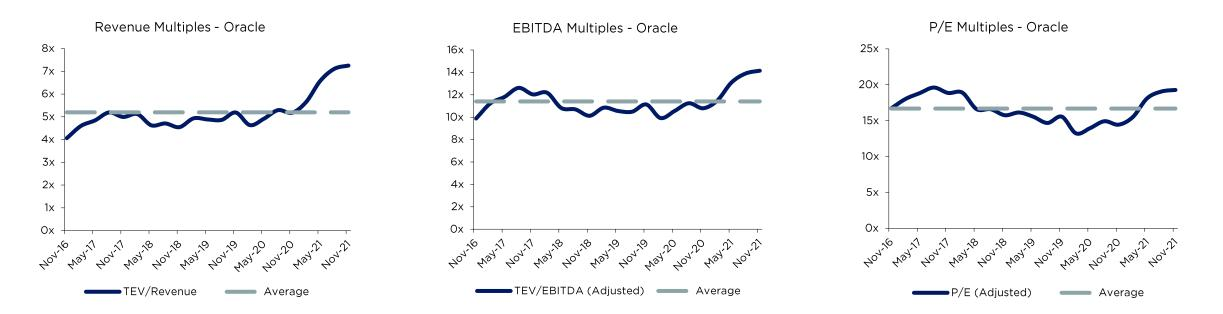


#### Oracle

#### Oracle provides database technology and enterprise resource planning, or ERP, software to enterprises around the world.

Founded in 1977, Oracle pioneered the first commercial SQL-based relational database management system. Today, Oracle has 430,000 customers in 175 countries, supported by its base of 136,000 employees.





| Company Name            | Date      | Deal Synopsis   |              |
|-------------------------|-----------|---|--------------|
| GloriaFood              | 25-Jun-21 | The company was acquired by Oracle (NYS: ORCL) for an undisclosed amount on June 25, 2021. The acquisition will allow the acquirer to expand the ecosystem of HoReCa MICROS Simphony Cloud POS orders with a global ordering and marketing system enable restaurants of all sizes to go digital and serve customers directly via the web, mobile, and applications. |              |
| FarApp <b>TADVISORS</b> | 06-Apr-21 | The company was acquired by Oracle (NYS: ORCL) for an undisclosed amount on April 6, 2021. The acquisition enable Oracle a<br>seamless and unified experience for NetSuite customers. The FarApp team will join the Oracle NetSuite Global Business Unit<br>organization.   | a more<br>26 |

#### Oracle

Adobe Systems

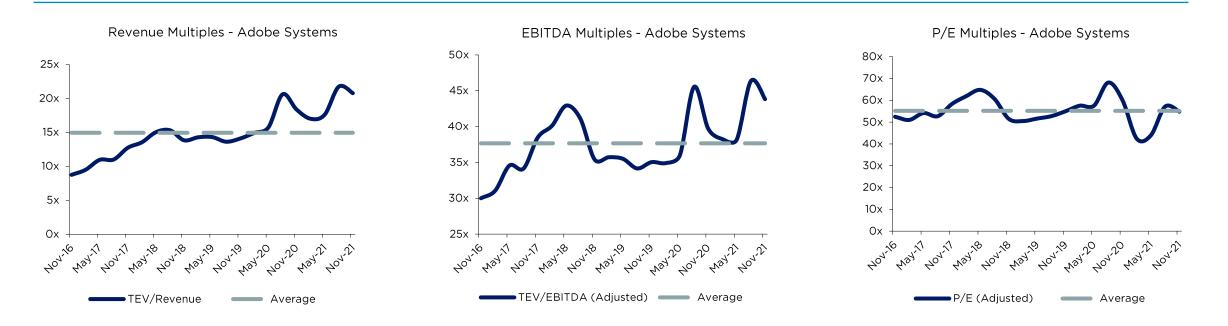
#### Adobe Systems

Adobe provides content creation, document management, and digital marketing and advertising software and services to creative professionals and marketers for creating, managing, delivering, measuring, optimizing and engaging with compelling content multiple operating systems, devices and media.

The company operates with three segments: digital media content creation, digital experience for marketing solutions, and publishing for legacy products (less than 5% of revenue).



#### Adobe Systems



| Company Name      |           |  |
|-------------------|-----------|--|
| Tiled             | 08-Sep-21 | The company raised \$13.70 million through a combination of Series A 1, Series A 2 and Series A 3 venture funding in a deal led by<br>Signal Peak Ventures on September 8, 2021, putting the company's pre-money valuation at \$35 million. Seismic (Business/Productivity<br>Software), Adobe Systems, University Growth Fund, and BYU Cougar Capital also participated in the round. |
| Workfront         | 07-Dec-20 | The company was acquired by Adobe Systems (NAS: ADBE) for \$1.524 billion on December 7, 2020.   |
| <b>Z</b> ADVISORS |           | 28   |

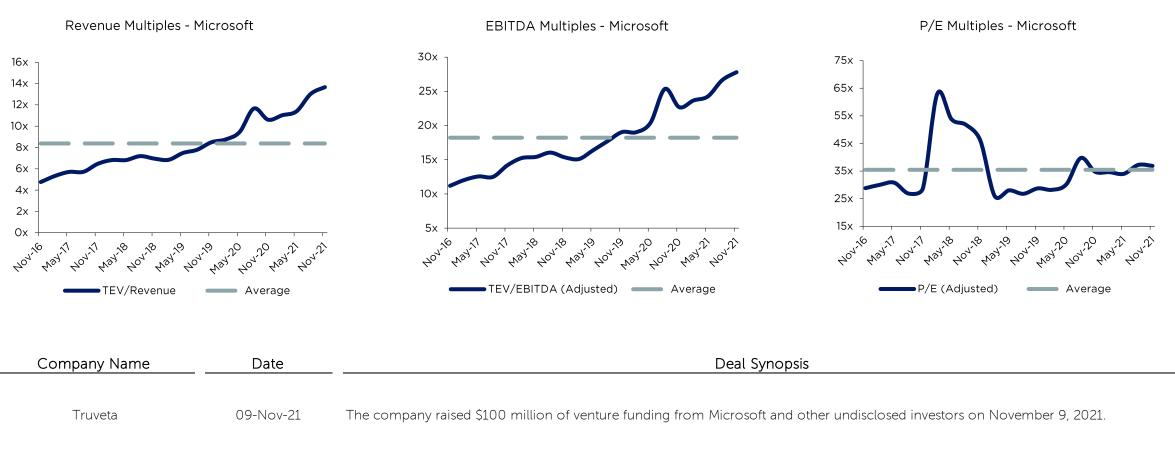
#### Microsoft

## Microsoft develops and licenses consumer and enterprise software.

It is known for its Windows operating systems and Office productivity suite. The company is organized into three equally sized broad segments: productivity and business processes (legacy Microsoft Office, cloud-based Office 365, Exchange, SharePoint, Skype, LinkedIn, Dynamics), intelligence cloud (infrastructure- and platform-as-a-service offerings Azure, Windows Server OS, SQL Server), and more personal computing (Windows Client, Xbox, Bing search, display advertising, and Surface laptops, tablets, and desktops).



Microsoft



Clear Software

22-Oct-21

The company was acquired by Microsoft (NAS: MSFT) for an undisclosed amount on October 22, 2021. The acquisition will allow Clear Software's API access and system knowledge to strengthen Microsoft Power Platform's integration with outside systems and accelerate how customers leverage data and processes that reside beyond Microsoft first-party services.

## Contact Info

7MA provides Investment Banking & Advisory Services to the Business Services and Technology Industries globally. We advise on M&A and private capital transactions and provide market assessments and benchmarking.

As a close-knit team with a long history together and a laser focus on our target markets, we help our clients sell their companies, raise capital, grow through acquisitions, and evaluate new markets. Securities offered through 7M Securities LLC.



| Leroy Davis, Partner                         | 704.899.5962       | leroy@7mileadvisors.com           |   |
|--|--------------------|-----------------------------------|---|
| Tripp Davis, Partner                         | 704.899.5762       | tripp@7mileadvisors.com           |   |
| Andy Johnston, Partner                       | 704.899.5961       | andy@7mileadvisors.com            |   |
| John Cooper, Partner                         | 704.973.3996       | john@7mileadvisors.com            |   |
| Mark Landry, Partner                         | 561.972.0609       | mark@7mileadvisors.com            |   |
| Simon Baitler, Executive Managing Director   | 310.829.1635       | simon.baitler@7mileadvisors.com   | _ |
| Tim Frye, Managing Director                  | 704.973.3994       | tim@7mileadvisors.com             |   |
| Kristina Sergueeva, Managing Director        | 704.899.5149       | kristina@7mileadvisors.com        |   |
| Horacio Yenaropulos, Managing Director       | (+) 54.261.4617300 | horacio@7mileadvisors.com         | _ |
| Chris Calton, Senior Advisor                 | 629.236.6119       | chris.calton@7mileadvisors.com    |   |
| Steve Buffington, Vice President             | 704.960.1828       | steve@7mileadvisors.com           |   |
| Ben Garber, Vice President                   | 412.626.7898       | ben.garber@7mileadvisors.com      |   |
| Garth Martin, Vice President                 | 704.973.3997       | garth.martin@7mileadvisors.com    |   |
| Nicholas Prendergast, Vice President         | 704.973.3995       | nicholas@7mileadvisors.com        |   |
| Sydney Scadden, Vice President               | 704.973.3998       | sydney@7mileadvisors.com          |   |
| Ilia Ulianchuk, Vice President               | 704.414.8743       | ilia@7mileadvisors.com            |   |
| Ariail Barker, Director, Sales & Marketing   | 704.981.2908       | ariail@7mileadvisors.com          |   |
| Ben Bruggeworth, VP, Business Development    | 704.365.8859       | ben.bruggeworth@7mileadvisors.com |   |
| Steve Sypek, VP, Business Development        | 704.414.8736       | steve.sypek@7mileadvisors.com     |   |
| Emily Halstenberg, Marketing & Sales Manager | 704.409.9912       | emily@7mileadvisors.com           |   |
| Alexis Papa, Marketing & Sales Coordinator   | 704.414.8732       | lexi.papa@7mileadvisors.com       |   |
| Nic Anderko, Analyst, Business Development   | 704.398.3991       | nic.anderko@7mileadvisors.com     |   |
| Kevin Postigo, Associate                     | 704.912.4903       | kevin.postigo@7mileadvisors.com   |   |
| Conor Smith, Associate                       | 704.855.2134       | conor.smith@7mileadvisors.com     |   |
| Nic Anderle, Senior Analyst                  | 704.826.7492       | nic.anderle@7mileadvisors.com     |   |
| Chris McConnell, Senior Analyst              | 704.912.4584       | chris@7mileadvisors.com           |   |
| Adam Alderfer, Analyst                       | 704.644.1917       | adam@7mileadvisors.com            |   |
| Lucas Cerbelli, Analyst                      | 704.336.0118       | lucas@7mileadvisors.com           |   |
| Tanner Lange, Analyst                        | 704.672.0611       | tanner.lange@7mileadvisors/com    |   |
| Trent McCauley, Analyst                      | 704.644.1916       | trent.mccauley@7mileadvisors.com  |   |
| Tyler Ratterree, Analyst                     | 704.706.9168       | tyler@7mileadvisors.com           |   |