7 Mile Advisors



# Sectorwatch: Software Engineering

April 2022



# Software Engineering

- 4 Sector Dashboard
- 5 Public Basket Overview
- 6 Public Basket Performance
- 8 Operational Metrics
- 11 Valuation Comparison
- 14 Recent Deals
- 15 Appendix



7 Mile Advisors appreciates the opportunity to present this confidential information to the Company. This document is meant to be delivered only in conjunction with a verbal presentation, and is not authorized for distribution. Please see the Confidentiality Notice & Disclaimer at the end of the document. All data cited in this document was believed to be accurate at the time of authorship and came from publicly available sources. Neither 7 Mile Advisors nor 7M Securities make warranties or representations as to the accuracy or completeness of third-party data contained herein. This document should be treated as confidential and for the use of the intended recipient only. Please notify 7 Mile Advisors if it was distributed in error.

## Overview

### 7MA provides Investment Banking & Advisory Services to the Business Services and Technology Industries globally.

We advise on M&A and private capital transactions and provide market assessments and benchmarking. As a close-knit team with a long history together and a laser focus on our target markets, we help our clients sell their companies, raise capital, grow through acquisitions, and evaluate new markets.

We publish our sectorwatch, a review of M&A and operational trends in the industries we focus.

#### DASHBOARD

- Summary metrics on the sector
- Commentary on market momentum by comparing the most recent 12-month performance against the last 3-year averages.

#### PUBLIC BASKET PERFORMANCE

• Summary valuation and operating metrics for a basket of comparable public companies.

#### **VALUATION COMPARISON**

• Graphical, detailed comparison of valuation multiples for the public basket.

#### **RECENT DEALS**

• The most recently announced deals in the sector





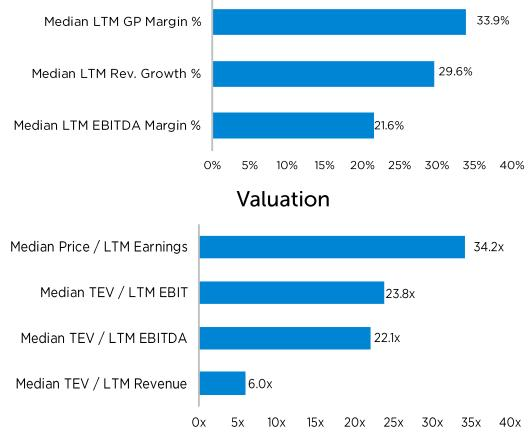
### REVENUE GROWTH MOMENTUM

### **13.2%**

1 - year revenue growth compared to revenue growth average for last 3 years - Current revenue growth rate exceeds the average of the last 3 years by this amount, indicating that market momentum is increasing

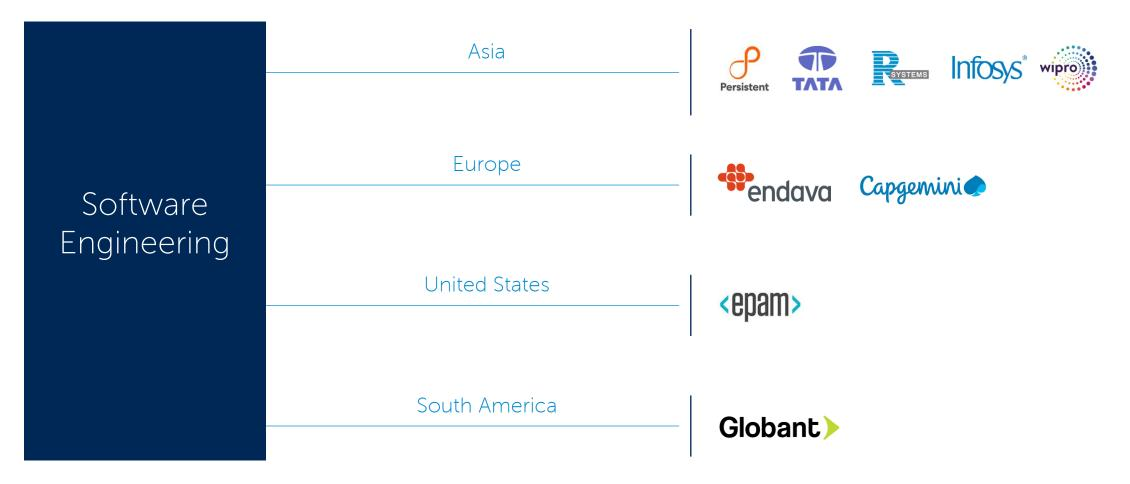


### **Operating Metrics**





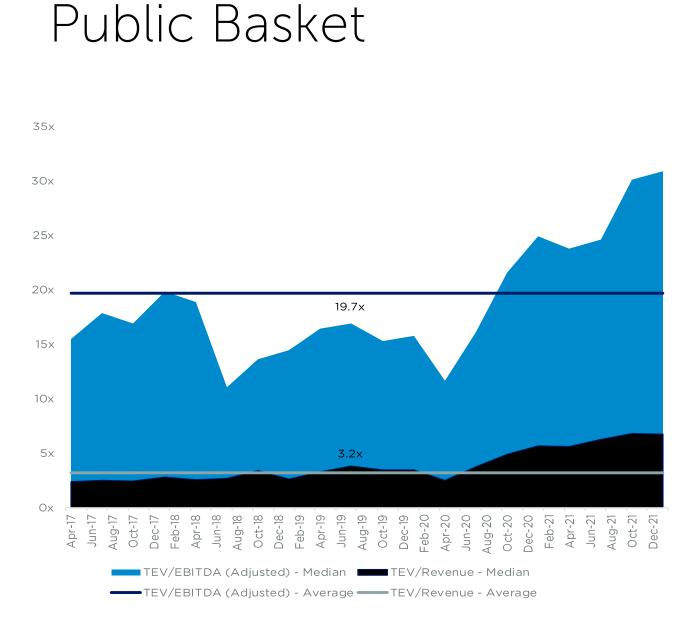
# Public Basket Overview



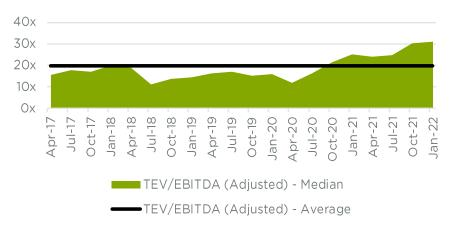


Company	TEV \$m	LTM EBITDA \$m	LTM Rev \$m	Rev Growth YoY	GP %	EBITDA %	TEV / Rev X	TEV / EBITDA X	# FTEs	Rev / FTE \$k
R Systems International	366	#N/A	156	31.2%	32.5%	#N/A	2.3x	#N/A	2,247	70
Persistent Systems	4,181	133	701	29.6%	38.1%	19.0%	6.0x	31.3x	10,632	66
Endava	6,602	163	758	43.9%	34.2%	21.5%	8.7x	40.6x	9,712	78
Globant	9,442	215	1,297	59.3%	38.2%	16.6%	7.3x	43.9x	23,526	55
EPAM Systems	15,299	814	3,758	41.3%	33.9%	21.7%	4.1x	18.8x	58,000	65
Wipro	37,449	2,250	10,073	21.3%	30.5%	22.3%	3.7x	16.6x	220,000	46
Capgemini	39,731	3,468	21,471	14.6%	26.4%	16.2%	1.9x	11.5x	324,684	66
Infosys	93,537	4,256	15,644	19.0%	33.5%	27.2%	6.0x	22.0x	279,617	56
Tata Consultancy Services	170,139	7,660	25,736	16.8%	43.3%	29.8%	6.6x	22.2x	509,058	51
Average	41,861	2,370	8,844	30.8%	34.5%	21.8%	5.2x	25.9x	159,720	61
Median	15,299	1,532	3,758	29.6%	33.9%	21.6%	6.0x	22.1x	58,000	65
share price as of 18Apr22	1			· · · · ·		1				

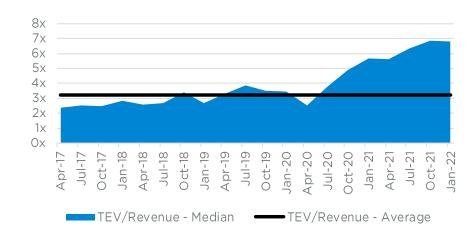




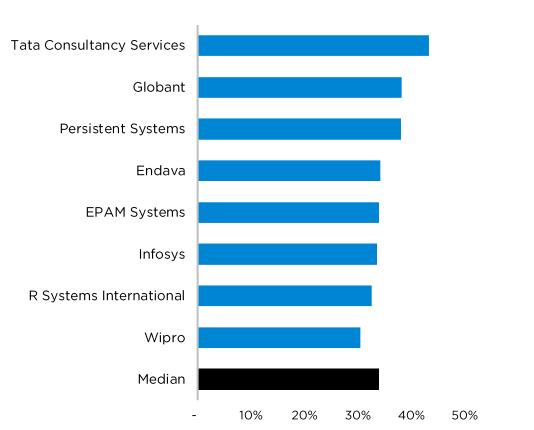
### Public EBITDA Multiples over Time



### Public Revenue Multiples over Time

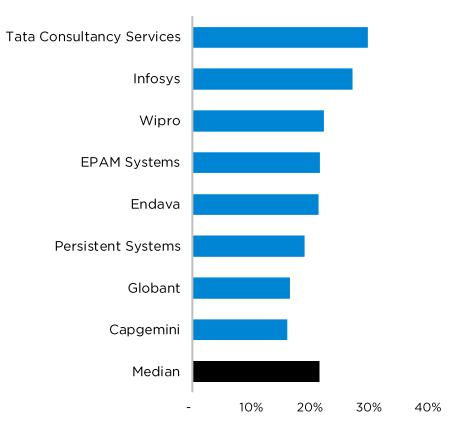


# **Operational Metrics**



### LTM Gross Profit Margin %







# **Operational Metrics**

#### Full Time Employee x 000's Globant Endava Endava **R** Systems International **EPAM** Systems Capgemini **R** Systems International Persistent Systems Persistent Systems EPAM Systems Wipro Infosys Infosys Globant Tata Consultancy Services Tata Consultancy Services Capgemini Wipro Median Median 10% 20% 30% 40% 50% 60% 70% \$20 \$-\$40 \$60 \$80

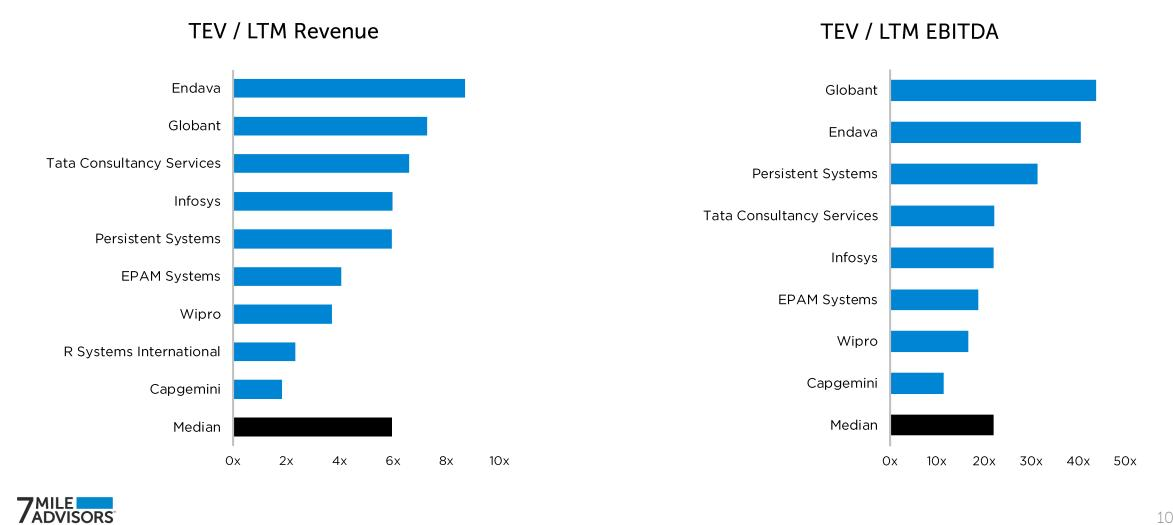
LTM Revenue per

### LTM Revenue Growth %



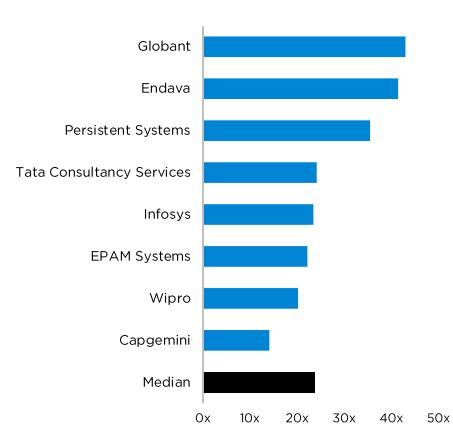
\$100

## Valuation



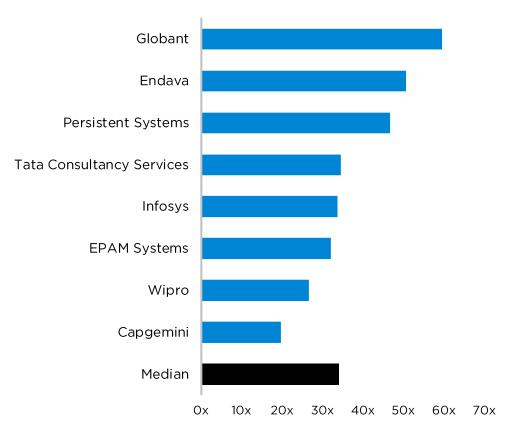
10

## Valuation



### TEV / LTM EBIT

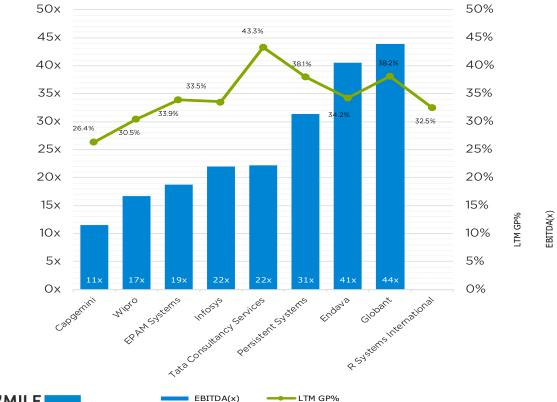
### Price / LTM Earnings



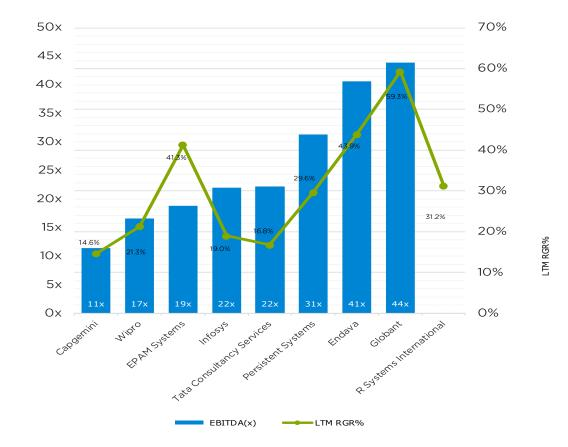


# Valuation

### Historical Valuation Multiples versus Gross Profit



### Historical Valuation Multiples versus Revenue Growth Rate



7 ADVISORS

EBITDA(x)

# Recent Transactions

		_	Total Transaction	Target Revenue (TTM		
Date	Target	Buyer	Amount	at time of deal)	TEV / Revenue	TEV / EBITDA
14-Apr-22	Baller Mixed Reality	American Leisure Holdings	-	-	-	-
12-Apr-22	Alliant Systems	Herrera Rodriguez Family	-	-	-	-
12-Apr-22	Embed	Littelfuse	-	-	-	-
12-Apr-22	iTrinegy	Calnex Solutions	3.85	-	-	-
12-Apr-22	IPermit	Arcxis Biotechnologies	-	-	-	-
11-Apr-22	LucaNet	HG Capital (UK)	-	-	-	-
11-Apr-22	Metageek	Auvik Networks	-	-	-	-
08-Apr-22	Factor10 Solutions	Prevas	-	-	-	-
08-Apr-22	Intenta (Automotive Division)	CARIAD	-	-	-	-
08-Apr-22	SCADA International	Magnesium Capital	-	-	-	-
07-Apr-22	Better Lives (IT Solutions)	Quadrasystems.net India	-	-	-	-
07-Apr-22	Enea Services Romania	AROBS Transilvania Software	19.70	-	-	-
07-Apr-22	SyncStream Solutions	OnCentive	-	-	-	-
05-Apr-22	Bottle POS	POS Nation	-	-	-	-
05-Apr-22	Codementor	Protocol Labs	-	-	-	-
05-Apr-22	Litreca	Main Capital Partners	-	-	-	-
05-Apr-22	Pactflow	Francisco Partners	-	-	-	-
04-Apr-22	Alfacod	Finlogic	5.01	-	-	-
04-Apr-22	Pipeline CRM	SaaS.group	-	-	-	-
04-Apr-22	Swift Labs	Blackline Safety	3.95	-	-	-
01-Apr-22	CloudHut	Redpanda Data	-	-	-	-
01-Apr-22	GLO Integration	Deloitte	-	-	-	-
01-Apr-22	MKCL Deutschland	Flex IT	-	-	-	-
21-Feb-22	Regola	Frequentis	-	-	-	-
17-Feb-22	KWizCom	Capficiency Private Equity Group	-	-	-	-



Software Engineering - April 2022

# Appendix

*Public Basket Contact Information* 





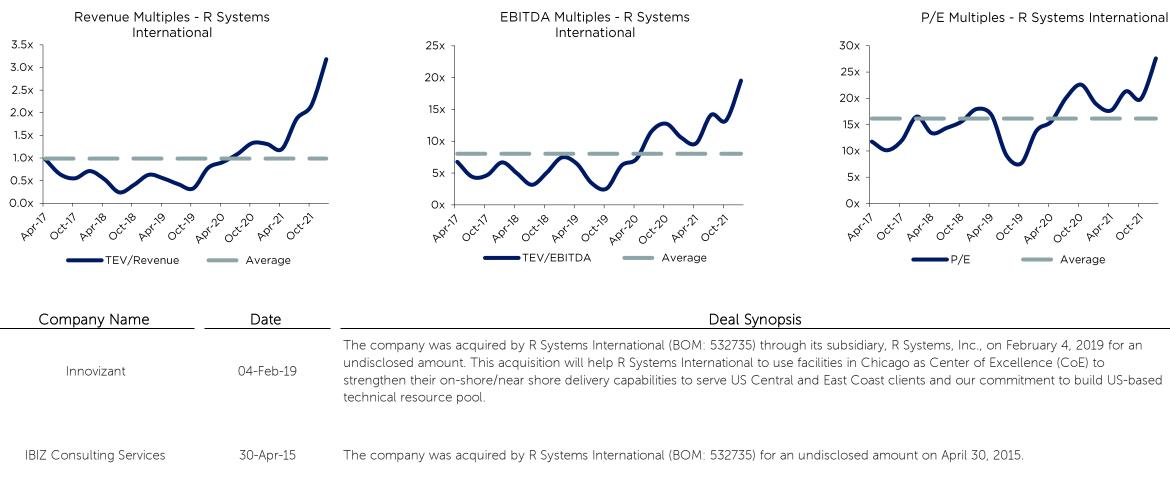
**R** Systems International

# R Systems International Ltd provides IT services and solutions.

It is organized into two business segments Information technology services and products and Business process outsourcing services. The company serves IT services and solutions to telecom and digital media, healthcare, manufacturing, government services and banking and finance industries.



### R Systems International





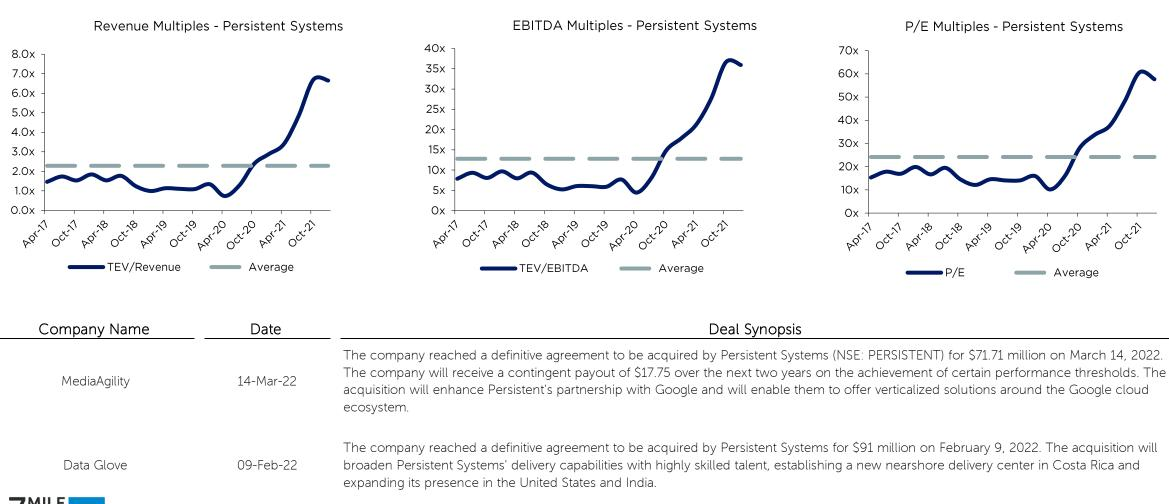
### Persistent Systems

Persistent Systems Ltd is an India-based provider of software solution organized in three segments based on end market: Technology Services; Alliance; and Accelerite.

Its solutions include cloud life cycle management, Internet of Things, unified endpoint management, endpoint detection and response, and Big Data analytics. The firm also offers product engineering services, platform-based cloud solutions, and Internet Protocol-based products. Most of the firm's revenue gets derived from the Technology Services segment.



### Persistent Systems







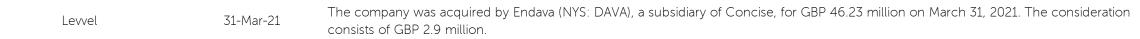
### Endava

### Endava PLC provides technology solutions.

It offers various services such as Agile Transformation, through which the company identify, define, and implement the mix of process, technology, and culture. It also provides Digital Evolution and Automation, Test Automation and Engineering, Cloud, Architecture, Software Engineering, and others. The company offers its services to various industries such as Finance, Retail and Consumer Goods, Telecommunication, Media, and Technology, Insurance and Healthcare, and others.



Revenue Multiples - Endava **EBITDA Multiples - Endava** P/E Multiples - Endava 18.0x 140x 250x 16.0x 120x 14.0x 200x 100x 12.0x 150x 10.0x 80x 8.0x 60x 100x 6.0x 40x 4.0x 50x 20x 2.0x 0.0x Оx Оx APTIT octill APTIO octive APril9 0021,19 APril9 ~Pr.20 APTIT 002:17 APr.18 201.20 0<sup>ct-20</sup> AQT-2 oct 0000000 A.PT.2 0<sup>CL-1</sup> octil A.94.18 APT-20 APTIT 0<sup>22-20</sup> OCTI PATIO CTI P POL-J oct EV/Revenue Average P/E (Adjusted) Average EV/EBITDA (Adjusted) Average **Company Name** Deal Synopsis Date The company was acquired by Endava (NYS: DAVA), a subsidiary of Concise, for an undisclosed amount on February 9, 2022. The Business Agility Consulting 09-Feb-22 acquisition enables Endava to solidify its position as a key digital acceleration player for next-generation cloud-based solutions.





20

Endava



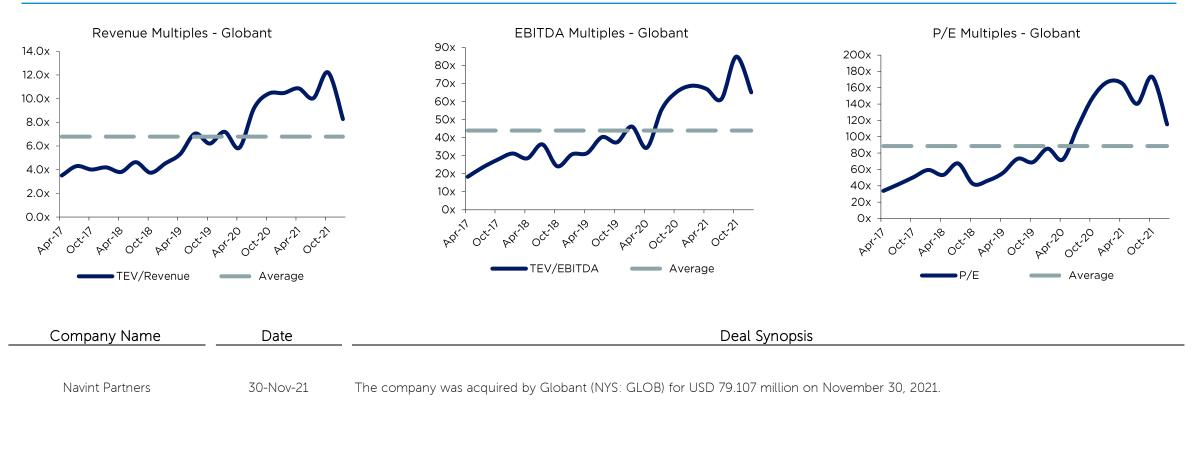
### Globant

# Globant SA is a software technology developer based in Luxemburg.

It creates platforms which are powered by native digital technology, better known as digital journeys. The digital journey incorporates various software products, mobile apps and sensors that assist its clients in knowing its end user's behavioral pattern. The key aspects of the digital journey are stay relevant, discover and build. The stay relevant helps its clients in staying abreast of the developments in its industry and taking preemptive measures. The discover conceives digital journeys for the users based on consumer behaviors and technologies and the build creates each digital journey leveraging the work of its studios. The company's revenue is primarily generated by its technology services in the United States.



Globant



Atix Labs 04-Oct-21 The company was acquired by Globant (NYS: GLOB) for \$5.79 million on October 4, 2021.





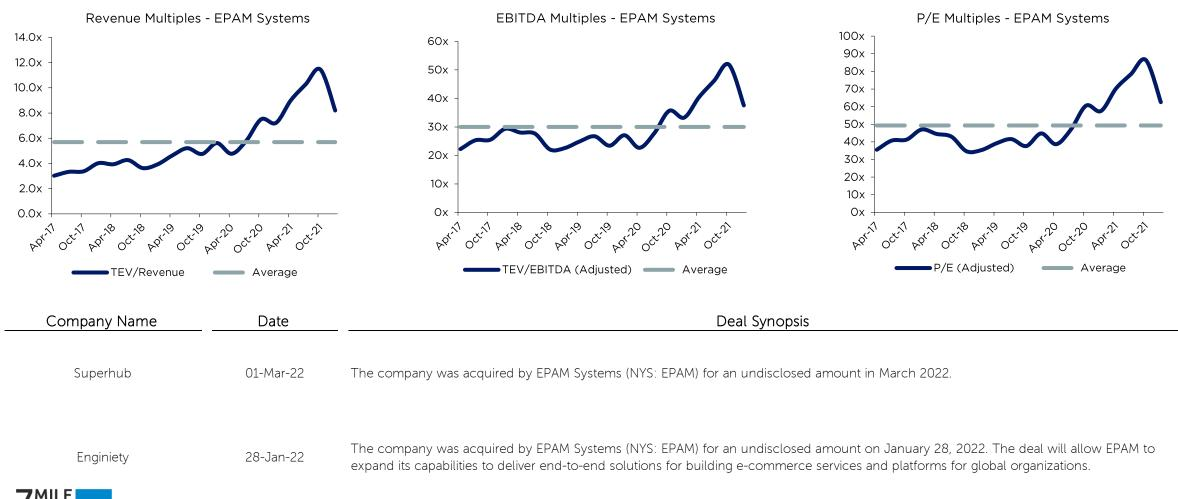
### **EPAM Systems**

### EPAM Systems Inc provides software product development and digital platform engineering services to clients located around the world.

The company services include Software Product Development, Custom Application Development, Application Testing, Enterprise Application Platforms, Application Maintenance, and Support and Infrastructure Management. The company focuses on innovative and scalable software solutions. The company uses industry standard and custom developed technology, tools, and platforms to deliver results to handle business challenges. The company primarily offers its solutions in the following industries: financial services, travel and consumer, software and hi-tech, life sciences and healthcare. The majority of revenue is generated from North American clients.



### **EPAM** Systems





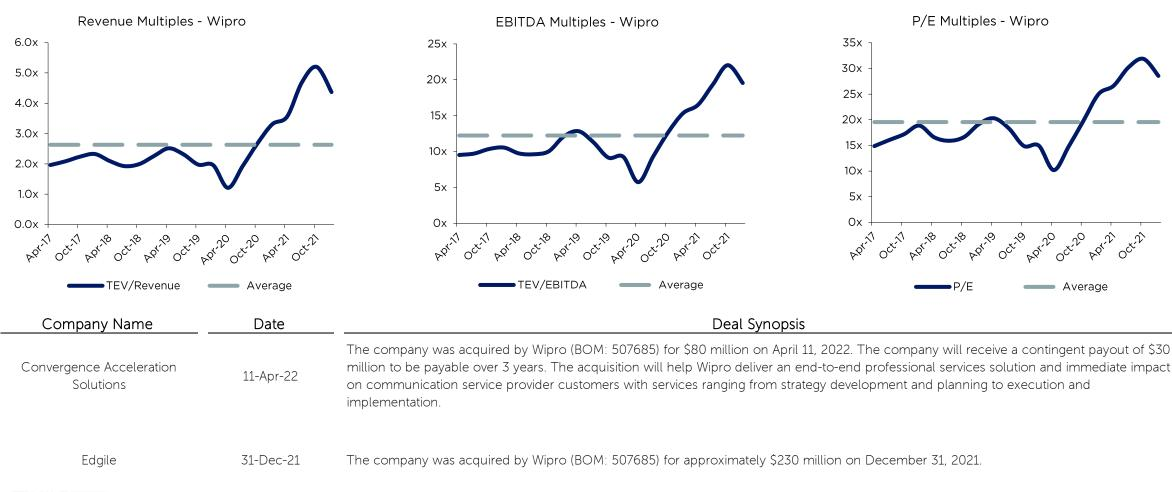
### Wipro

# Wipro is a leading global IT services provider, with 175,000 employees.

Based in Bengaluru, the Indian IT services firm leverages its offshore outsourcing model to derive over half of its revenue (57%) from North America. The company offers traditional IT services offerings: consulting, managed services, and cloud infrastructure services as well as business process outsourcing as a service.



Wipro







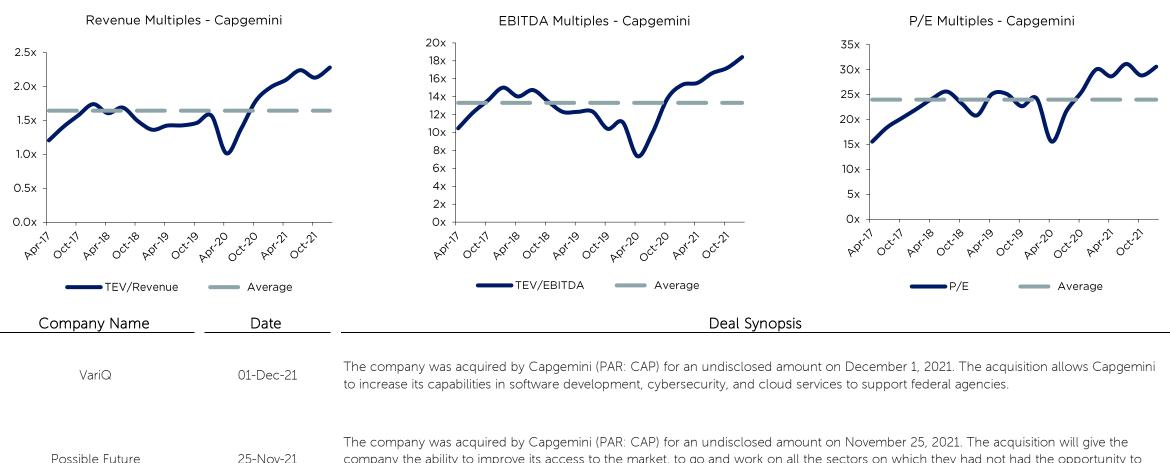
### Capgemini

# Capgemini is a French IT services company with a global presence.

The firm has over 450 offices globally, with more than half of its employees based in India. Capgemini provides services related to IT consulting, infrastructure management, and business process outsourcing.









company the ability to improve its access to the market, to go and work on all the sectors on which they had not had the opportunity to focus and which, need to be rethought.

### Infosys

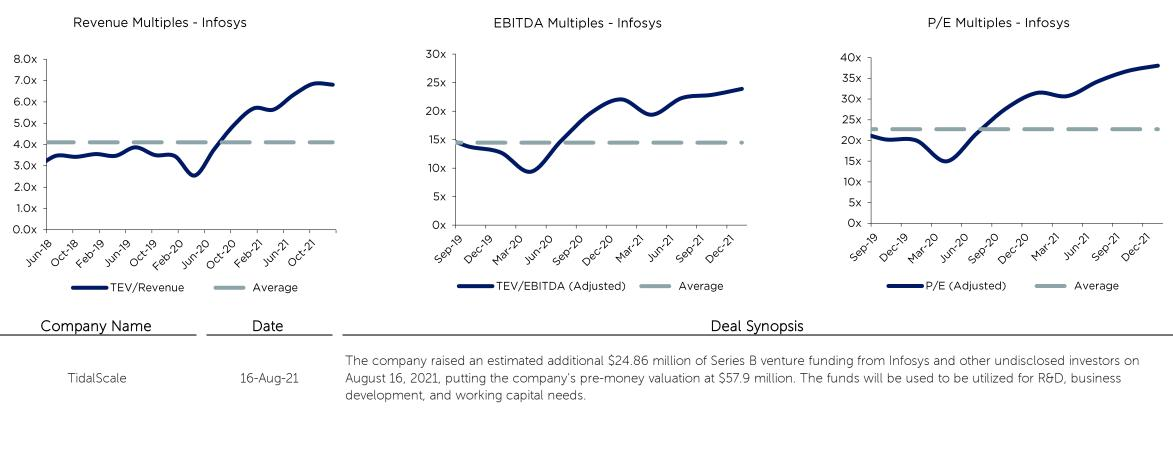
# Infosys is a leading global IT services provider, with nearly 250,000 employees.

Based in Bangalore, the Indian IT services firm leverages its offshore outsourcing model to derive 60% of its revenue from North America. The company offers traditional IT services offerings: consulting, managed services and cloud infrastructure services, and business process outsourcing as a service (BPaaS).



Infosys

Infosys



Daimler (IT Assets in Germany) 12-Apr

12-Apr-21

The IT Assets in Germany of Daimler were acquired by Infosys (NSE: INFY) for an undisclosed amount on April 12, 2021.



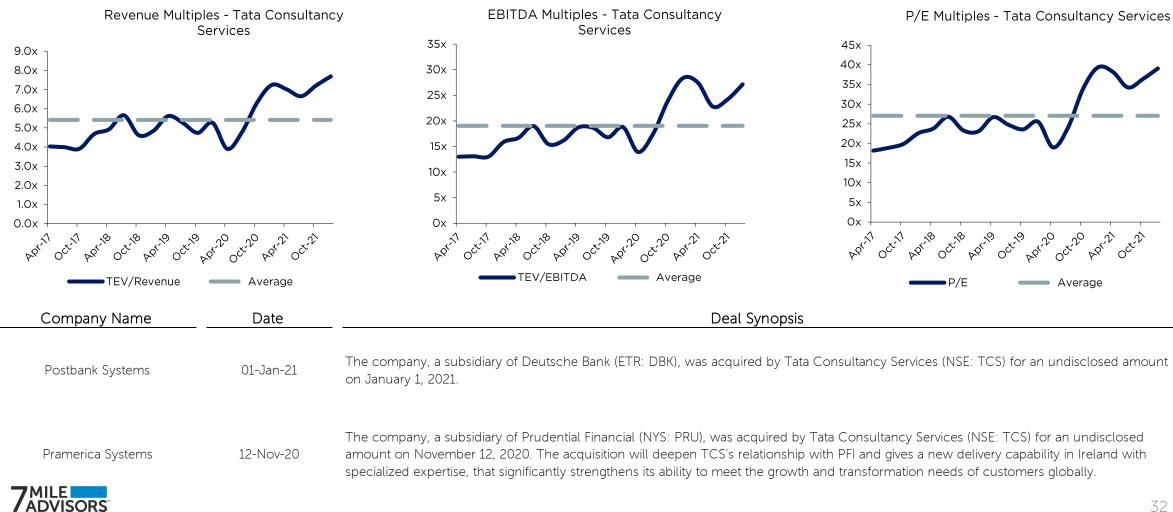
Tata Consultancy Services

# Tata Consultancy Services is a leading global IT services provider, with nearly 450,000 employees.

Based in Mumbai, the India IT services firm leverages its offshore outsourcing model to derive half of its revenue from North America. The company offers traditional IT services offerings: consulting, managed services, and cloud infrastructure services as well as business process outsourcing as a service, or BPaaS.



### Tata Consultancy Services



# Contact Info

7MA provides Investment Banking & Advisory Services to the Business Services and Technology Industries globally. We advise on M&A and private capital transactions and provide market assessments and benchmarking.

As a close-knit team with a long history together and a laser focus on our target markets, we help our clients sell their companies, raise capital, grow through acquisitions, and evaluate new markets. Securities offered through 7M Securities LLC.



John Cooper, Partner	704.973.3996	john@7mileadvisors.com
Leroy Davis, Partner	704.899.5962	leroy@7mileadvisors.com
Tripp Davis, Partner	704.899.5762	tripp@7mileadvisors.com
Tom Delbrook, Partner	404.647.0989	tom@7mileadvisors.com
Andy Johnston, Partner	704.899.5961	andy@7mileadvisors.com
Mark Landry, Partner	561.972.0609	mark@7mileadvisors.com
Simon Baitler, Executive Managing Director	310.829.1635	simon.baitler@7mileadvisors.com
Tim Frye, Managing Director	704.973.3994	tim@7mileadvisors.com
Kristina Sergueeva, Managing Director	704.899.5149	kristina@7mileadvisors.com
Horacio Yenaropulos, Managing Director	(+) 54.261.4617300	horacio@7mileadvisors.com
Chris Calton, Senior Advisor	629.236.6119	Chris.calton@7mileadvisors.com
Steve Buffington, Vice President	704.960.1828	steve@7mileadvisors.com
Ben Garber, Vice President	412.626.7898	ben.garber@7mileadvisors.com
Garth Martin, Vice President	704.973.3997	garth.martin@7mileadvisors.com
Nicholas Prendergast, Vice President	704.973.3995	nicholas@7mileadvisors.com
Sydney Scadden, Vice President	704.973.3998	sydney@7mileadvisors.com
Ilia Ulianchuk, Vice President	704.414.8743	ilia@7mileadvisors.com
Ariail Barker, Director, Sales & Marketing	704.981.2908	ariail@7mileadvisors.com
Ben Bruggeworth, VP, Business Development	704.365.8859	ben.bruggeworth@7mileadvisors.com
Steve Sypek, VP, Business Development	704.414.8736	steve.sypek@7mileadvisors.com
Alexis Papa, Senior Analyst, Business Development	704.414.8732	lexi.papa@7mileadvisors.com
Nic Anderko, Analyst, Business Development	704.398.3991	nic.anderko@7mileadvisors.com
Kevin Postigo, Associate	704.912.4903	kevin.postigo@7mileadvisors.com
Conor Smith, Associate	704.855.2134	conor.smith@7mileadvisors.com
Nic Anderle, Senior Analyst	704.826.7492	nic.anderle@7mileadvisors.com
Tomas Adduci, Analyst	(+) 54.911.64809643	tomas@7mileadvisors.com
Adam Alderfer, Analyst	704.644.1917	adam@7mileadvisors.com
Lucas Cerbelli, Analyst	704.336.0118	lucas@7mileadvisors.com
Tanner Lange, Analyst	704.672.0611	tanner.lange@7mileadvisors/com
Trent McCauley, Analyst	704.644.1916	trent.mccauley@7mileadvisors.com
Tyler Ratterree, Analyst	704.706.9168	tyler@7mileadvisors.com
Alejo Vidal, Analyst	(+) 54.911.41589065	alejo@7mileadvisors.com