7 Mile Advisors



Sectorwatch: Software Engineering

March 2022



Software Engineering

- 4 Sector Dashboard
- 5 Public Basket Overview
- 6 Public Basket Performance
- 8 Operational Metrics
- **11** Valuation Comparison
- 14 Recent Deals
- 15 Appendix



7 Mile Advisors appreciates the opportunity to present this confidential information to the Company. This document is meant to be delivered only in conjunction with a verbal presentation, and is not authorized for distribution. Please see the Confidentiality Notice & Disclaimer at the end of the document. All data cited in this document was believed to be accurate at the time of authorship and came from publicly available sources. Neither 7 Mile Advisors nor 7M Securities make warranties or representations as to the accuracy or completeness of third-party data contained herein. This document should be treated as confidential and for the use of the intended recipient only. Please notify 7 Mile Advisors if it was distributed in error.

Overview

7MA provides Investment Banking & Advisory Services to the Business Services and Technology Industries globally.

We advise on M&A and private capital transactions and provide market assessments and benchmarking. As a close-knit team with a long history together and a laser focus on our target markets, we help our clients sell their companies, raise capital, grow through acquisitions, and evaluate new markets.

We publish our sectorwatch, a review of M&A and operational trends in the industries we focus.

DASHBOARD

- Summary metrics on the sector
- Commentary on market momentum by comparing the most recent 12-month performance against the last 3-year averages.

PUBLIC BASKET PERFORMANCE

• Summary valuation and operating metrics for a basket of comparable public companies.

VALUATION COMPARISON

• Graphical, detailed comparison of valuation multiples for the public basket.

RECENT DEALS

• The most recently announced deals in the sector





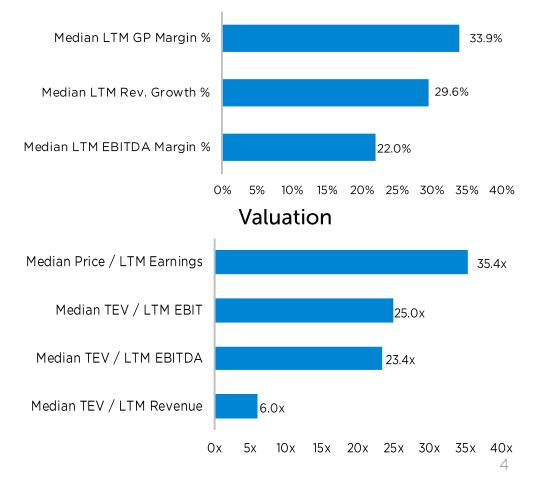
REVENUE GROWTH MOMENTUM



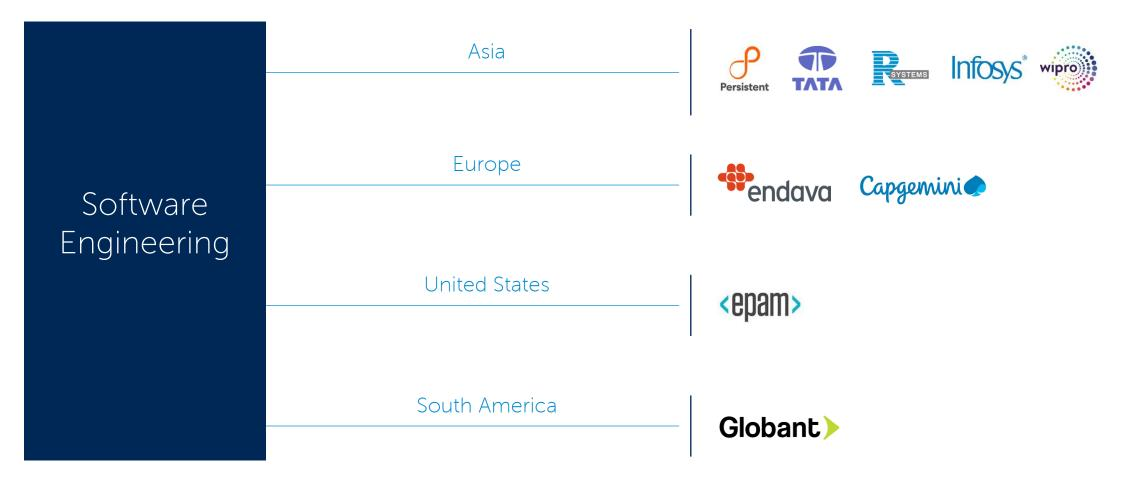
1 - year revenue growth compared to revenue growth average for last 3 years - Current revenue growth rate exceeds the average of the last 3 years by this amount, indicating that market momentum is increasing



Operating Metrics



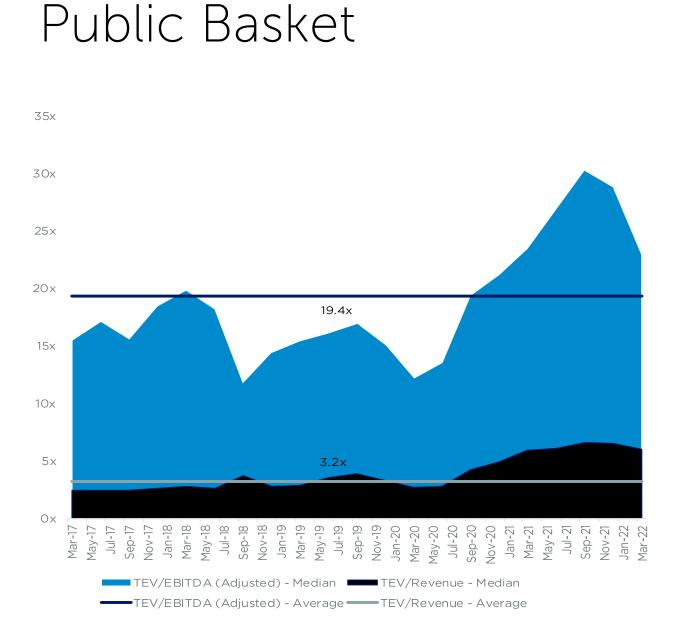
Public Basket Overview



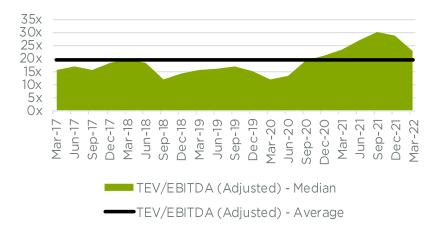


Company	TEV \$m	LTM EBITDA \$m	LTM Rev \$m	Rev Growth YoY	GP %	EBITDA %	TEV / Rev X	TEV / EBITDA X	# FTEs	Rev / FTE \$k
R Systems International	339	#N/A	156	31.2%	32.5%	#N/A	2.2x	#N/A	2,247	70
Persistent Systems	4,210	133	701	29.6%	38.1%	19.0%	6.0x	31.6x	10,632	66
Endava	5,892	182	758	43.9%	34.2%	24.0%	7.8x	32.3x	10,391	73
Globant	9,168	215	1,297	59.3%	38.2%	16.6%	7.1x	42.6x	23,526	55
EPAM Systems	10,185	814	3,758	41.3%	33.9%	21.7%	2.7x	12.5x	58,000	65
Wipro	39,373	2,250	10,073	21.3%	30.5%	22.3%	3.9x	17.5x	220,000	46
Capgemini	39,559	2,875	20,239	15.5%	26.3%	14.2%	2.0x	13.8x	289,501	70
Infosys	98,069	4,256	15,644	19.0%	33.5%	27.2%	6.3x	23.0x	279,617	56
Tata Consultancy Services	167,980	7,086	25,003	15.2%	47.1%	28.3%	6.7x	23.7x	509,058	49
Average	41,642	2,227	8,625	30.7%	34.9%	21.7%	5.0x	24.6x	155,886	61
Median	10,185	1,532	3,758	29.6%	33.9%	22.0%	6.0x	23.4x	58,000	65
share price as of 15Mar22	-			· · · ·			-	-		-

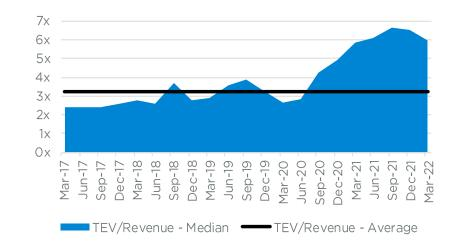




Public EBITDA Multiples over Time

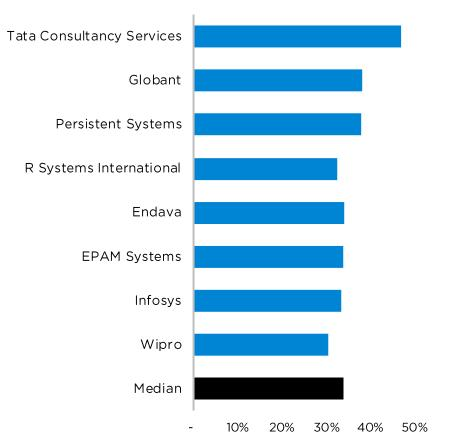


Public Revenue Multiples over Time



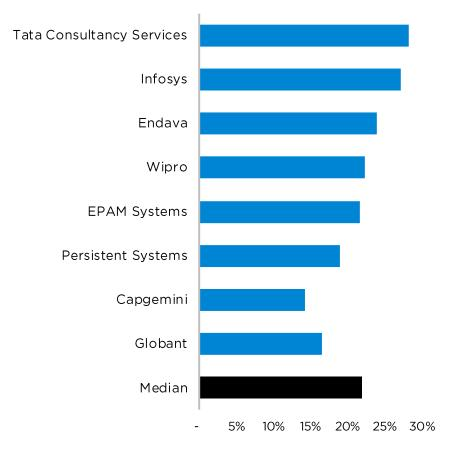
7

Operational Metrics



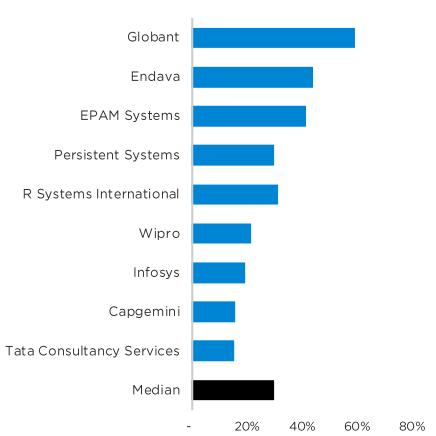
LTM Gross Profit Margin %

LTM EBITDA %



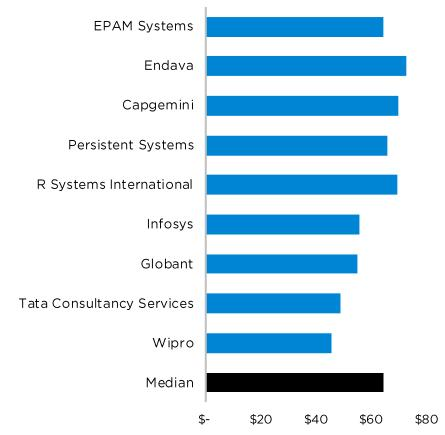


Operational Metrics



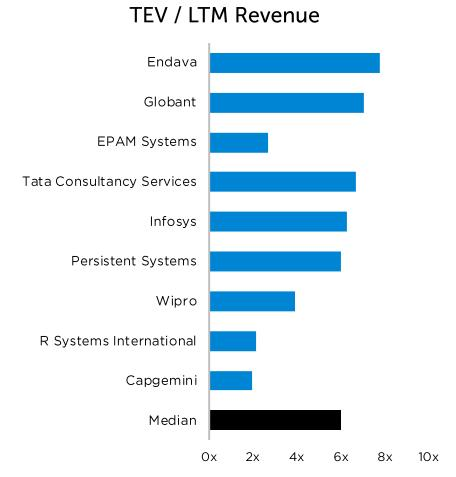
LTM Revenue Growth %

LTM Revenue per Full Time Employee x 000's

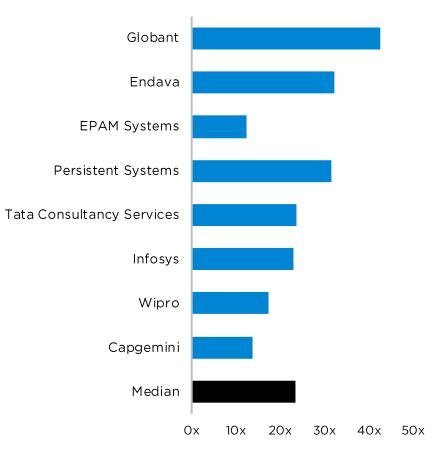




Valuation

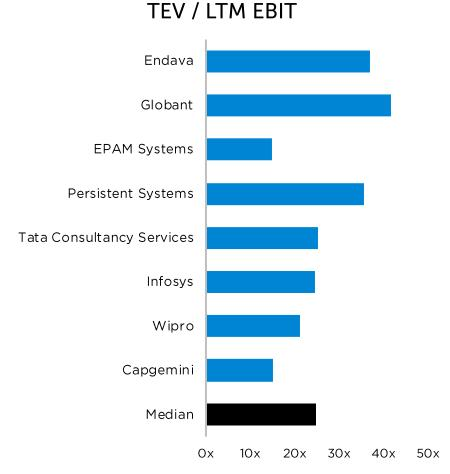


TEV / LTM EBITDA

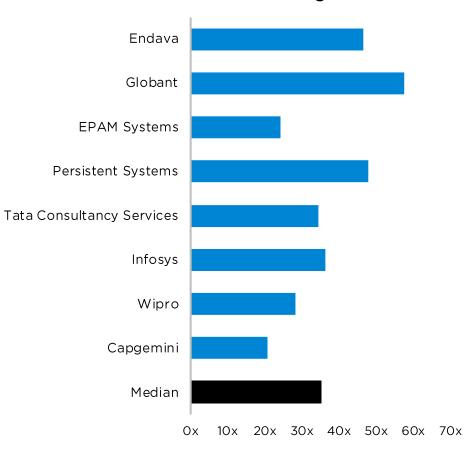




Valuation



Price / LTM Earnings



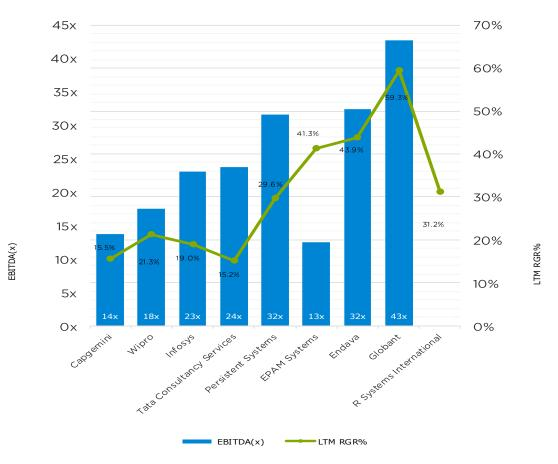


Valuation

45x 50% 47.1% 45% 40x 40% 35x 33.9% 35% 30x 33.5% 32.5% 30% 26.3% 25x 30.5% 25% 20x 20% 15 x 15% EBITDA(x) LTM GP% 10 x 10% 5x 5% Оx Tata Consultanci services 25958m5/rtematoral 0% eristent sistems ERAM Systems Capoemini Nipro Endava 7 MILE EBITDA(x)LTM GP%

Historical Valuation Multiples versus Gross Profit

Historical Valuation Multiples versus Revenue Growth Rate



12

Recent Transactions

Date	Target	Buyer	Total Transaction Amount	Target Revenue (TTM at time of deal)	TEV / Revenue	TEV / EBITDA
09-Mar-22	6kites	Periscope Equity	-	-	-	-
07-Mar-22	Ixaya Business SA	HUMBL	0.15	-	-	-
05-Mar-22	Abacus e-Media	Naviga	-	-	-	-
03-Mar-22	Evident Interactive	BC Partners	-	-	-	-
03-Mar-22	Evolving Systems (Romanian	Msg Systems Romania	-	-	-	-
03-Mar-22	Levarti	FleetCor Technologies	-	-	-	-
02-Mar-22	FirstSteps Software	Famly	-	-	-	-
01-Mar-22	FairVault	Cove Hill Partners	-	-	-	-
01-Mar-22	AutoMail	HC3	-	-	-	-
01-Mar-22	Care-wing	M3	-	-	-	-
01-Mar-22	Superhub	EPAM Systems	-	-	-	-
28-Feb-22	National Teleconsultants	Deloitte Consulting	-	-	-	-
28-Feb-22	Trans-IT	ITBinder	-	-	-	-
24-Feb-22	Virtual Mind	Enterprise Investors	-	-	-	-
24-Feb-22	Input-Ace	Axon Enterprise	26.00	-	-	-
24-Feb-22	Melon	Kin + Carta	-	-	-	-
23-Feb-22	Window Book	BlueCrest	-	-	-	-
23-Feb-22	Altersis	MoOngy Group	-	-	-	-
23-Feb-22	Omnivore	Olo	-	-	-	-
23-Feb-22	Sistemi Territoriali (Cassina)	Almawave	4.30	-	-	-
22-Feb-22	EFC Systems	APES Partners	-	-	-	-
22-Feb-22	eperi	Equistone Partners Europe	-	-	-	-
22-Feb-22	VASPAC (2014)	ATS Automation Tooling	-	-	-	-
21-Feb-22	Regola	Frequentis	-	-	-	-
17-Feb-22	KWizCom	Capficiency Private Equity Group	-	-	-	-



Software Engineering - March 2022

Appendix

Public Basket Contact Information





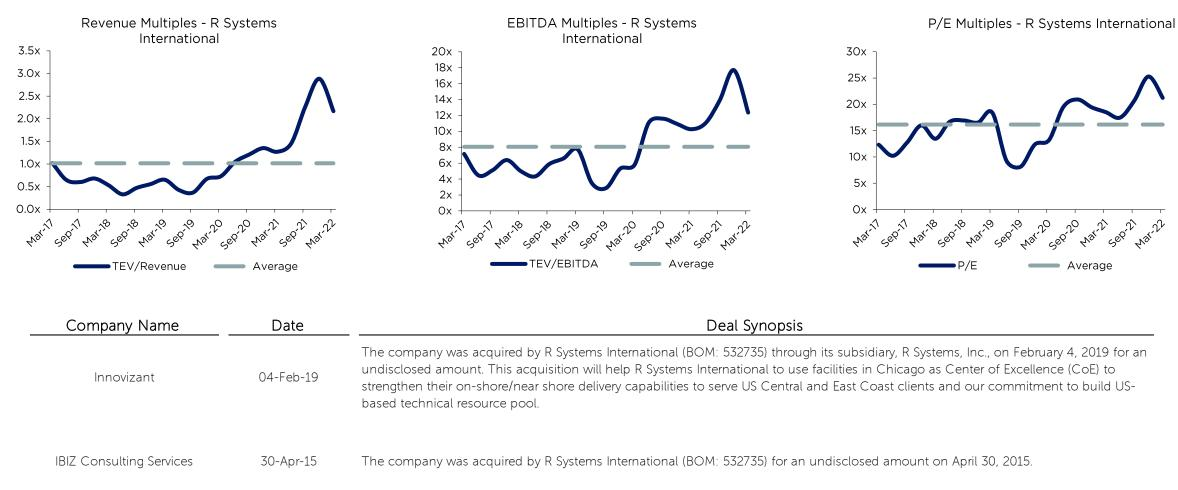
R Systems International

R Systems International Ltd provides IT services and solutions.

It is organized into two business segments Information technology services and products and Business process outsourcing services. The company serves IT services and solutions to telecom and digital media, healthcare, manufacturing, government services and banking and finance industries.



R Systems International





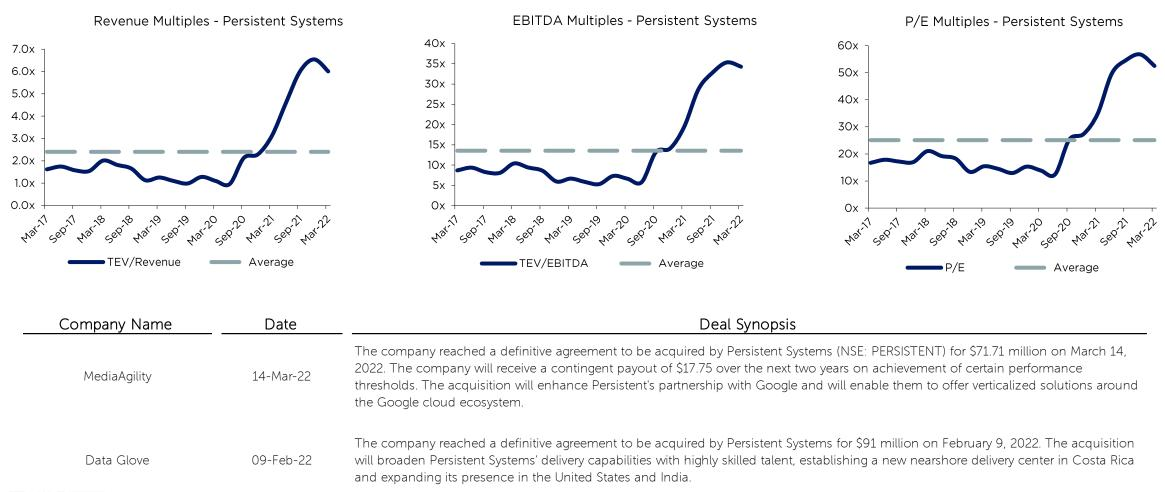
Persistent Systems

Persistent Systems Ltd is an India-based provider of software solution organized in three segments based on end market: Technology Services; Alliance; and Accelerite.

Its solutions include cloud life cycle management, Internet of Things, unified endpoint management, endpoint detection and response, and Big Data analytics. The firm also offers product engineering services, platform-based cloud solutions, and Internet Protocol-based products. Most of the firm's revenue gets derived from the Technology Services segment.



Persistent Systems







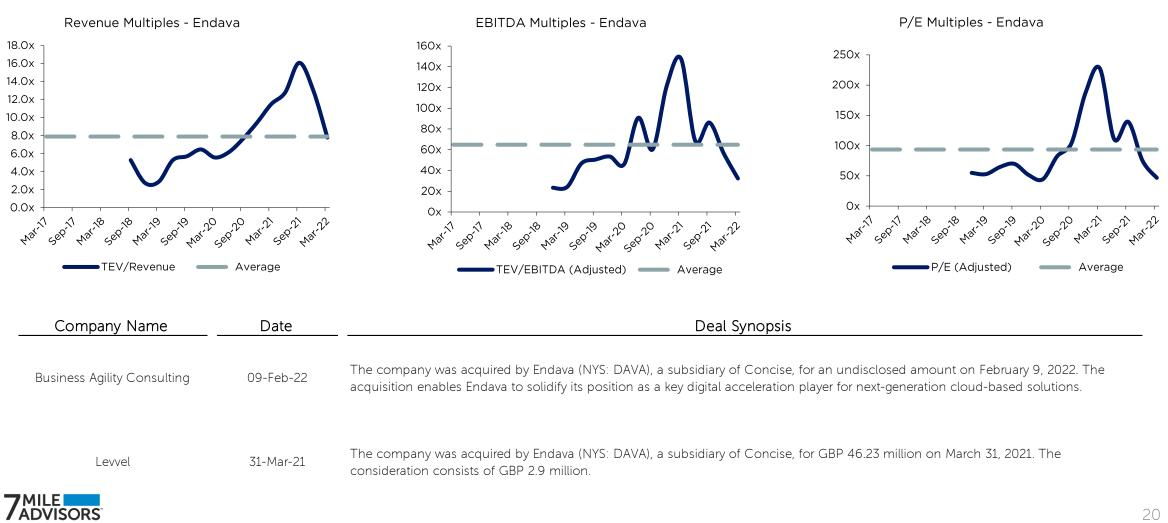
Endava

Endava PLC provides technology solutions.

It offers various services such as Agile Transformation, through which the company identify, define, and implement the mix of process, technology, and culture. It also provides Digital Evolution and Automation, Test Automation and Engineering, Cloud, Architecture, Software Engineering, and others. The company offers its services to various industries such as Finance, Retail and Consumer Goods, Telecommunication, Media, and Technology, Insurance and Healthcare, and others.



Endava



20



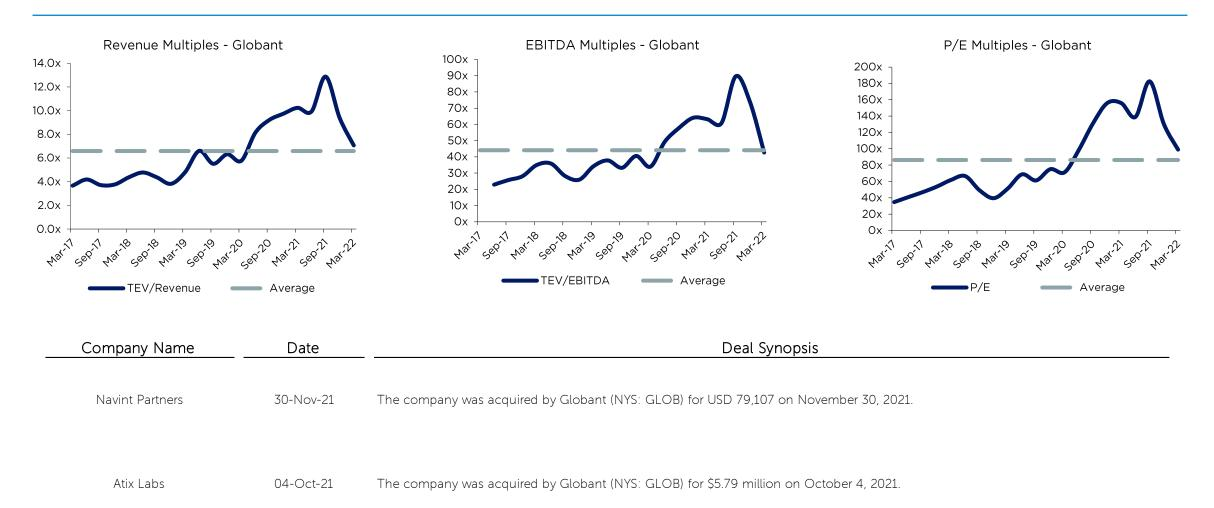
Globant SA is a software technology developer based in Luxemburg.

It creates platforms which are powered by native digital technology, better known as digital journeys. The digital journey incorporates various software products, mobile apps and sensors that assist its clients in knowing its end user's behavioral pattern. The key aspects of the digital journey are stay relevant, discover and build. The stay relevant helps its clients in staying abreast of the developments in its industry and taking preemptive measures. The discover conceives digital journeys for the users based on consumer behaviors and technologies and the build creates each digital journey leveraging the work of its studios. The company's revenue is primarily generated by its technology services in the United States.



Globant

Globant







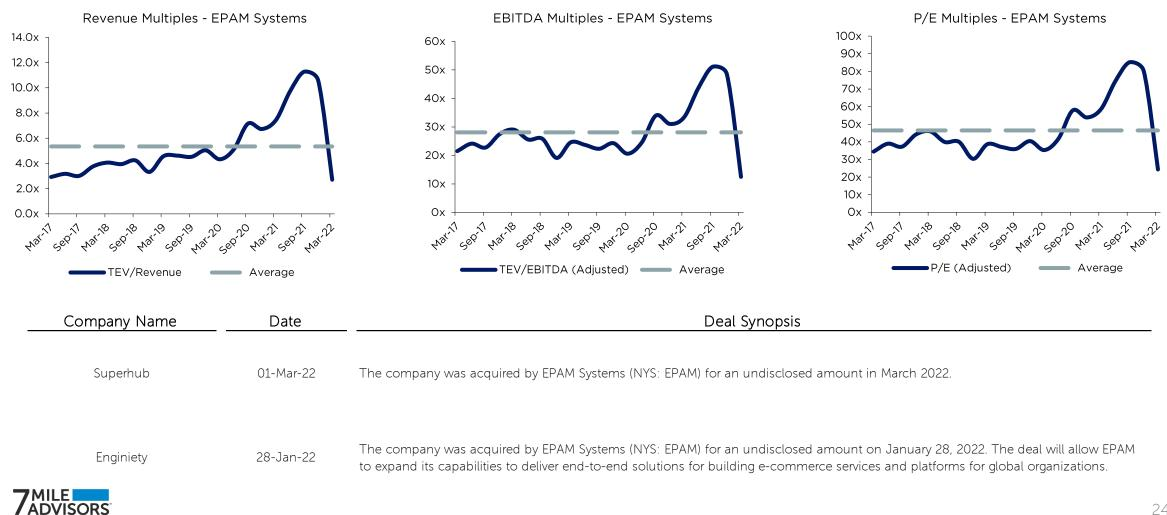
EPAM Systems

EPAM Systems Inc provides software product development and digital platform engineering services to clients located around the world.

The company services include Software Product Development, Custom Application Development, Application Testing, Enterprise Application Platforms, Application Maintenance, and Support and Infrastructure Management. The company focuses on innovative and scalable software solutions. The company uses industry standard and custom developed technology, tools, and platforms to deliver results to handle business challenges. The company primarily offers its solutions in the following industries: financial services, travel and consumer, software and hi-tech, life sciences and healthcare. The majority of revenue is generated from North American clients.



EPAM Systems





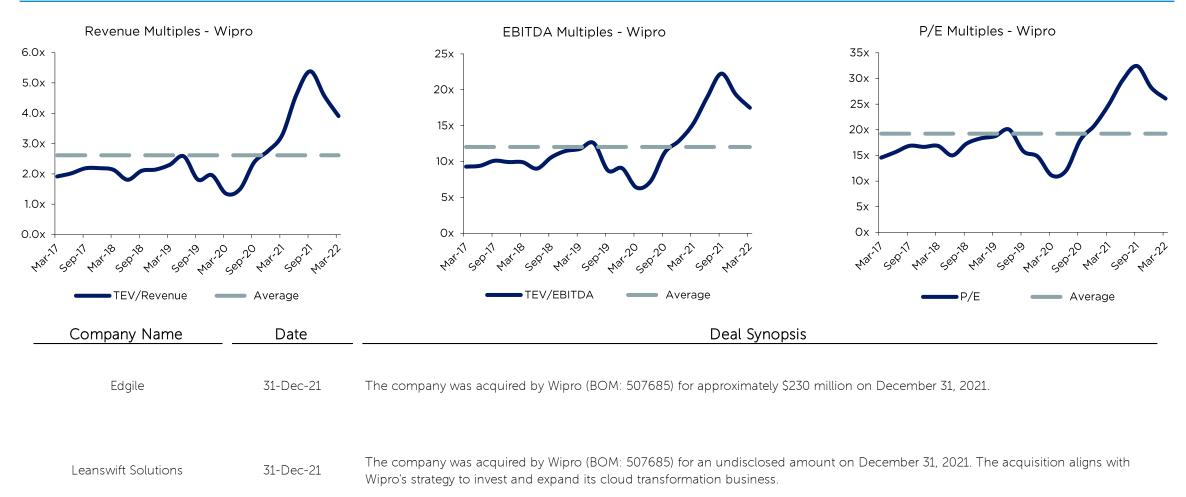
Wipro

Wipro is a leading global IT services provider, with 175,000 employees.

Based in Bengaluru, the Indian IT services firm leverages its offshore outsourcing model to derive over half of its revenue (57%) from North America. The company offers traditional IT services offerings: consulting, managed services, and cloud infrastructure services as well as business process outsourcing as a service.



Wipro







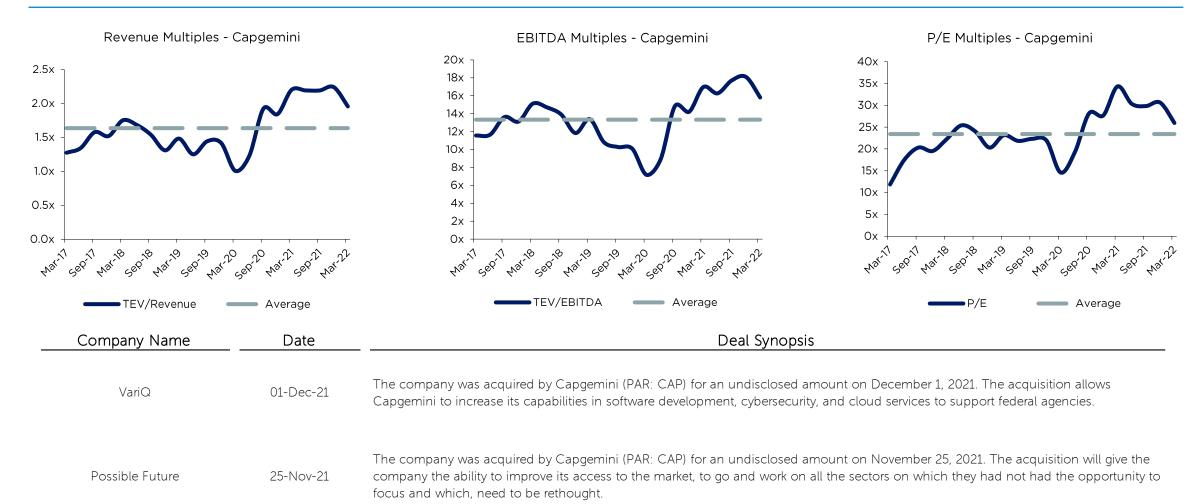
Capgemini

Capgemini is a French IT services company with a global presence.

The firm has over 450 offices globally, with more than half of its employees based in India. Capgemini provides services related to IT consulting, infrastructure management, and business process outsourcing.











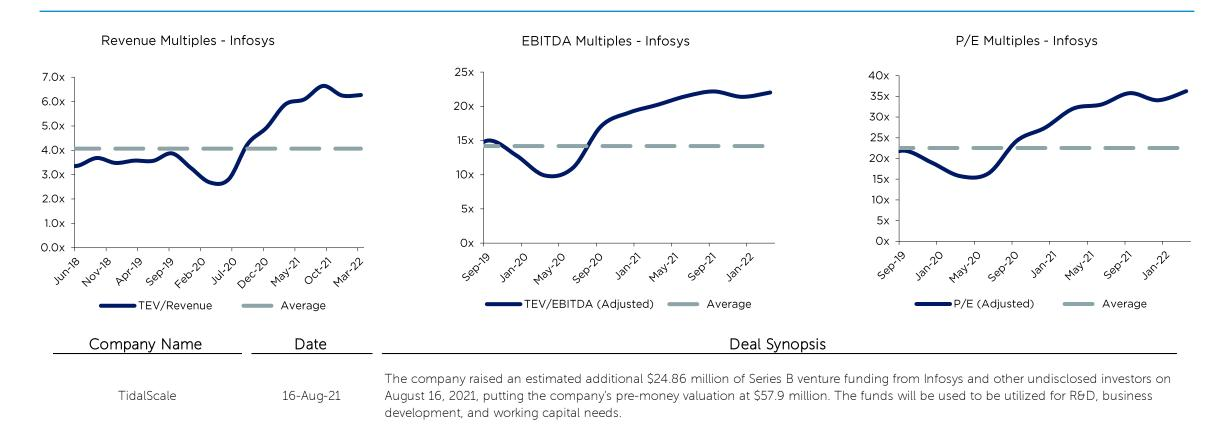
Infosys

Infosys is a leading global IT services provider, with nearly 250,000 employees.

Based in Bangalore, the Indian IT services firm leverages its offshore outsourcing model to derive 60% of its revenue from North America. The company offers traditional IT services offerings: consulting, managed services and cloud infrastructure services, and business process outsourcing as a service (BPaaS).



Infosys



12-Apr-21

The IT Assets in Germany of Daimler were acquired by Infosys (NSE: INFY) for an undisclosed amount on April 12, 2021.





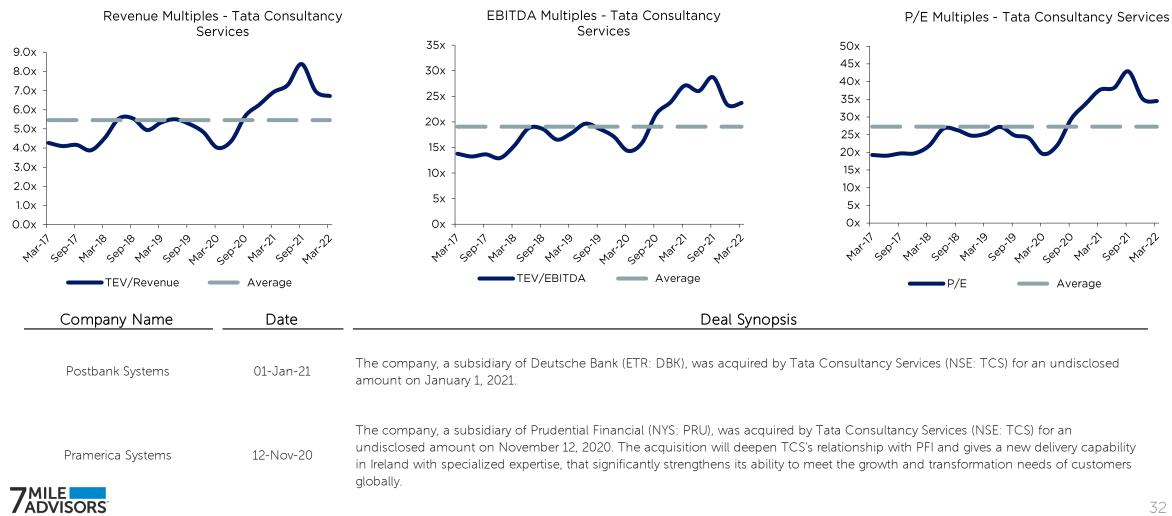
Tata Consultancy Services

Tata Consultancy Services is a leading global IT services provider, with nearly 450,000 employees.

Based in Mumbai, the India IT services firm leverages its offshore outsourcing model to derive half of its revenue from North America. The company offers traditional IT services offerings: consulting, managed services, and cloud infrastructure services as well as business process outsourcing as a service, or BPaaS.



Tata Consultancy Services



Contact Info

7MA provides Investment Banking & Advisory Services to the Business Services and Technology Industries globally. We advise on M&A and private capital transactions and provide market assessments and benchmarking.

As a close-knit team with a long history together and a laser focus on our target markets, we help our clients sell their companies, raise capital, grow through acquisitions, and evaluate new markets. Securities offered through 7M Securities LLC.



John Cooper, Partner	704.973.3996	john@7mileadvisors.com
Leroy Davis, Partner	704.899.5962	leroy@7mileadvisors.com
Tripp Davis, Partner	704.899.5762	tripp@7mileadvisors.com
Tom Delbrook, Partner	404.647.0989	tom@7mileadvisors.com
Andy Johnston, Partner	704.899.5961	andy@7mileadvisors.com
Mark Landry, Partner	561.972.0609	mark@7mileadvisors.com
Simon Baitler, Executive Managing Director	310.829.1635	simon.baitler@7mileadvisors.com
Tim Frye, Managing Director	704.973.3994	tim@7mileadvisors.com
Kristina Sergueeva, Managing Director	704.899.5149	kristina@7mileadvisors.com
Horacio Yenaropulos, Managing Director	(+) 54.261.4617300	horacio@7mileadvisors.com
Chris Calton, Senior Advisor	629.236.6119	Chris.calton@7mileadvisors.com
Steve Buffington, Vice President	704.960.1828	steve@7mileadvisors.com
Ben Garber, Vice President	412.626.7898	ben.garber@7mileadvisors.com
Garth Martin, Vice President	704.973.3997	garth.martin@7mileadvisors.com
Nicholas Prendergast, Vice President	704.973.3995	nicholas@7mileadvisors.com
Sydney Scadden, Vice President	704.973.3998	sydney@7mileadvisors.com
Ilia Ulianchuk, Vice President	704.414.8743	ilia@7mileadvisors.com
Ariail Barker, Director, Sales & Marketing	704.981.2908	ariail@7mileadvisors.com
Ben Bruggeworth, VP, Business Development	704.365.8859	ben.bruggeworth@7mileadvisors.com
Steve Sypek, VP, Business Development	704.414.8736	steve.sypek@7mileadvisors.com
Alexis Papa, Senior Analyst, Business Development	704.414.8732	lexi.papa@7mileadvisors.com
Nic Anderko, Analyst, Business Development	704.398.3991	nic.anderko@7mileadvisors.com
Kevin Postigo, Associate	704.912.4903	kevin.postigo@7mileadvisors.com
Conor Smith, Associate	704.855.2134	conor.smith@7mileadvisors.com
Nic Anderle, Senior Analyst	704.826.7492	nic.anderle@7mileadvisors.com
Tomas Adduci, Analyst	(+) 54.911.64809643	tomas@7mileadvisors.com
Adam Alderfer, Analyst	704.644.1917	adam@7mileadvisors.com
Lucas Cerbelli, Analyst	704.336.0118	lucas@7mileadvisors.com
Tanner Lange, Analyst	704.672.0611	tanner.lange@7mileadvisors/com
Trent McCauley, Analyst	704.644.1916	trent.mccauley@7mileadvisors.com
Tyler Ratterree, Analyst	704.706.9168	tyler@7mileadvisors.com
Alejo Vidal, Analyst	(+) 54.911.41589065	alejo@7mileadvisors.com