7 Mile Advisors



## Sectorwatch: Enterprise Software

August 2021



### Enterprise Software

- 4 Sector Dashboard
- 5 Public Basket Overview
- 6 Public Basket Performance
- 8 Operational Metrics
- 11 Valuation Comparison
- 14 Recent Deals
- 15 Appendix



7 Mile Advisors appreciates the opportunity to present this confidential information to the Company. This document is meant to be delivered only in conjunction with a verbal presentation, and is not authorized for distribution. Please see the Confidentiality Notice & Disclaimer at the end of the document. All data cited in this document was believed to be accurate at the time of authorship and came from publicly available sources. Neither 7 Mile Advisors nor 7M Securities make warranties or representations as to the accuracy or completeness of third-party data contained herein. This document should be treated as confidential and for the use of the intended recipient only. Please notify 7 Mile Advisors if it was distributed in error.

### Overview

#### 7MA provides Investment Banking & Advisory Services to the Business Services and Technology Industries globally.

We advise on M&A and private capital transactions and provide market assessments and benchmarking. As a close-knit team with a long history together and a laser focus on our target markets, we help our clients sell their companies, raise capital, grow through acquisitions, and evaluate new markets.

We publish our sectorwatch, a review of M&A and operational trends in the industries we focus.

#### DASHBOARD

- Summary metrics on the sector
- Commentary on market momentum by comparing the most recent 12-month performance against the last 3-year averages.

#### PUBLIC BASKET PERFORMANCE

• Summary valuation and operating metrics for a basket of comparable public companies.

#### **VALUATION COMPARISON**

• Graphical, detailed comparison of valuation multiples for the public basket.

#### **RECENT DEALS**

• The most recently announced deals in the sector

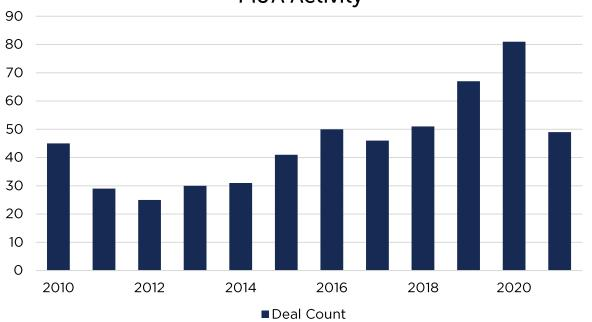


### Dashboard

#### **REVENUE GROWTH MOMENTUM**

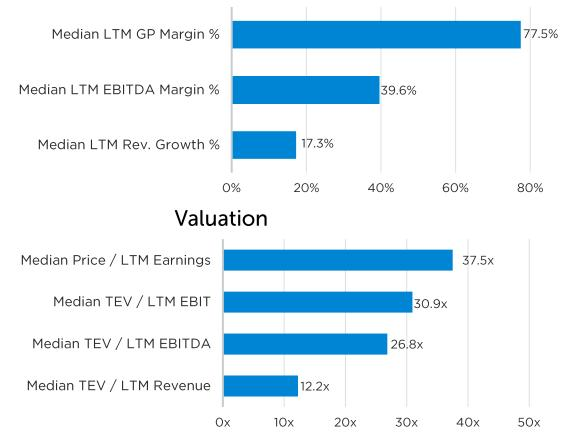
12.2%

1 - year revenue growth compared to revenue growth average for last 3 years - Current revenue growth rate exceeds the average of the last 3 years by this amount, indicating that market momentum is increasing



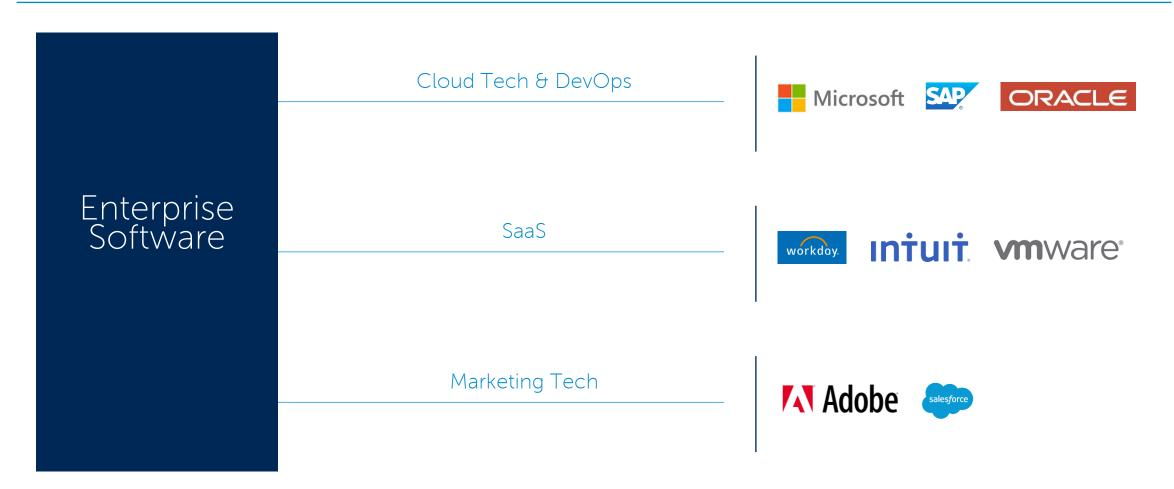
#### M&A Activity

#### **Operating Metrics**





### Public Basket Overview

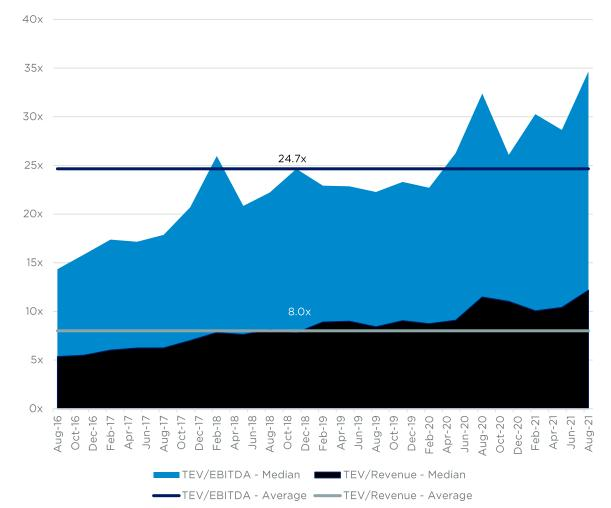




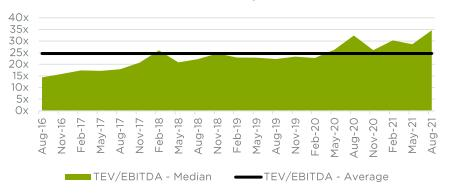
Company	TEV \$m	LTM EBITDA \$m	LTM Rev \$m	Rev Growth YoY	GP %	EBITDA %	TEV / Rev X	TEV / EBITDA X	# FTEs	Rev / FTE \$k
Workday	66,584	1,497	4,673	17.0%	72.5%	32.0%	14.2x	44.5x	12,500	374
VMware	62,321	4,682	12,027	8.4%	82.6%	38.9%	5.2x	13.3x	34,000	354
Intuit	153,239	3,582	8,888	29.6%	82.7%	40.3%	17.2x	42.8x	12,196	729
SAP	187,450	11,539	32,295	-3.6%	71.9%	35.7%	5.8x	16.2x	103,876	311
Oracle	287,256	20,715	40,479	3.6%	80.6%	51.2%	7.1x	13.9x	132,000	307
Salesforce.com	265,568	6,250	23,539	21.5%	74.3%	26.6%	11.3x	42.5x	56,606	416
Adobe Systems	315,112	6,744	14,389	19.5%	87.9%	46.9%	21.9x	46.7x	22,516	639
Microsoft	2,206,036	82,217	168,088	17.5%	68.9%	48.9%	13.1x	26.8x	181,000	929
Average	442,946	17,153	38,047	14.2%	77.7%	40.1%	12.0x	30.8x	69,337	507
Median	226,509	6,497	18,964	17.3%	77.5%	39.6%	12.2x	34.7x	45,303	395

share price as of 31Aug21

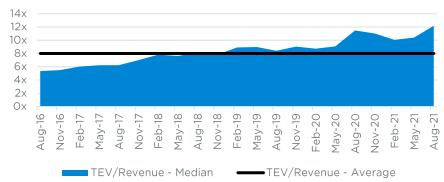




#### Public EBITDA Multiples over Time



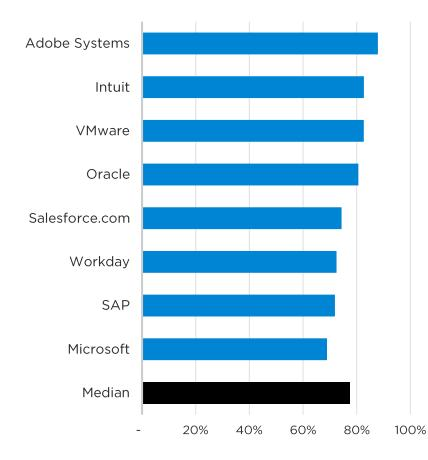
#### Public Revenue Multiples over Time



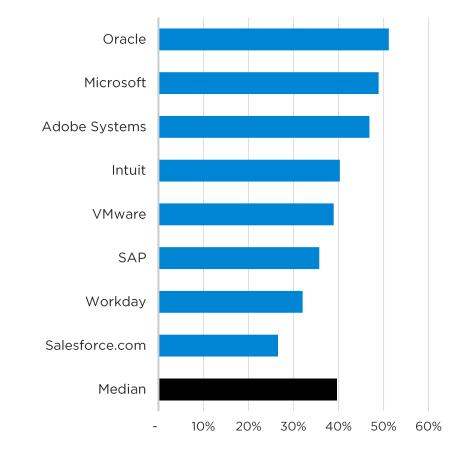


### **Operational Metrics**

#### LTM Gross Profit Margin %



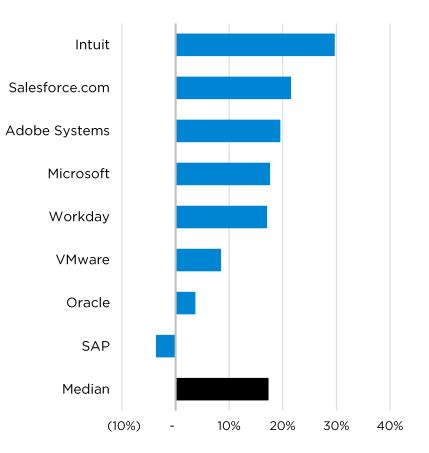
#### LTM EBITDA %



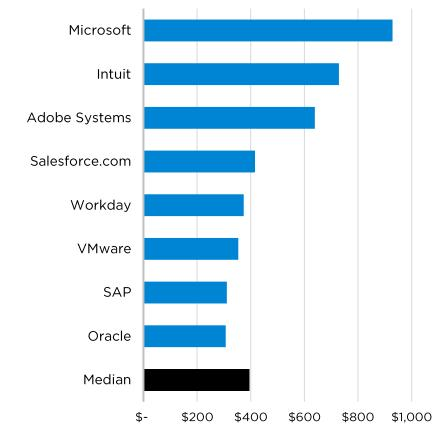


### **Operational Metrics**

#### LTM Revenue Growth %



#### LTM Revenue per Full Time Employee x 000's



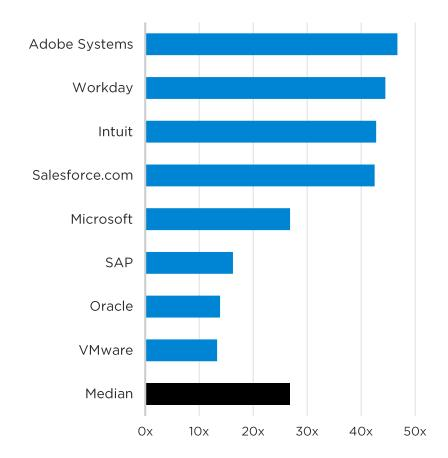


### Valuation

Adobe Systems Intuit Workday Microsoft Salesforce.com Oracle SAP VMware Median 5x 25x Оx 10x 15x 20x

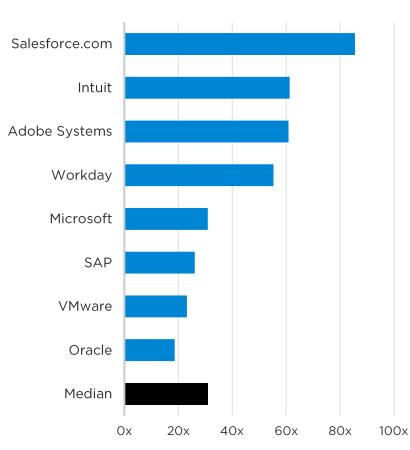
**TEV / LTM Revenue** 

TEV / LTM EBITDA



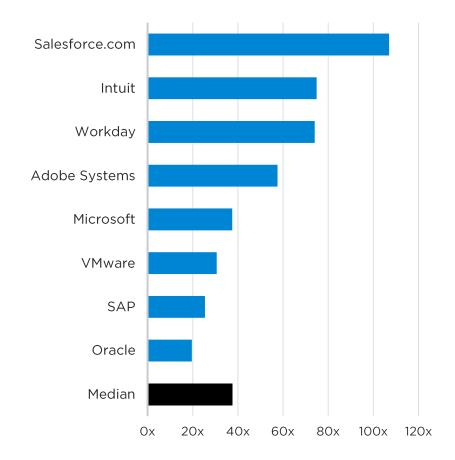


### Valuation



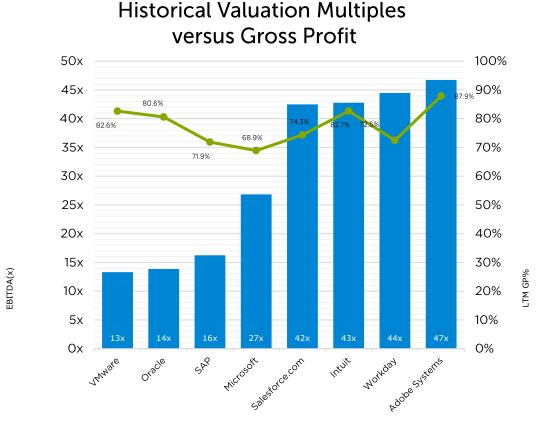
TEV / LTM EBIT

Price / LTM Earnings





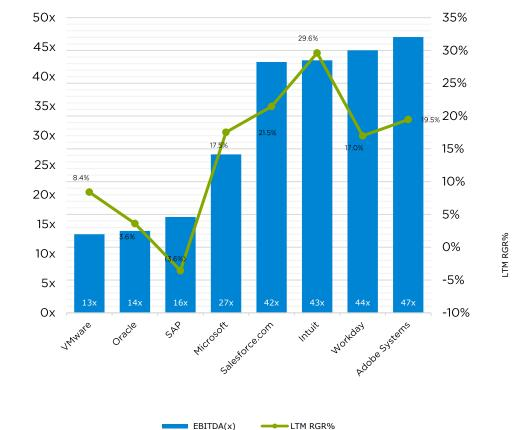
### Valuation



LTM GP%

EBITDA(x)

#### Historical Valuation Multiples versus Revenue Growth Rate



EBITDA(x)



### Recent Transactions

Date	Target	Buyer	Total Transaction Amount	Target Revenue	TEV / Revenue	TEV / EBITDA
16-Aug-21	Absence.io	Investcorp Strategic Capital Group	-	-	-	-
03-Aug-21	Alio	APES Ventures	-	-	-	-
03-Aug-21	Greenback	Dext	-	-	-	-
30-Jul-21	Ingentis	EMZ Partners	-	-	-	-
20-Jul-21	ScalePad	Integrity Growth Partners	-	-	-	-
09-Jul-21	OpsBase	Ideagen	-	-	-	-
29-Jun-21	Causeway Technologies	Five Arrows Principal Investments	-	-	-	-
22-Jun-21	Samya.AI	Apax Partners	-	-	-	-
17-Jun-21	Holded	Visma Group	-	-	-	-
10-Jun-21	Zenoti	TPG	-	-	-	-
31-May-21	Dataset Solutions	Advanced Manufacturing Control Systems	-	-	-	-
28-May-21	ForceClouds	Tencent Industry Win-Win Fund	-	-	-	-
17-May-21	Whiterock AI	Azur	-	-	-	-
12-May-21	Nexant	BV Investment Partners	-	-	-	-
11-May-21	Padam Mobility	Siemens	-	-	-	-
11-May-21	Viscopic	TeamViewer	-	-	-	-
04-May-21	Fenergo	Astorg (Paris)	600.0	-	172.6	-
19-Apr-21	rfXcel	Antares Vision	-	-	7.1	-
19-Apr-21	Trabian Technology	MVB Financial	-	-	-	-
15-Apr-21	Pointwise	Cadence Design Systems	-	-	-	-
06-Apr-21	Amalto	Sidetrade	-	-	-	-
05-Apr-21	Finantech	Asseco PST	-	-	-	-
05-Apr-21	Nuvi	Reputation.com	-	-	-	-
-						



Enterprise Software - August 2021

### Appendix

*Public Basket Contact Information* 





#### Workday

## Workday is a software company that offers human capital management, or HCM, financial management, and business planning solutions.

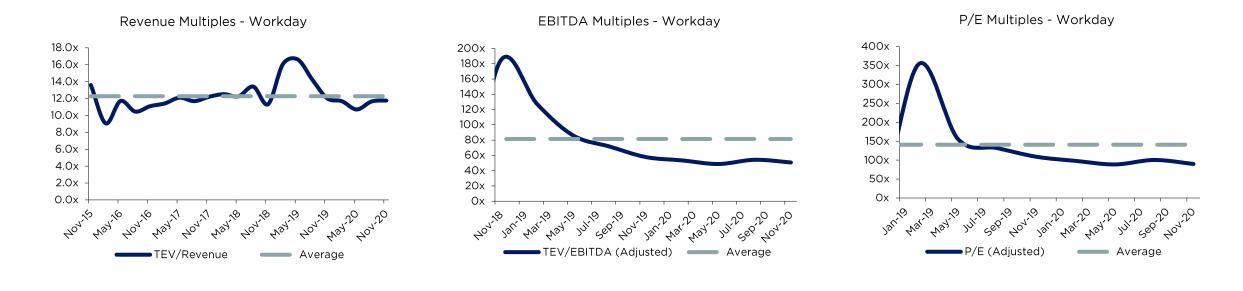
Known for being a cloud-only software provider, Workday is headquartered in Pleasanton, California. Founded in 2005, Workday now employs over 12,000 employees.



#### 16

Workday

### Public Basket



Company Name	Date	Deal Synopsis
Scout (Business/Productivity	09-Dec-19	The company was acquired by Workday (NAS: WDAY) for \$513.49 million on December 9, 2019. The acquisition will help the acquirer to
Software)	05 Dec 15	deliver a comprehensive source-to-pay solution to its customers.



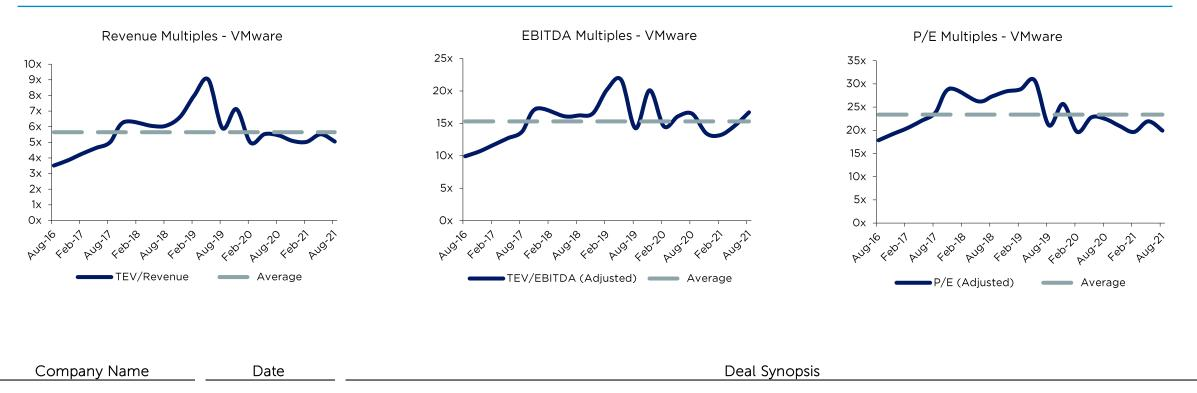
#### VMware

## VMware, a majority-owned subsidiary of Dell, is an industry leader in virtual machines for data center servers and computer desktops.

The software provider operates in the three segments of licenses, maintenance, and professional services. Customers include enterprises utilizing data centers, end-user computing, cloud providers, and software-defined networking. The Palo Alto, California, firm operates and sells on a global scale, with about half its revenue from the United States, through direct sales, distributors, and partnerships.



VMware



Mesh7	31-Mar-21	The company was acquired by VMware (NYS: VMW), a subsidiary of Dell Technologies (NYS: DELL), for an undisclosed amount on March 18, 2021.
-------	-----------	--

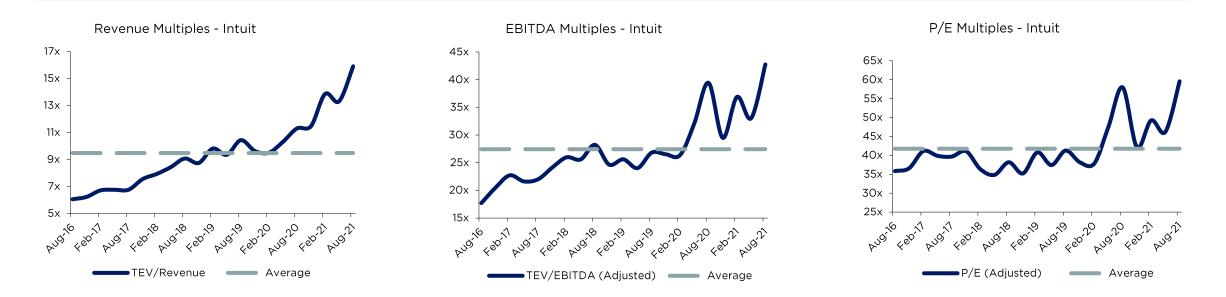


#### Intuit

Intuit is a provider of small-business accounting software (QuickBooks), personal tax solutions (TurboTax), and professional tax offerings (Lacerte).

Founded in the mid-1980s, Intuit controls the majority of U.S. market share for small-business accounting and DIY tax-filing software.





Company Name	Date	Deal Synopsis	
0	1/6/20	The company was acquired by Intuit (NAS: INTU) for an undisclosed amount on February 2, 2021. The acquisition allows Intuit to help it	
OneSaas	1/6/20	integrate third-party eCommerce solutions into its QuickBooks platform.	



Intuit

#### SAP

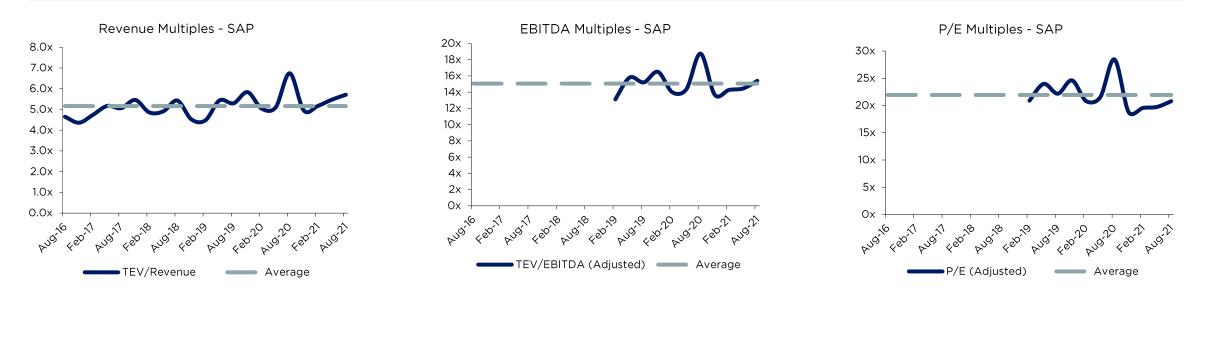
# Founded in 1972 by former IBM employees, SAP provides database technology and enterprise resource planning software to enterprises around the world.

Across more than 180 countries, the company serves 440,000 customers, approximately 80% of which are small to medium-size enterprises.





SAP



Company Name	Date	Deal Synopsis	
SAP Fioneer	13-Apr-21	Dediq and SAP have entered into an agreement to form a joint venture as of April 13, 2021. As result of this transaction, SAP will hold a 20% stake in the company.	







#### Oracle

### Oracle provides database technology and enterprise resource planning, or ERP, software to enterprises around the world.

Founded in 1977, Oracle pioneered the first commercial SQL-based relational database management system. Today, Oracle has 430,000 customers in 175 countries, supported by its base of 136,000 employees.



Revenue Multiples - Oracle EBITDA Multiples - Oracle P/E Multiples - Oracle 22x 7.5x 15x 7.0x 20x 14x 6.5x 13x 18x 6.0x 12x 5.5x 16 x 5.0x 11x 4.5x 14x 10x 4.0x 12x 9x 3.5x 10x 3.0x 8x AU0716 Febrill AUGIT 4<sup>e018</sup> AU018 4e019 AUGTO feb.20 AU9-20 AUGIO Febrill 4<sup>e0,18</sup> AUGTO 4e019 AUGIO AUGIO Febril AUGIT Feb 18 AUDIO 400<sup>19</sup> AUDIO 480<sup>20</sup> AU0720 4e0.2 AU9-21 4-eb-2 AU9-21 AUGIT feb.20 AU970 feb.2 AU0-2 TEV/EBITDA (Adjusted) P/E (Adjusted) Average Average TEV/Revenue Average

Company Name	Date	Deal Synopsis	
FarApp	06-Apr-21	The company was acquired by Oracle (NYS: ORCL) for an undisclosed amount on April 6, 2021. The acquisition enable Oracle a more seamless and unified experience for NetSuite customers. The FarApp team will join the Oracle NetSuite Global Business Unit organization.	



#### Oracle

Salesforce.com

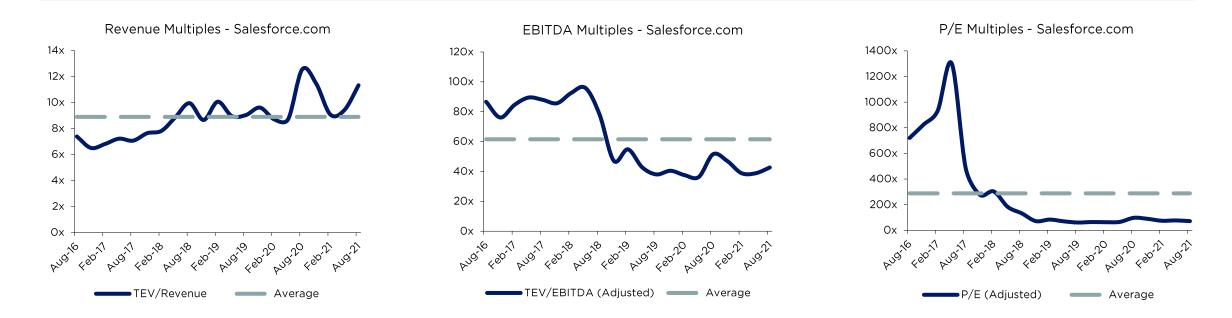
#### Salesforce.com

### Salesforce.com provides enterprise cloud computing solutions, including Sales Cloud, the company's main customer relationship management software-as-a-service product.

Salesforce.com also offers Service Cloud for customer support, Marketing Cloud for digital marketing campaigns, Commerce Cloud as an e-commerce engine, the Salesforce Platform, which allows enterprises to build applications, and other solutions, such as MuleSoft for data integration.



#### Salesforce.com



Company Name	Date	Deal Synopsis	
Slack	21-Jul-21	The company was acquired by Salesforce.com (NYS: CRM) for \$27.7 billion on July 21, 2021. Under the terms of the agreement, the company's shareholders will receive \$26.79 in cash and 0.0776 shares of Salesforce common stock for each of the company's shares. The acquisition will help Salesforce.com create a modern workspace that enables collaboration, communities, communications, CRM functionality, customer experience and AI in an ecosystem that will welcome other integrations to extend enterprise functionality.	



Adobe Systems

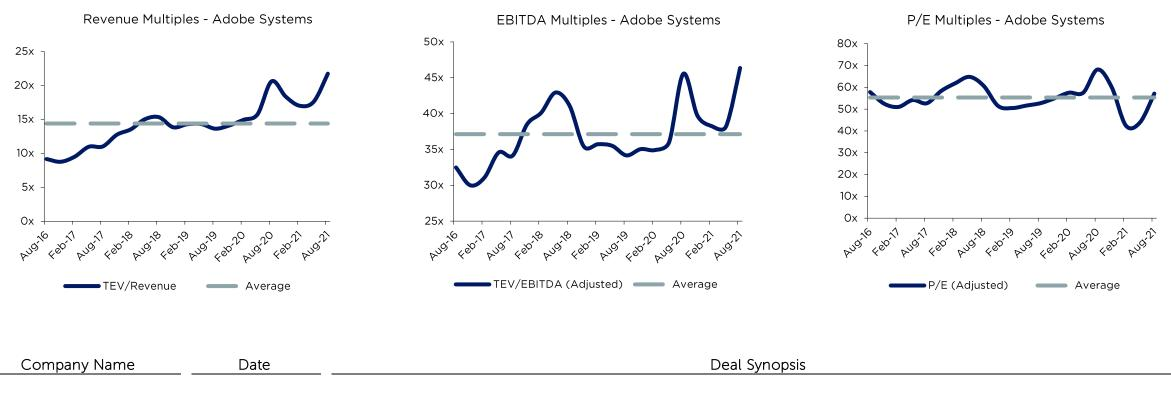
#### Adobe Systems

Adobe provides content creation, document management, and digital marketing and advertising software and services to creative professionals and marketers for creating, managing, delivering, measuring, optimizing and engaging with compelling content multiple operating systems, devices and media.

The company operates with three segments: digital media content creation, digital experience for marketing solutions, and publishing for legacy products (less than 5% of revenue).



#### Adobe Systems



#### Workfront 07-Dec-20 The company was acquired by Adobe Systems (NAS: ADBE) for \$1.524 billion on December 7, 2020.



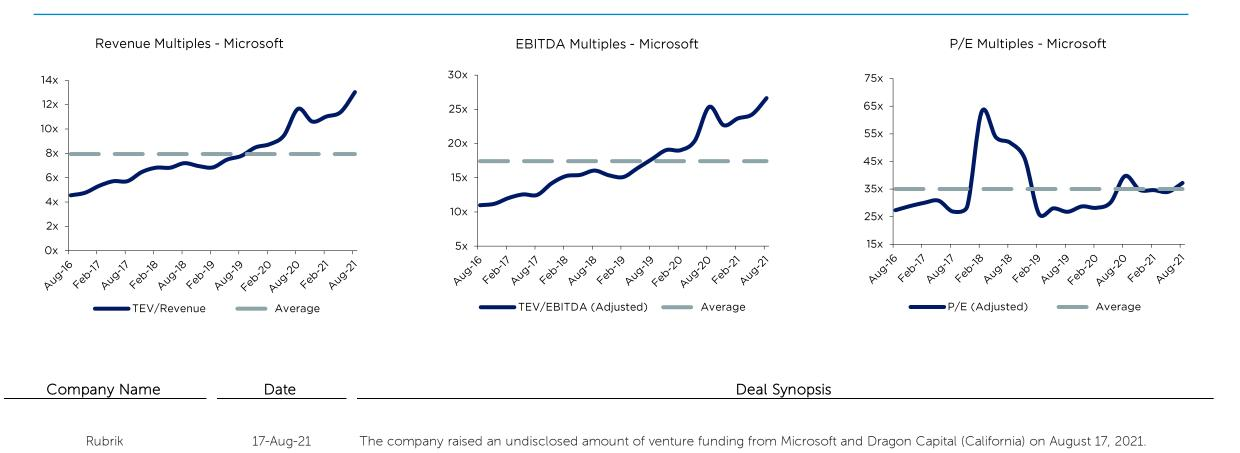
#### Microsoft

### Microsoft develops and licenses consumer and enterprise software.

It is known for its Windows operating systems and Office productivity suite. The company is organized into three equally sized broad segments: productivity and business processes (legacy Microsoft Office, cloud-based Office 365, Exchange, SharePoint, Skype, LinkedIn, Dynamics), intelligence cloud (infrastructure- and platform-as-a-service offerings Azure, Windows Server OS, SQL Server), and more personal computing (Windows Client, Xbox, Bing search, display advertising, and Surface laptops, tablets, and desktops).



Microsoft



7ADVISORS

### Contact Info

7MA provides Investment Banking & Advisory Services to the Business Services and Technology Industries globally. We advise on M&A and private capital transactions and provide market assessments and benchmarking.

As a close-knit team with a long history together and a laser focus on our target markets, we help our clients sell their companies, raise capital, grow through acquisitions, and evaluate new markets. Securities offered through 7M Securities LLC.



Leroy Davis, Partner	704.899.5962	leroy@7mileadvisors.com
Tripp Davis, Partner	704.899.5762	tripp@7mileadvisors.com
Andy Johnston, Partner	704.899.5961	andy@7mileadvisors.com
Simon Baitler, Executive Managing Director	310.829.1635	simon.baitler@7mileadvisors.com
John Cooper, Managing Director	704.973.3996	john@7mileadvisors.com
Mark Landry, Managing Director	561.972.0609	mark@7mileadvisors.com
Horacio Yenaropulos, Managing Director	(+) 54.261.4617300	horacio@7mileadvisors.com
Tim Frye, Senior Director	704.973.3994	tim@7mileadvisors.com
Kristina Sergueeva, Director	704.899.5149	kristina@7mileadvisors.com
Ben Garber, Vice President	412.626.7898	ben.garber@7mileadvisors.com
Garth Martin, Vice President	704.973.3997	garth.martin@7mileadvisors.com
Nicholas Prendergast, Vice President	704.973.3995	nicholas@7mileadvisors.com
Sydney Scadden, Vice President	704.973.3998	sydney@7mileadvisors.com
Ariail Barker, Director, Sales & Marketing	704.981.2908	ariail@7mileadvisors.com
Ben Bruggeworth, VP, Business Development	704.365.8859	ben.bruggeworth@7mileadvisors.com
Steve Sypek, VP, Business Development	704.414.8736	steve.sypek@7mileadvisors.com
Emily Halstenberg, Marketing & Sales Manager	704.409.9912	emily@7mileadvisors.com
Alexis Papa, Marketing & Sales Coordinator	704.414.8732	lexi.papa@7mileadvisors.com
Nic Anderko, Analyst, Business Development	704.398.3991	nic.anderko@7mileadvisors.com
Steve Buffington, Senior Associate	704.960.1828	steve@7mileadvisors.com
Ilia Ulianchuk, Senior Associate	704.414.8743	ilia@7mileadvisors.com
Nic Anderle, Analyst	704.826.7492	nic.anderle@7mileadvisors.com
Adam Alderfer, Analyst	704.644.1917	adam@7mileadvisors.com
Lucas Cerbelli, Analyst	704.336.0118	lucas@7mileadvisors.com
Tanner Lange, Analyst	704.672.0611	tanner.lange@7mileadvisors/com
Trent McCauley, Analyst	704.644.1916	trent.mccauley@7mileadvisors.com
Kevin Postigo, Analyst	704.912.4903	Kevin.postigo@7mileadvisors.com
Robin Siegel, Analyst	704.285.8173	robin@7mileadvisors.com
Conor Smith, Analyst	704.855.2134	 conor.smith@7mileadvisors.com