7 Mile Advisors



Sectorwatch: Healthcare - Specialty Care

Q3 2021



Healthcare - Specialty Care

- 4 Sector Dashboard
- 5 Public Basket Overview
- 6 Public Basket Performance
- 8 Operational Metrics
- **11** Valuation Comparison
- 13 Recent Deals
- 14 Appendix



7 Mile Advisors appreciates the opportunity to present this confidential information to the Company. This document is meant to be delivered only in conjunction with a verbal presentation, and is not authorized for distribution. Please see the Confidentiality Notice & Disclaimer at the end of the document. All data cited in this document was believed to be accurate at the time of authorship and came from publicly available sources. Neither 7 Mile Advisors nor 7M Securities make warranties or representations as to the accuracy or completeness of third-party data contained herein. This document should be treated as confidential and for the use of the intended recipient only. Please notify 7 Mile Advisors if it was distributed in error.

Overview

7MA provides Investment Banking & Advisory Services to the Business Services and Technology Industries globally.

We advise on M&A and private capital transactions and provide market assessments and benchmarking. As a close-knit team with a long history together and a laser focus on our target markets, we help our clients sell their companies, raise capital, grow through acquisitions, and evaluate new markets.

We publish our sectorwatch, a review of M&A and operational trends in the industries we focus.

DASHBOARD

- Summary metrics on the sector
- Commentary on market momentum by comparing the most recent 12-month performance against the last 3-year averages.

PUBLIC BASKET PERFORMANCE

• Summary valuation and operating metrics for a basket of comparable public companies.

VALUATION COMPARISON

• Graphical, detailed comparison of valuation multiples for the public basket.

RECENT DEALS

• The most recently announced deals in the sector

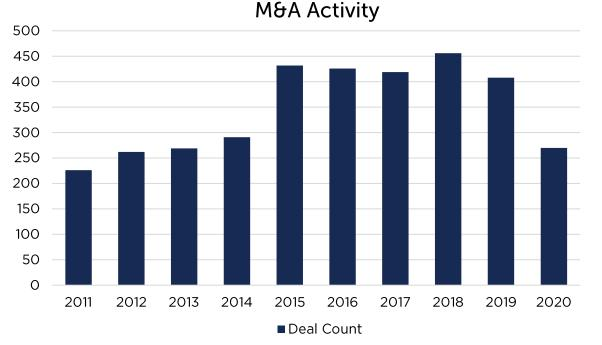




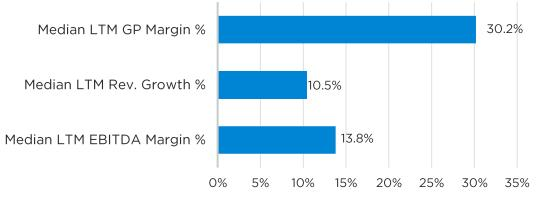
REVENUE GROWTH MOMENTUM

4.2%

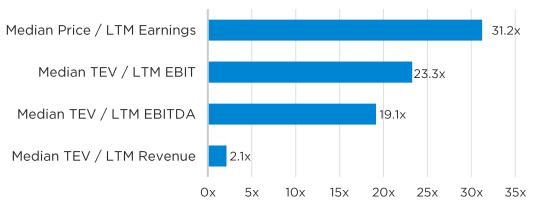
1 - year revenue growth compared to revenue growth average for last 3 years - Current revenue growth rate exceeds the average of the last 3 years by this amount, indicating that market momentum is increasing



Operating Metrics



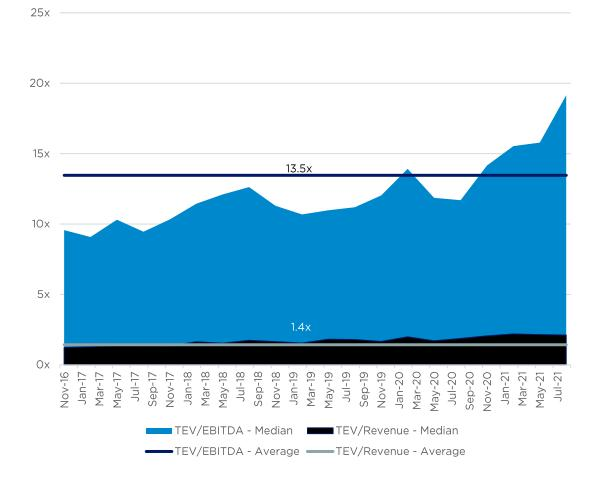




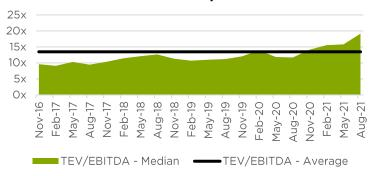


Company	TEV \$m	LTM EBITDA \$m	LTM Rev \$m	Rev Growth YoY	GP %	EBITDA %	TEV / Rev X	TEV / EBITDA X	# FTEs	Rev / FTE \$k
Addus HomeCare	1,552	57	813	10.5%	30.2%	6.9%	1.9x	27.5x	35,139	23
Mednax	3,536	173	1,797	1.5%	26.3%	9.6%	2.0x	22.4x	3,600	499
The Ensign Group	5,631	294	2,494	11.0%	17.3%	11.8%	2.3x	19.1x	24,400	102
Acadia Healthcare	7,149	410	1,967	10.6%	36.7%	20.9%	3.6x	19.1x	42,200	47
Select Medical Holdings	9,241	1,053	5,995	10.7%	16.4%	17.6%	1.5x	8.8x	49,600	121
Encompass Health	11,564	1,055	4,906	6.6%	95.8%	21.5%	2.4x	11.0x	22,383	219
DaVita	26,372	2,348	11,566	0.4%	31.4%	20.3%	2.3x	11.2x	67,000	173
Centene	42,742	1,955	118,386	29.3%	11.9%	1.7%	0.4x	21.9x	71,300	1,660
Average	13,473	918	18,491	10.1%	33.2%	13.8%	2.0x	17.6x	39,453	356
Median	8,195	732	3,700	10.5%	28.3%	14.7%	2.1x	19.1x	38,670	147
share price as of 13Aug21				1		1				

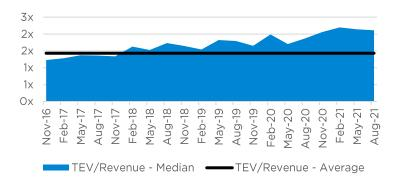




Public EBITDA Multiples over Time



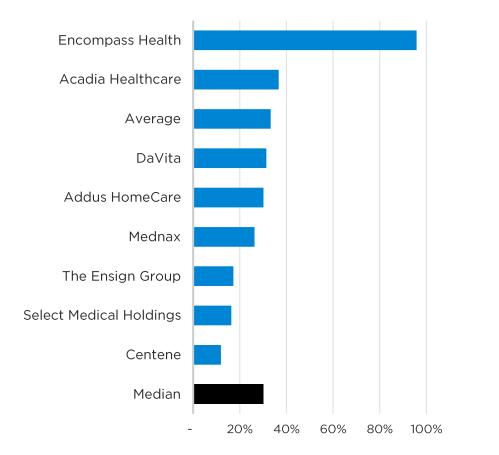
Public Revenue Multiples over Time

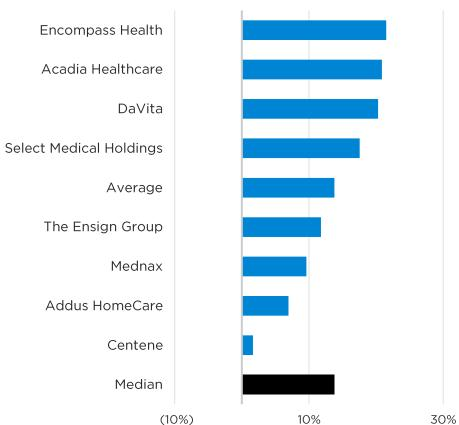




Operational Metrics

LTM Gross Profit Margin %

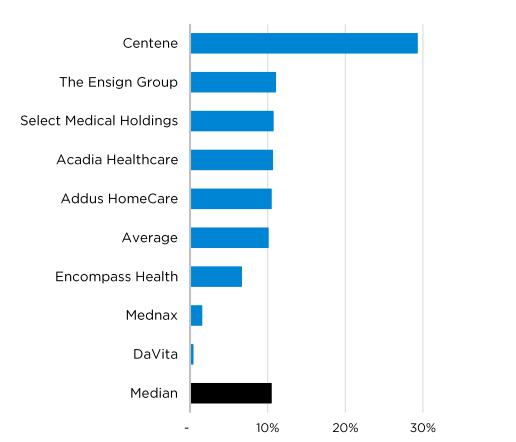




LTM EBITDA %

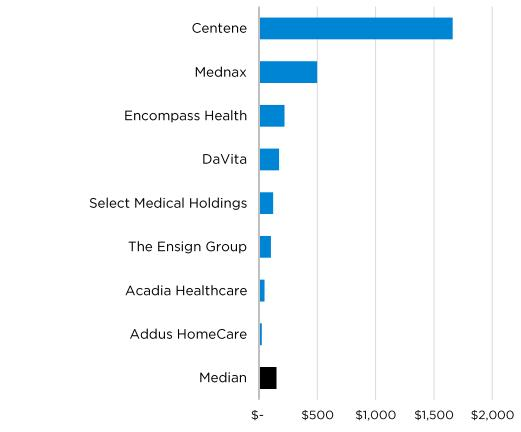


Operational Metrics



LTM Revenue Growth %

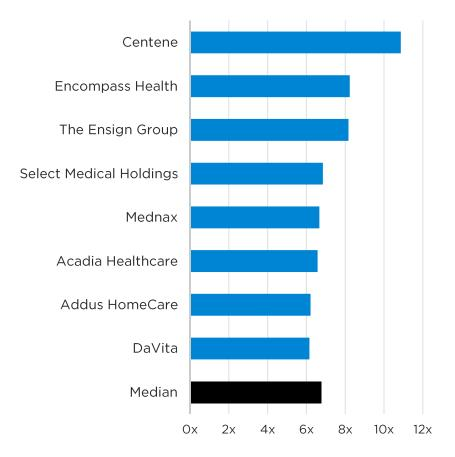
LTM Revenue per Full Time Employee x 000's



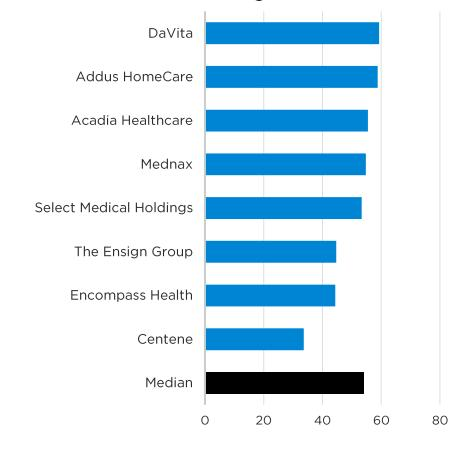


Operational Metrics

Accounts Receivable Turnover

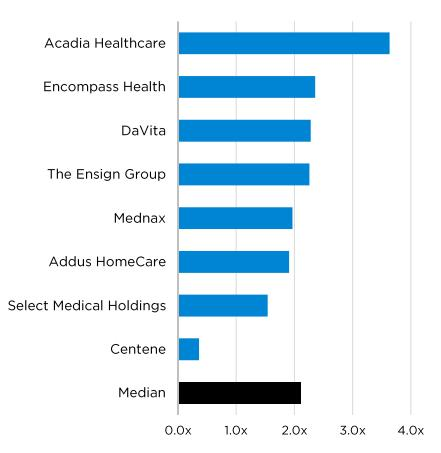


Average Days Sales Outstanding



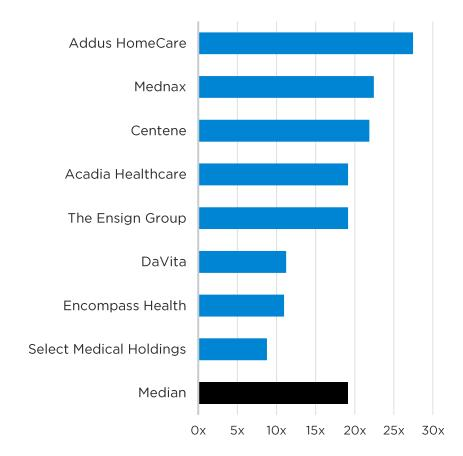


Valuation



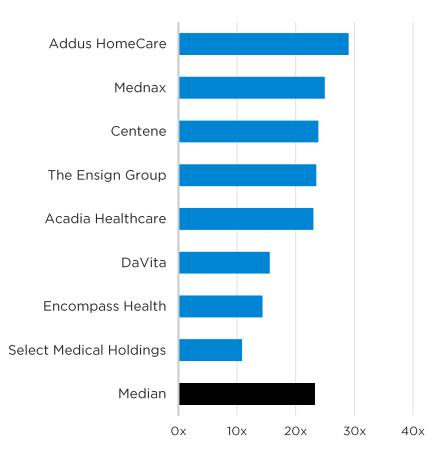
TEV / LTM Revenue

TEV / LTM EBITDA



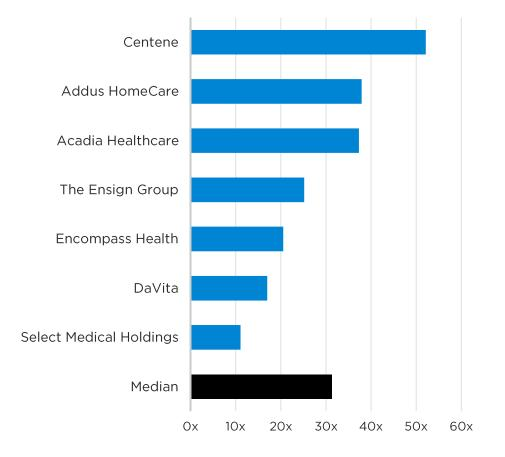


Valuation



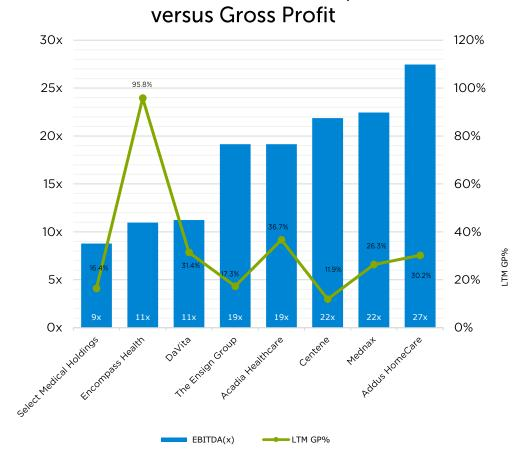
TEV / LTM EBIT

Price / LTM Earnings



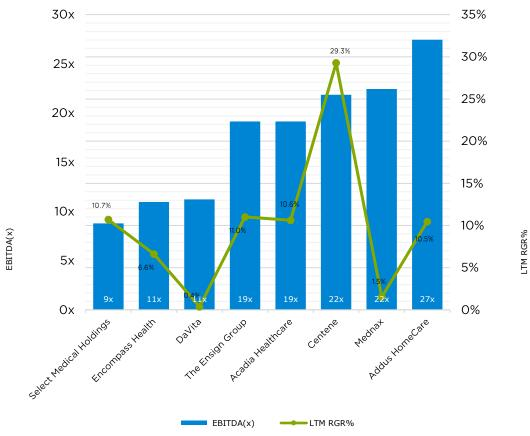


Valuation



Historical Valuation Multiples

Historical Valuation Multiples versus Revenue Growth Rate



7 MILE

EBITDA(x)

Recent Transactions

Dela	T	b	Total Transaction	Target Revenue (TTM		
Date 30-Jun-21	Target Radiology Group	Buyer Midstate Radiology Associates	Amount	at time of deal)	TEV / Revenue	TEV / EBITDA
29-Jun-21	Aspire Treatment & Recovery Center	BrightView	-	-	_	-
29-Jun-21	Synergy Therapies	Gryphon Investors	-	-	_	-
21-Jun-21	Inivata	NeoGenomics Laboratories	390.00	-	-	-
16-Jun-21	Truvista Surgery Center	Ridgemont Equity Partners	-	-	-	-
15-Jun-21	CORA Health Services	H.I.G. Capital	-	-	_	-
08-Jun-21	Tela Mental Health	Patient Access Solutions	-	-	_	-
04-Jun-21	Restore Home Health	Choice Health at Home	-	-	-	-
02-Jun-21	CardioLabs	AliveCor	-	-	-	-
02-Jun-21	Summit Spine & Joint Centers	MSouth Equity Partners	-	-	-	-
01-Jun-21	Columbus Surgery Center	Columbus Community Hospital	-	-	-	-
01-Jun-21	Gastroenterology and Hepatology Associates	Audax Group	-	-	-	-
26-May-21	Hope for Tomorrow	BayMark Health Services	-	-	-	-
, 25-May-21	Harmony GRW Health	NorthEast Health Services	-	-	-	-
, 25-May-21	Oncology Association	Havencrest Capital Management	-	-	-	-
, 25-May-21	Rocklin Physical Therapy	Gryphon Investors	-	-	-	-
18-May-21	Ameracare	Dorilton Capital	-	-	-	-
14-May-21	Goodfellow Occupational Therapy	HealthPRO Heritage	-	-	-	-
, 14-May-21	Harry Co.	Silverbridge Capital Group	-	-	-	-
11-May-21	MindPath Care Centers	Centerbridge Partners	-	-	-	-
10-May-21	Pyramid Healthcare		-	-	-	-
29-Apr-21	Clearway Pain Solutions	The Center for Pain	-	-	-	-
27-Apr-21	Hearts for Hospice	Grant Avenue Capital	-	-	-	-
23-Apr-21	Riverchase Dermatology and Cosmetic Surgery	Athyrium Capital Management	-	-	-	-
23-Apr-21	SpineNevada	Audax Group	-	-	-	-
16-Apr-21	Doctor's Choice Home Care	Aveanna Healthcare	115.00	-	1.79x	-



Healthcare - Specialty Care - Q3 2021

Appendix

Public Basket Contact Information



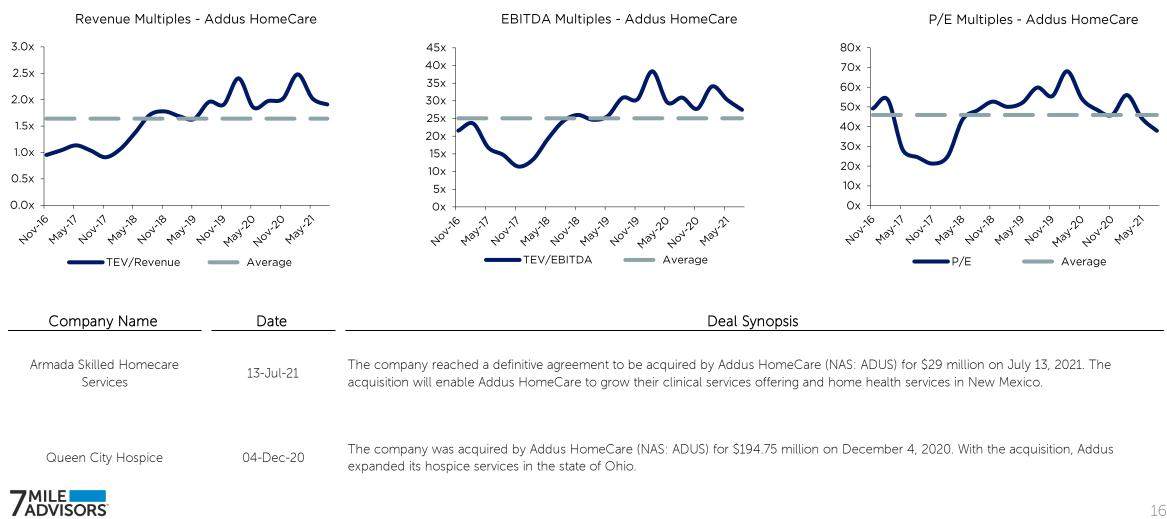
Addus HomeCare

Addus HomeCare Corp is engaged in the provision of in-home personal care services.

It operates through the following segments: Personal care segment is a key revenue driver, provides non-medical assistance with activities of daily living, primarily to persons who are at risk of hospitalization or institutionalization, such as the elderly, chronically ill and disabled. The Hospice segment provides physical, emotional and spiritual care for people who are terminally ill and their families. Its Home health segment provides services that are primarily medical in nature to those individuals who may require assistance during an illness or after surgery.



Addus HomeCare





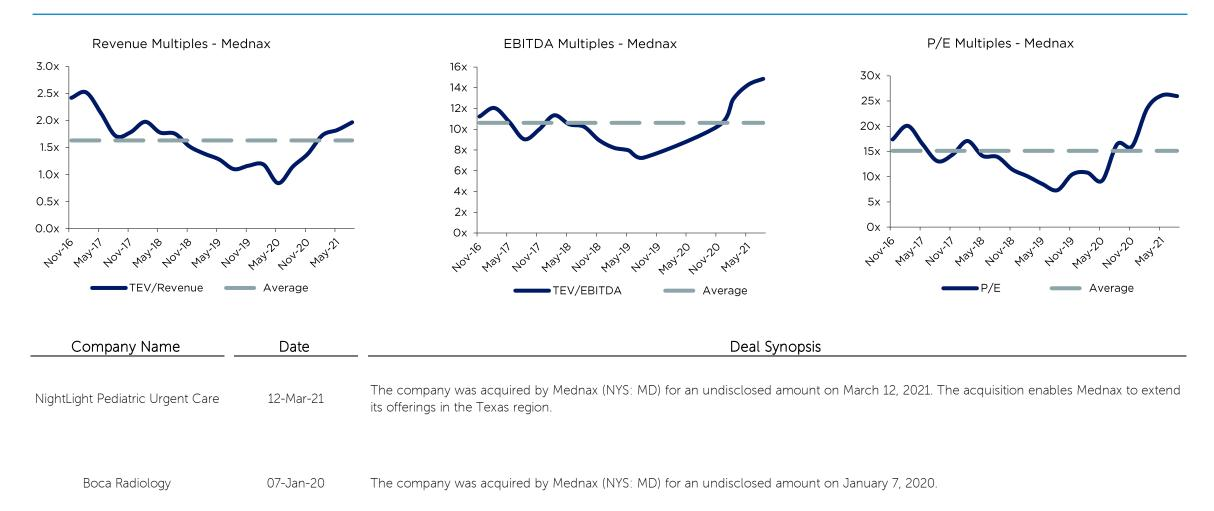
Mednax

Mednax Inc provides physician services to hospitals, intensive care units, and other medical units.

The services provided by the company include maternal care for expectant mothers, intensive care for premature babies, cardiology care for infants suffering from heart defects, and anesthesia care during surgeries, among others. The company operates only under one segment, which is physician services. Mednax generates roughly half of its revenue from the women's and children's services provided, and also roughly half of the company's total revenue is earned in the United States.



Mednax





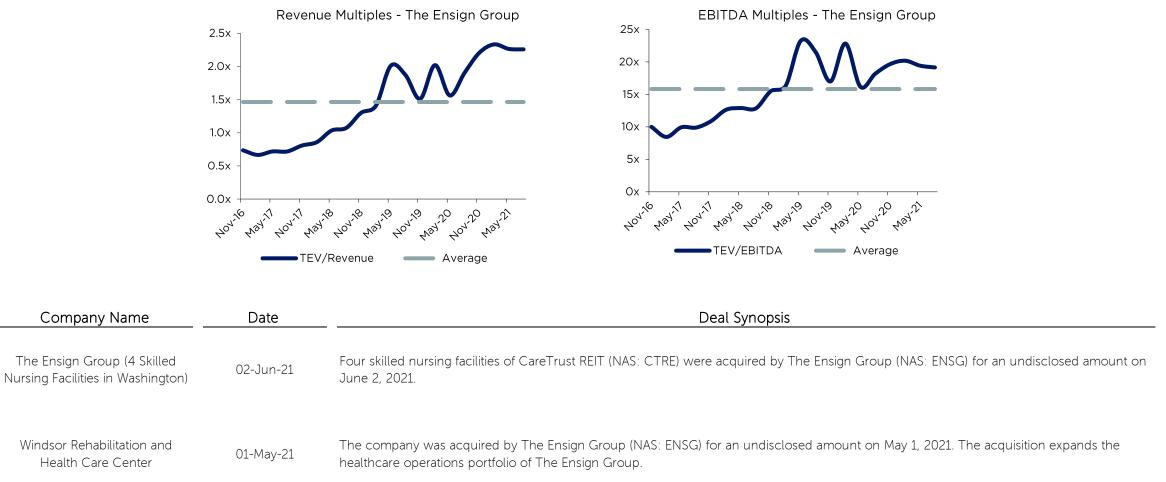
The Ensign Group

Ensign Group provides post-acute healthcare services in the United States.

Its regional subsidiaries oversee skilled nursing, assisted living, home health and hospice, mobile ancillary, and urgent care operations. Medicare and Medicaid programs contribute a majority of revenue received for Ensign's services. The firm operates through two segments, transitional and skilled services, and as of 2020, a real estate segment that is composed of properties owned by Ensign and leased to nursing and senior living operations. The services segment includes skilled nursing operations and assisted and independent living operations. The majority of revenue is generated by the services segment. Ensign also operates several urgent care clinics that provide care for minor injuries and illnesses.



The Ensign Group





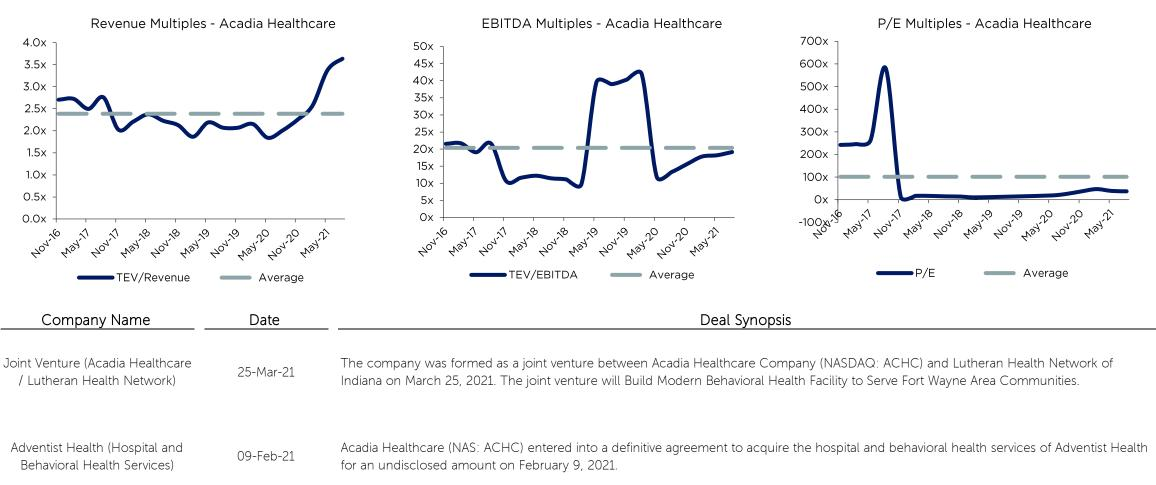
Acadia Healthcare

Acadia Healthcare Co Inc acquires and develops behavioral healthcare facilities in the United States, United Kingdom, and Puerto Rico.

Acute inpatient psychiatric facilities and specialty treatment facilities contribute the vast majority of Acadia's revenue in the United States. The U.S. facilities receive the largest proportion of payments from Medicaid, with the second- largest proportion from commercial payors. In the United Kingdom, the majority of Acadia's revenue comes from its healthcare facilities, and virtually all of the payment received is from the National Health Service.



Acadia Healthcare





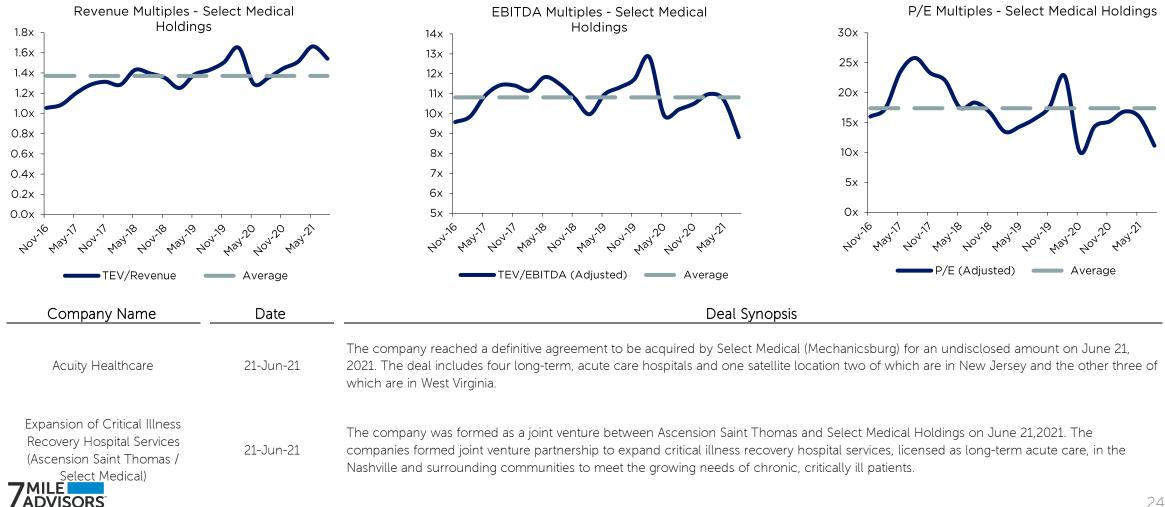
Select Medical Holdings

Select Medical Holdings Corp is a healthcare company that operates through four main segments: critical illness recovery hospitals, rehabilitation hospitals, outpatient rehabilitation clinics, and Concentra institutions.

Critical illness recovery hospitals and rehabilitation centers are designed for patients requiring extended recovery time with medical services. These two sectors combined compose roughly half of the total revenue and include over 100 critical illness recovery hospitals and inpatient rehab facilities. The outpatient rehabilitation segment includes over 1,700 rehabilitation clinics. The Concentra segment includes over 500 institutions. The company is headquartered in Pennsylvania, and it operates across the United States.



Select Medical Holdings



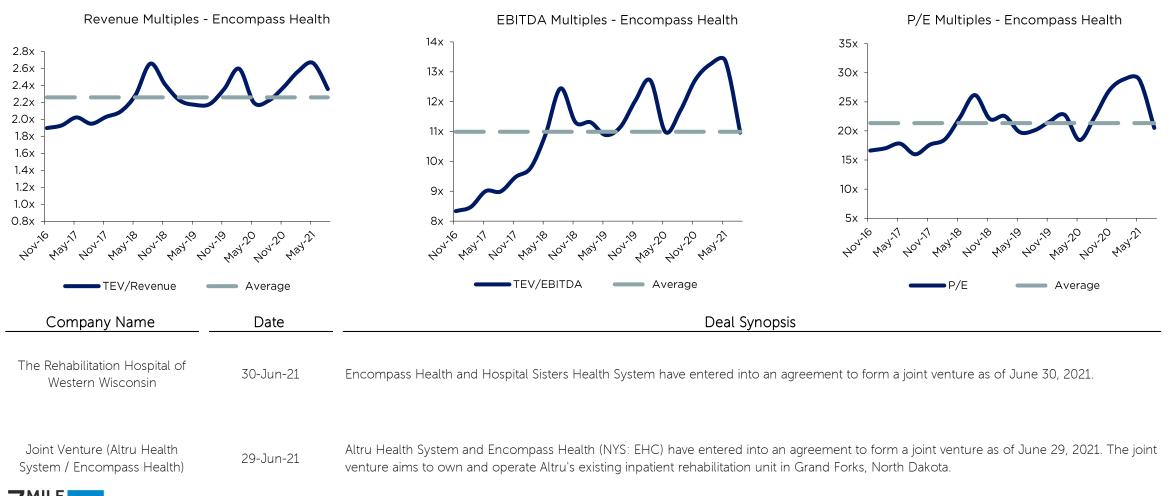
Encompass Health

Encompass Health Corp provides post-acute healthcare services in the United States through a network of inpatient rehabilitation hospitals, home health agencies and hospice agencies.

It operates in two segments: inpatient rehabilitation and home health and hospice. The Inpatient rehabilitation segment contributes the majority of the firm's revenue and provides specialized rehabilitative treatment through a network of inpatient hospitals. These hospitals are concentrated in the eastern half of the United States and Texas. The Home health and hospital segment provides skilled home health services through agencies concentrated in the southeastern United States and Texas, which include nursing, physical, occupational, and speech therapy, social work, and hospice services.



Encompass Health







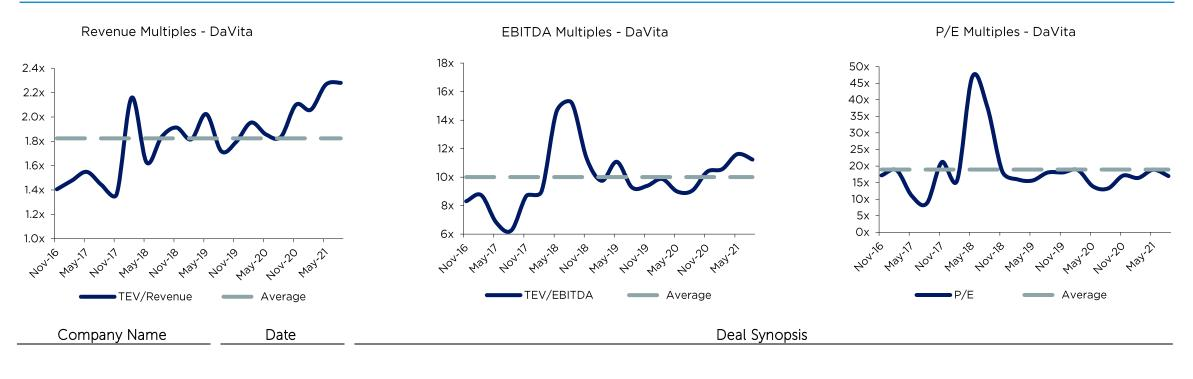
DaVita

DaVita is the largest provider of dialysis services in the United States, boasting market share that eclipses 35% when measured by both patients and clinics.

The firm operates over 3,100 facilities worldwide, mostly in the U.S., and treats over 240,000 patients globally each year. Government payers dominate U.S. dialysis reimbursement. DaVita receives approximately 69% of U.S. sales at government (primarily Medicare) reimbursement rates, with the remaining 31% coming from commercial insurers. However, while commercial insurers represented only about 10% of the U.S. patients treated, they represent nearly all of the profits generated by DaVita in the U.S. dialysis business.



DaVita



Renal Services 04-Feb-21 The company was acquired by DaVita (NYS: DVA) for an undisclosed amount on February 4, 2021.

DaVita (11 Dialysis Centers in Denver, Colorado)

30-Sep-20

Eleven dialysis centers were acquired by DaVita (NYS: DVA) for an undisclosed amount on September 30, 2020.





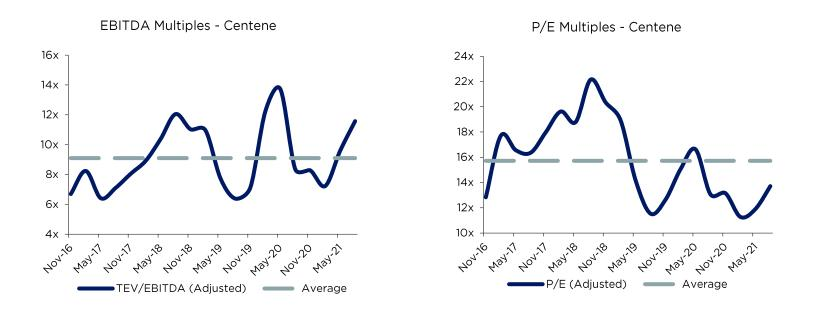
Centene

Centene is a managed-care organization focused on government-sponsored healthcare plans, including Medicaid, Medicare, and the individual exchanges.

After acquiring WellCare in early 2020, Centene now serves 21 million medical members, mostly in Medicaid (14 million), Medicare Advantage (1 million total), the individual exchanges (2 million), and other plans (4 million), including Tricare (West region), correctional facility, and international plans. The company also serves 4 million users through the Medicare Part D pharmaceutical program.







Company Name	Date	Deal Synopsis
Vida Health	12-Mar-21	The company raised \$137 million through a combination of Series D, Series D1, and Series D2 venture funding in a deal led by Ally Bridge Group and General Atlantic on March 12, 2021, putting the company's pre-money valuation at \$360 million. Workday Ventures, Centene, AXA Venture Partners, Ardea Partners, GuideWell Mutual Holding, Valley Capital Partners, Aspect Ventures, AME Cloud Ventures, Webb Investment Network, Canvas Ventures and NGP Capital also participated in the round. The funds will be used to continue expanding the company's network of clinicians, mental health coaches, dietitians, and licensed therapists to meet the increasing demand for virtual care,
Magellan Health	04-Jan-21	The company (NASDAQ: MGLN) reached a definitive agreement to be acquired by Centene (NYSE: CNC) for \$2.2 billion on January 4, 2021. The acquisition will broaden and deepen Centene's whole health capabilities and establish a leading behavioral health platform.



Contact Info

7MA provides Investment Banking & Advisory Services to the Business Services and Technology Industries globally. We advise on M&A and private capital transactions and provide market assessments and benchmarking.

As a close-knit team with a long history together and a laser focus on our target markets, we help our clients sell their companies, raise capital, grow through acquisitions, and evaluate new markets. Securities offered through 7M Securities LLC.



Leroy Davis, Partner	704.899.5962	leroy@7mileadvisors.com
Tripp Davis, Partner	704.899.5762	tripp@7mileadvisors.com
Andy Johnston, Partner	704.899.5961	andy@7mileadvisors.com
Simon Baitler, Executive Managing Director	310.829.1635	simon.baitler@7mileadvisors.com
John Cooper, Managing Director	704.973.3996	john@7mileadvisors.com
Mark Landry, Managing Director	561.972.0609	mark@7mileadvisors.com
Horacio Yenaropulos, Managing Director	(+) 54.261.4617300	horacio@7mileadvisors.com
Tim Frye, Senior Director	704.973.3994	tim@7mileadvisors.com
Kristina Sergueeva, Director	704.899.5149	kristina@7mileadvisors.com
Ben Garber, Vice President	412.626.7898	ben.garber@7mileadvisors.com
Garth Martin, Vice President	704.973.3997	garth.martin@7mileadvisors.com
Nicholas Prendergast, Vice President	704.973.3995	nicholas@7mileadvisors.com
Sydney Scadden, Vice President	704.973.3998	sydney@7mileadvisors.com
Ariail Barker, Director, Sales & Marketing	704.981.2908	ariail@7mileadvisors.com
Ben Bruggeworth, VP, Business Development	704.365.8859	ben.bruggeworth@7mileadvisors.com
Steve Sypek, VP, Business Development	704.414.8736	Steve.sypek@7mileadvisors.com
Emily Halstenberg, Marketing & Sales Manager	704.409.9912	emily@7mileadvisors.com
Alexis Papa, Marketing & Sales Coordinator	704.414.8732	lexi.papa@7mileadvisors.com
Steve Buffington, Senior Associate	704.960.1828	steve@7mileadvisors.com
Ilia Ulianchuk, Senior Associate	704.414.8743	ilia@7mileadvisors.com
Nic Anderle, Analyst	704.826.7492	nic.anderle@7mileadvisors.com
Adam Alderfer, Analyst	704.644.1917	adam@7mileadvisors.com
Tanner Lange, Analyst	704.672.0611	tanner.lange@7mileadvisors/com
Trent McCauley, Analyst	704.644.1916	trent.mccauley@7mileadvisors.com
Kevin Postigo, Analyst	704.912.4903	Kevin.postigo@7mileadvisors.com
Robin Siegel, Analyst	704.285.8173	robin@7mileadvisors.com
Conor Smith, Analyst	704.855.2134	conor.smith@7mileadvisors.com
Sawyer Willingham, Analyst	704.285.8171	sawyer.willingham@7mileadvisors.com