7 Mile Advisors



# Sectorwatch: Enterprise Software

July 2021



# Enterprise Software

- 4 Sector Dashboard
- 5 Public Basket Overview
- 6 Public Basket Performance
- 8 Operational Metrics
- 11 Valuation Comparison
- 14 Recent Deals
- 15 Appendix



7 Mile Advisors appreciates the opportunity to present this confidential information to the Company. This document is meant to be delivered only in conjunction with a verbal presentation, and is not authorized for distribution. Please see the Confidentiality Notice & Disclaimer at the end of the document. All data cited in this document was believed to be accurate at the time of authorship and came from publicly available sources. Neither 7 Mile Advisors nor 7M Securities make warranties or representations as to the accuracy or completeness of third-party data contained herein. This document should be treated as confidential and for the use of the intended recipient only. Please notify 7 Mile Advisors if it was distributed in error.

# Overview

#### 7MA provides Investment Banking & Advisory Services to the Business Services and Technology Industries globally.

We advise on M&A and private capital transactions and provide market assessments and benchmarking. As a close-knit team with a long history together and a laser focus on our target markets, we help our clients sell their companies, raise capital, grow through acquisitions, and evaluate new markets.

We publish our sectorwatch, a review of M&A and operational trends in the industries we focus.

#### DASHBOARD

- Summary metrics on the sector
- Commentary on market momentum by comparing the most recent 12-month performance against the last 3-year averages.

#### PUBLIC BASKET PERFORMANCE

• Summary valuation and operating metrics for a basket of comparable public companies.

#### **VALUATION COMPARISON**

• Graphical, detailed comparison of valuation multiples for the public basket.

#### **RECENT DEALS**

• The most recently announced deals in the sector

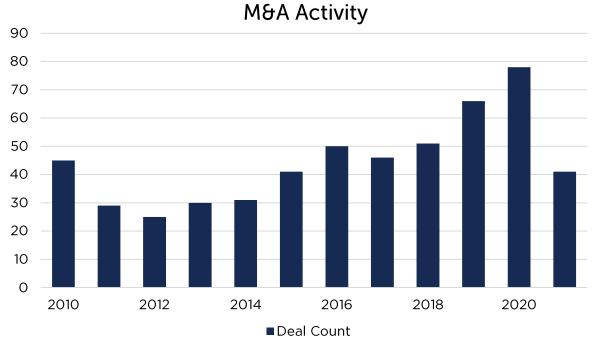


# Dashboard

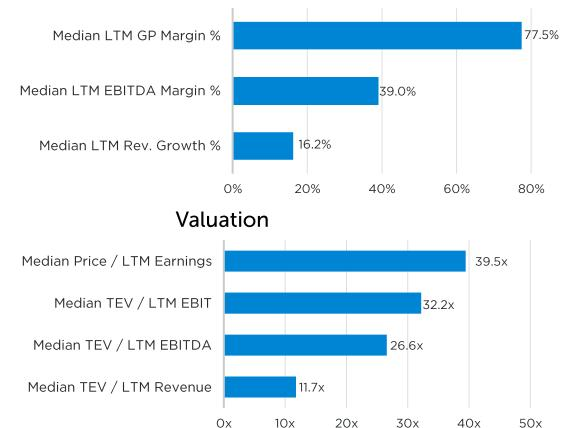
#### **REVENUE GROWTH MOMENTUM**

1.5%

1 - year revenue growth compared to revenue growth average for last 3 years - Current revenue growth rate exceeds the average of the last 3 years by this amount, indicating that market momentum is increasing

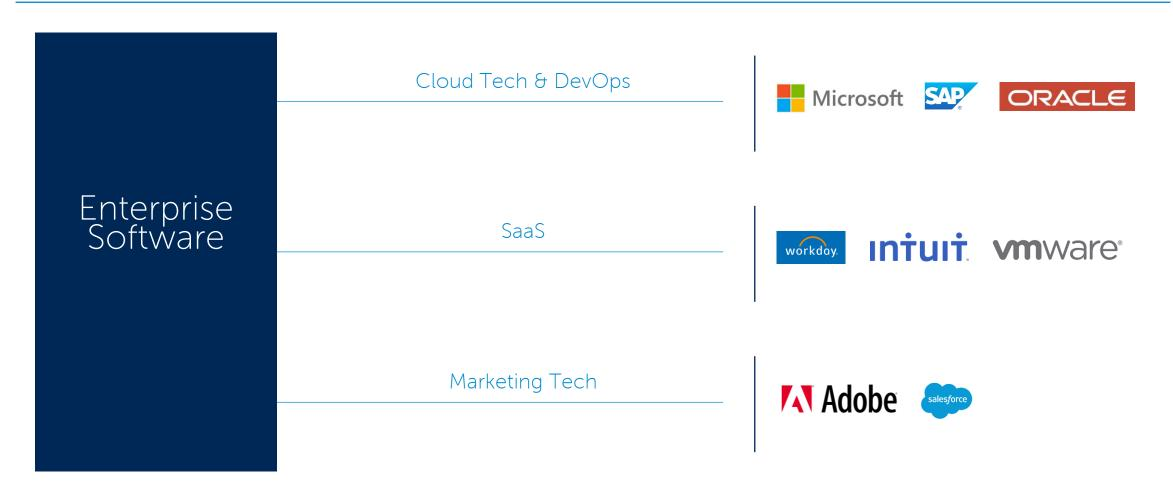


#### **Operating Metrics**





# Public Basket Overview

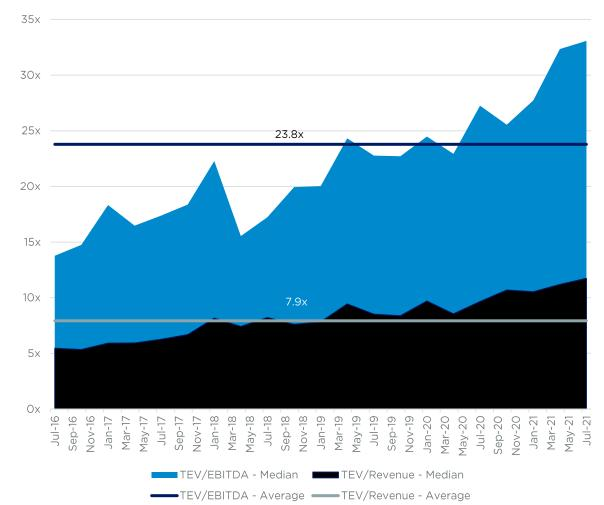




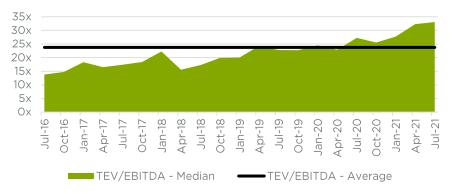
Company	TEV \$m	LTM EBITDA \$m	LTM Rev \$m	Rev Growth YoY	GP %	EBITDA %	TEV / Rev X	TEV / EBITDA X	# FTEs	Rev / FTE \$k
Workday	58,544	1,348	4,475	17.1%	72.6%	30.1%	13.1x	43.4x	12,500	358
VMware	66,500	3,713	12,027	8.4%	82.6%	30.9%	5.5x	17.9x	34,000	354
Intuit	142,754	3,582	8,888	29.6%	82.7%	40.3%	16.1x	39.9x	12,196	729
SAP	173,679	12,197	32,295	-3.6%	71.9%	37.8%	5.4x	14.2x	102,430	315
Oracle	283,235	20,715	40,479	3.6%	80.6%	51.2%	7.0x	13.7x	135,000	300
Salesforce.com	232,291	5,975	22,350	22.6%	74.3%	26.7%	10.4x	38.9x	56,606	395
Adobe Systems	297,089	6,744	14,389	19.5%	87.9%	46.9%	20.6x	44.1x	22,516	639
Microsoft	2,123,594	79,895	159,969	15.3%	68.4%	49.9%	13.3x	26.6x	163,000	981
Average	422,211	16,771	36,859	14.1%	77.6%	39.2%	11.4x	29.8x	67,281	509
Median	202,985	6,360	18,370	16.2%	77.5%	39.0%	11.7x	32.7x	45,303	376

share price as of 26Jul21

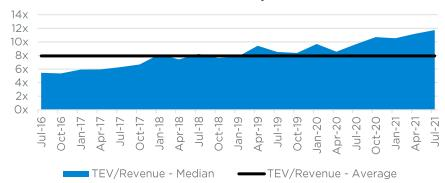




#### Public EBITDA Multiples over Time



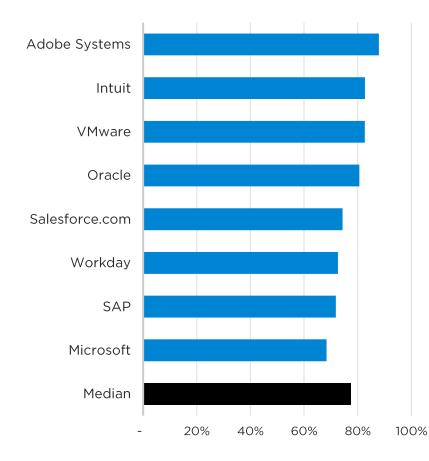
#### Public Revenue Multiples over Time





# **Operational Metrics**

#### LTM Gross Profit Margin %



# Microsoft Image: Constraint of the second of the secon

10%

20%

30%

40%

50%

60%

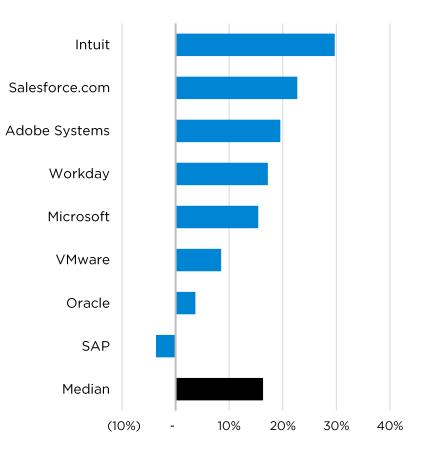
Median

#### LTM EBITDA %

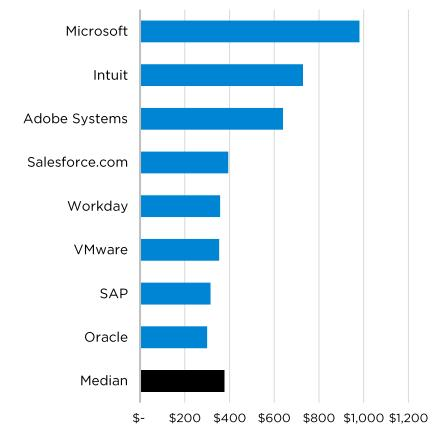


# **Operational Metrics**

#### LTM Revenue Growth %



#### LTM Revenue per Full Time Employee x 000's

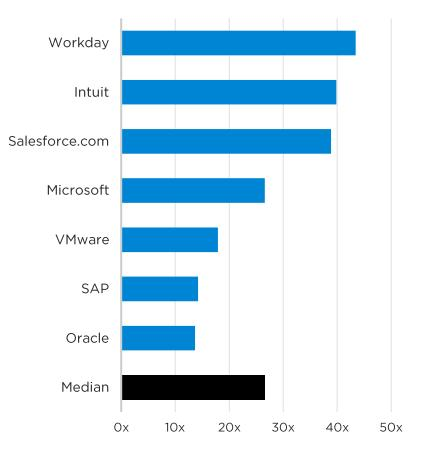




# Valuation

Adobe Systems Intuit Microsoft Workday Salesforce.com Oracle VMware SAP Median 5x 25x Оx 10x 15x 20x

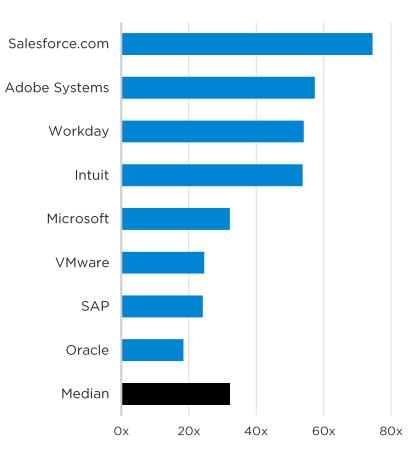
TEV / LTM Revenue





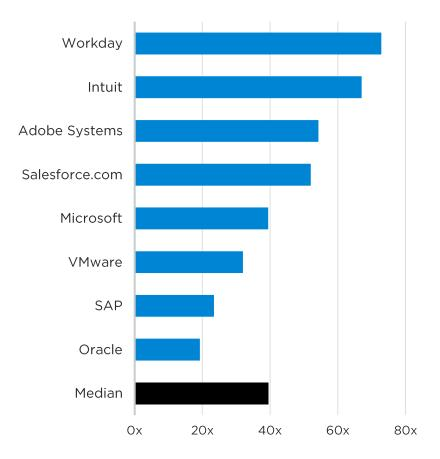


# Valuation



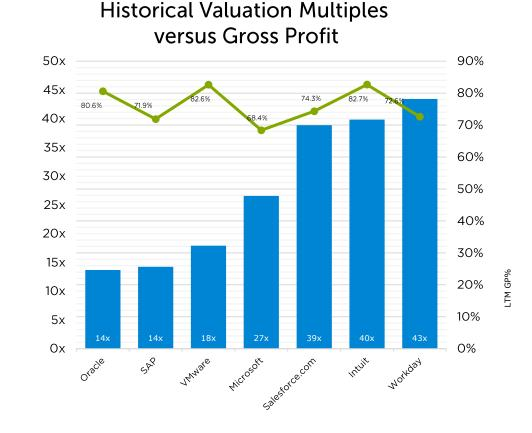
TEV / LTM EBIT

Price / LTM Earnings





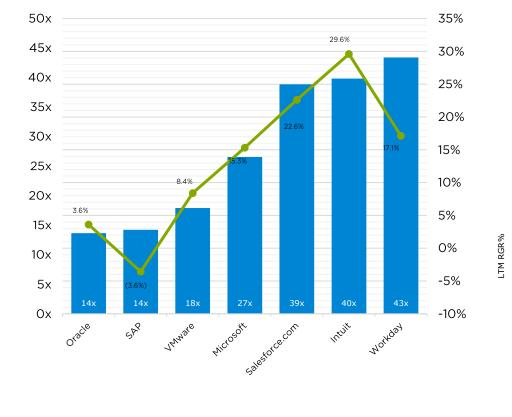
# Valuation



LTM GP%

EBITDA(x)

### Historical Valuation Multiples versus Revenue Growth Rate



EBITDA(x)



# Recent Transactions

Date	Target	Buyer	Total Transaction Amount	Target Revenue	TEV / Revenue	TEV / EBITDA
20-Jul-21	ScalePad	Integrity Growth Partners	-	-	-	-
09-Jul-21	OpsBase	Ideagen	-	-	-	-
29-Jun-21	Causeway Technologies	Five Arrows Principal Investments	-	-	-	-
22-Jun-21	Samya.AI	Apax Partners	-	-	-	-
17-Jun-21	Holded	Visma Group	-	-	-	-
10-Jun-21	Zenoti	TPG	-	-	-	-
31-May-21	Dataset Solutions	Advanced Manufacturing Control Systems	-	-	-	-
28-May-21	ForceClouds	Tencent Industry Win-Win Fund	-	-	-	-
17-May-21	Whiterock AI	Azur	-	-	-	-
12-May-21	Nexant	BV Investment Partners	-	-	-	-
11-May-21	Padam Mobility	Siemens	-	-	-	-
11-May-21	Viscopic	TeamViewer	-	-	-	-
04-May-21	Fenergo	Astorg (Paris)	600.0	-	172.6	-
19-Apr-21	rfXcel	Antares Vision	-	-	7.1	-
19-Apr-21	Trabian Technology	MVB Financial	-	-	-	-
15-Apr-21	Pointwise	Cadence Design Systems	-	-	-	-
06-Apr-21	Amalto	Sidetrade	-	-	-	-
05-Apr-21	Finantech	Asseco PST	-	-	-	-
05-Apr-21	Nuvi	Reputation.com	-	-	-	-
01-Apr-21	Thinkwise Software	Arches Capital	-	-	-	-
24-Mar-21	Yaguara	Chord (Business/Productivity Software)	-	-	-	-
03-Mar-21	InfoSaaS	Amtivo Group	-	-	-	-
02-Mar-21	Upskill	TeamViewer	-	-	-	-



Enterprise Software - July 2021

# Appendix

Public Basket Contact Information





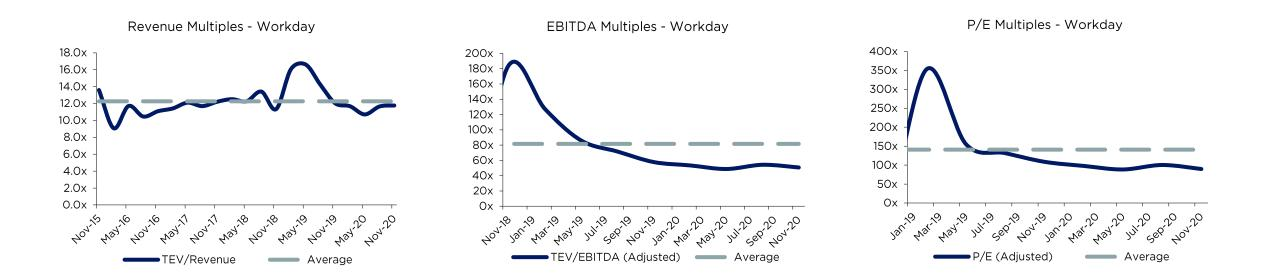
#### Workday

# Workday is a software company that offers human capital management, or HCM, financial management, and business planning solutions.

Known for being a cloud-only software provider, Workday is headquartered in Pleasanton, California. Founded in 2005, Workday now employs over 12,000 employees.







Company Name Date		Deal Synopsis			
Scout (Business/Productivity Software)	09-Dec-19	The company was acquired by Workday (NAS: WDAY) for \$513.49 million on December 9, 2019. The acquisition will help the acquirer to deliver a comprehensive source-to-pay solution to its customers.			



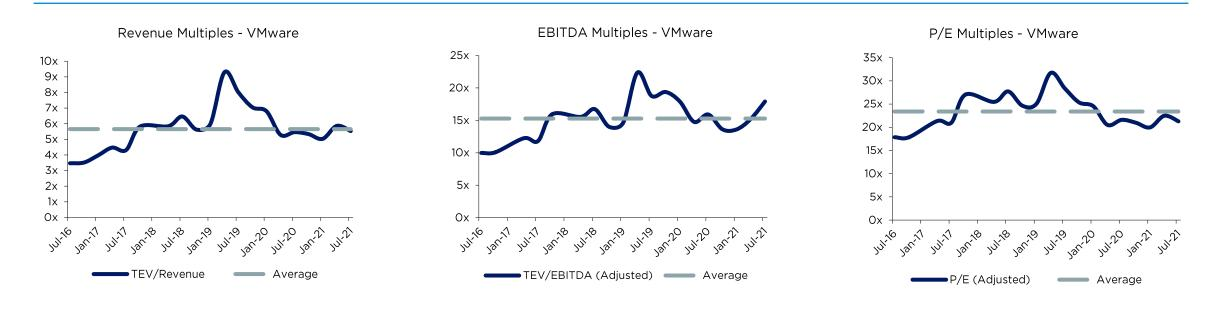
#### VMware

# VMware, a majority-owned subsidiary of Dell, is an industry leader in virtual machines for data center servers and computer desktops.

The software provider operates in the three segments of licenses, maintenance, and professional services. Customers include enterprises utilizing data centers, end-user computing, cloud providers, and software-defined networking. The Palo Alto, California, firm operates and sells on a global scale, with about half its revenue from the United States, through direct sales, distributors, and partnerships.



VMware



Company Name	Date	Deal Synopsis				
SaltStack	13-Oct-20	The company was acquired by VMware (NYS: VMW), a subsidiary of Dell Technologies (NYS: DELL), for \$51 million on October 13, 2020.				

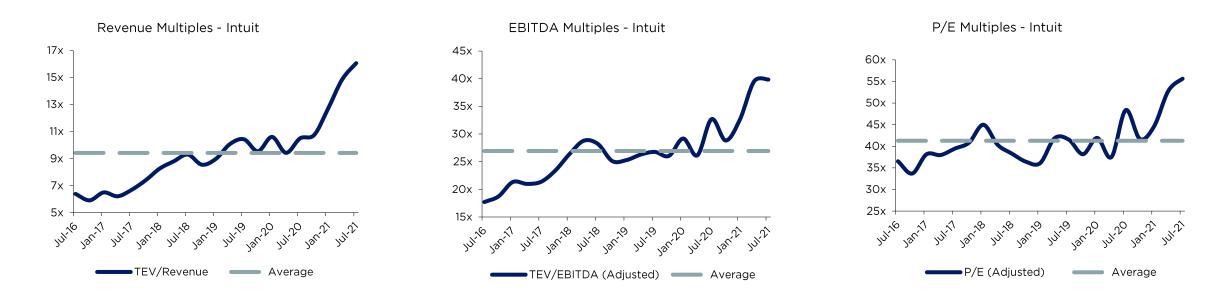


#### Intuit

Intuit is a provider of small-business accounting software (QuickBooks), personal tax solutions (TurboTax), and professional tax offerings (Lacerte).

Founded in the mid-1980s, Intuit controls the majority of U.S. market share for small-business accounting and DIY tax-filing software.





Company Name	Date	Deal Synopsis				
OneSaas	1/6/20	The company was acquired by Intuit (NAS: INTU) for an undisclosed amount on February 2, 2021. The acquisition allows Intuit to help it integrate third-party eCommerce solutions into its QuickBooks platform.				



Intuit

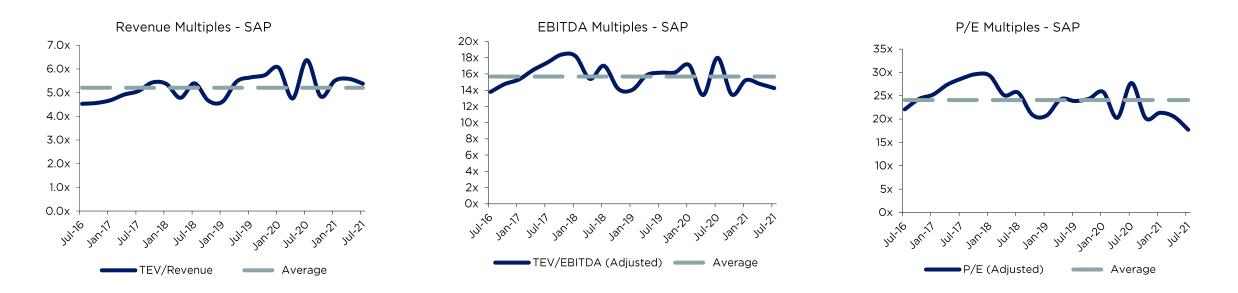
#### SAP

# Founded in 1972 by former IBM employees, SAP provides database technology and enterprise resource planning software to enterprises around the world.

Across more than 180 countries, the company serves 440,000 customers, approximately 80% of which are small to medium-size enterprises.



SAP



Company Name	Date	Deal Synopsis		
Crosschq	09-Mar-21	The company raised \$13.00 million of Series A venture funding in a deal led by Tiger Global Management on March 9, 2021, putting the company's pre-money valuation at \$50 million. Intersect Capital, Slack Fund, SAP, Rocketship, Bessemer Venture Partners, GGV Capital, Klay Thompson, Aaron Gordon, Isaiah Thomas, Khris Middleton, Nolan Arenado, and DK Metcalf also participated in the round. The funds will be used to enhance the company's data analytics that enables companies to track and measure the quality of hire and also use the financing to grow its ML/AI, Go-To-Market and Development teams, expand partnerships and continue its focus on driving diversity in hiring practices		







#### Oracle

### Oracle provides database technology and enterprise resource planning, or ERP, software to enterprises around the world.

Founded in 1977, Oracle pioneered the first commercial SQL-based relational database management system. Today, Oracle has 430,000 customers in 175 countries, supported by its base of 136,000 employees.



Revenue Multiples - Oracle EBITDA Multiples - Oracle P/E Multiples - Oracle 22x 7.5x 14x 7.0x 20x 13x 6.5x 18x 6.0x 12x 5.5x 16x 11x 5.0x 4.5x 10 x 14x 4.0x 9x 12x 3.5x 10x 3.0x 8x JU176 Janil Jan 18 JUI-76 Janil Jul-18 JUI-77 JUI-19 Jan 20 JU1-20 JUI-T Jan 18 Jan 19 JUI-19 Jan 20 JU1.76 Janil JUIN Jan 18 JU1-18 Jan 19 JUI-19 Jan 20 JU1-20 Jan.2 JU1-2 Juli 18 Jani 19 Jan-21 JU1-2 JU1-20 Jan 2 JUI-2 TEV/EBITDA (Adjusted) — Average P/E (Adjusted) Average TEV/Revenue Average 

Company Name	Date	Deal Synopsis	
FarApp	06-Apr-21	The company was acquired by Oracle (NYS: ORCL) for an undisclosed amount on April 6, 2021. The acquisition enable Oracle a more seamless and unified experience for NetSuite customers. The FarApp team will join the Oracle NetSuite Global Business Unit organization.	



#### Oracle

Salesforce.com

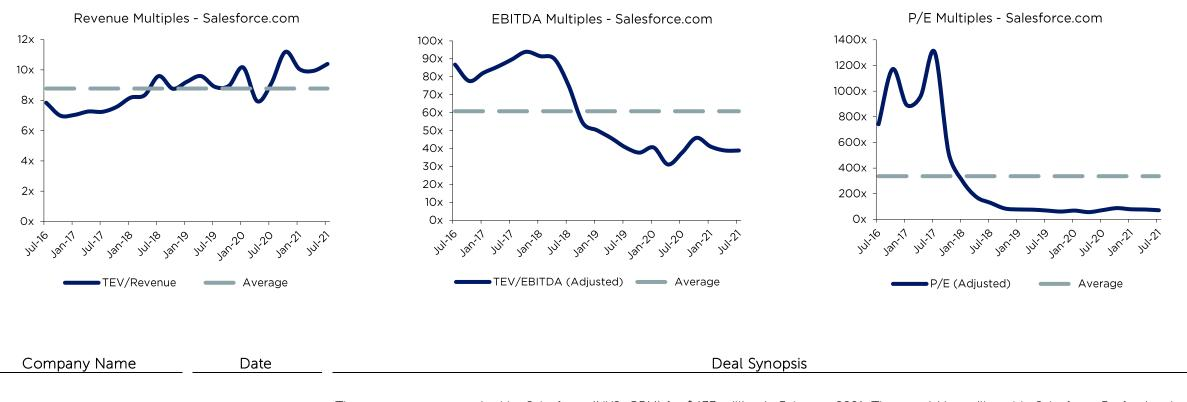
#### Salesforce.com

### Salesforce.com provides enterprise cloud computing solutions, including Sales Cloud, the company's main customer relationship management software-as-a-service product.

Salesforce.com also offers Service Cloud for customer support, Marketing Cloud for digital marketing campaigns, Commerce Cloud as an e-commerce engine, the Salesforce Platform, which allows enterprises to build applications, and other solutions, such as MuleSoft for data integration.



#### Salesforce.com



Acumen Solutions

01-Feb-21

The company was acquired by Salesforce (NYS: CRM) for \$433 million in February 2021. The acquisition will enable Salesforce Professional Services to help industry customers get closer to their clients and constituents through the Customer 360 Platform.



Adobe Systems

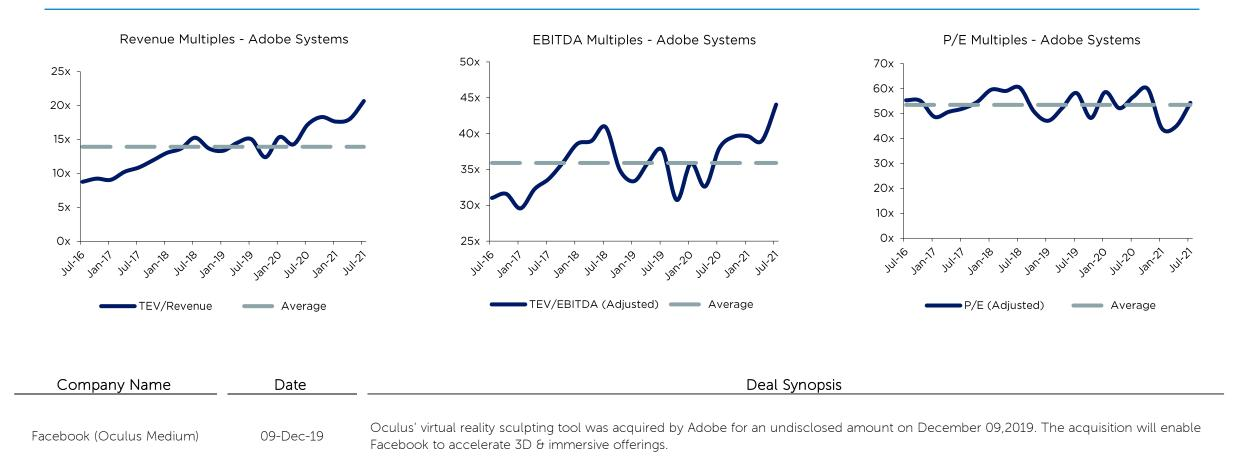
#### Adobe Systems

Adobe provides content creation, document management, and digital marketing and advertising software and services to creative professionals and marketers for creating, managing, delivering, measuring, optimizing and engaging with compelling content multiple operating systems, devices and media.

The company operates with three segments: digital media content creation, digital experience for marketing solutions, and publishing for legacy products (less than 5% of revenue).



#### Adobe Systems







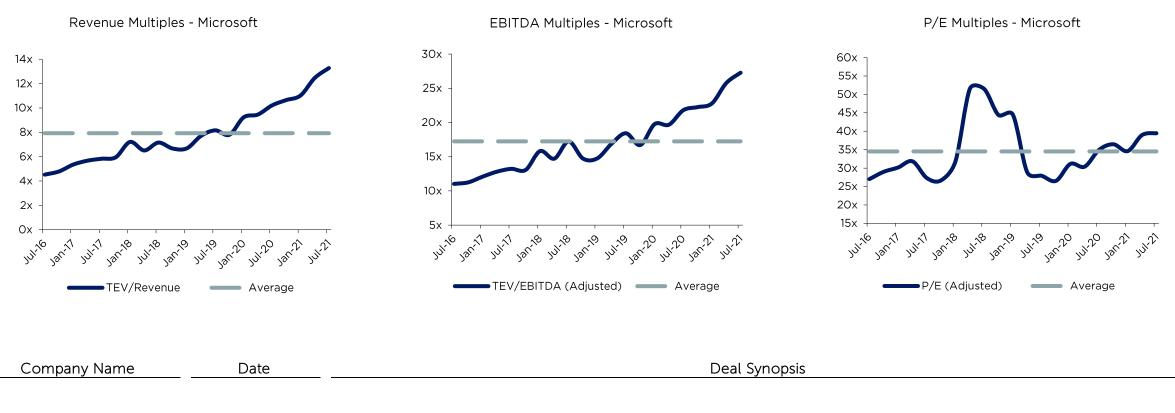
#### Microsoft

# Microsoft develops and licenses consumer and enterprise software.

It is known for its Windows operating systems and Office productivity suite. The company is organized into three equally sized broad segments: productivity and business processes (legacy Microsoft Office, cloud-based Office 365, Exchange, SharePoint, Skype, LinkedIn, Dynamics), intelligence cloud (infrastructure- and platform-as-a-service offerings Azure, Windows Server OS, SQL Server), and more personal computing (Windows Client, Xbox, Bing search, display advertising, and Surface laptops, tablets, and desktops).



Microsoft



Louisiana Technology Park 29-Jun-21 The company received \$262,000 of grant funding from Microsoft on June 29, 2021.



# Contact Info

7MA provides Investment Banking & Advisory Services to the Business Services and Technology Industries globally. We advise on M&A and private capital transactions and provide market assessments and benchmarking.

As a close-knit team with a long history together and a laser focus on our target markets, we help our clients sell their companies, raise capital, grow through acquisitions, and evaluate new markets. Securities offered through 7M Securities LLC.



Leroy Davis, Partner	704.899.5962	leroy@7mileadvisors.com
Tripp Davis, Partner	704.899.5762	tripp@7mileadvisors.com
Andy Johnston, Partner	704.899.5961	andy@7mileadvisors.com
Simon Baitler, Executive Managing Director	310.829.1635	simon.baitler@7mileadvisors.com
John Cooper, Managing Director	704.973.3996	john@7mileadvisors.com
Mark Landry, Managing Director	561.972.0609	mark@7mileadvisors.com
Horacio Yenaropulos, Managing Director	(+) 54.261.4617300	horacio@7mileadvisors.com
Tim Frye, Senior Director	704.973.3994	tim@7mileadvisors.com
Kristina Sergueeva, Director	704.899.5149	kristina@7mileadvisors.com
Ben Garber, Vice President	412.626.7898	ben.garber@7mileadvisors.com
Garth Martin, Vice President	704.973.3997	garth.martin@7mileadvisors.com
Nicholas Prendergast, Vice President	704.973.3995	nicholas@7mileadvisors.com
Sydney Scadden, Vice President	704.973.3998	sydney@7mileadvisors.com
Ariail Barker, Director, Sales & Marketing	704.981.2908	ariail@7mileadvisors.com
Ben Bruggeworth, VP, Business Development	704.365.8859	ben.bruggeworth@7mileadvisors.com
Steve Sypek, VP, Business Development	704.414.8736	Steve.sypek@7mileadvisors.com
Emily Halstenberg, Marketing & Sales Manager	704.409.9912	emily@7mileadvisors.com
Alexis Papa, Marketing & Sales Coordinator	704.414.8732	lexi.papa@7mileadvisors.com
Steve Buffington, Senior Associate	704.960.1828	steve@7mileadvisors.com
Ilia Ulianchuk, Senior Associate	704.414.8743	ilia@7mileadvisors.com
Nic Anderle, Analyst	704.826.7492	nic.anderle@7mileadvisors.com
Adam Alderfer, Analyst	704.644.1917	adam@7mileadvisors.com
Tanner Lange, Analyst	704.672.0611	tanner.lange@7mileadvisors/com
Trent McCauley, Analyst	704.644.1916	trent.mccauley@7mileadvisors.com
Kevin Postigo, Analyst	704.912.4903	Kevin.postigo@7mileadvisors.com
Robin Siegel, Analyst	704.285.8173	robin@7mileadvisors.com
Conor Smith, Analyst	704.855.2134	conor.smith@7mileadvisors.com
Sawyer Willingham, Analyst	704.285.8171	sawyer.willingham@7mileadvisors.com