

Sectorwatch:

Corporate IT Training and Educational Services

June 2021



Corporate IT Training and Educational Services

- 4 Sector Dashboard
- 5 Public Basket Overview
- 6 Public Basket Performance
- 8 Operational Metrics
- 11 Valuation Comparison
- 14 Recent Deals
- 15 Appendix



Overview

7MA provides Investment Banking & Advisory Services to the Business Services and Technology Industries globally.

We advise on M&A and private capital transactions and provide market assessments and benchmarking. As a close-knit team with a long history together and a laser focus on our target markets, we help our clients sell their companies, raise capital, grow through acquisitions, and evaluate new markets.

We publish our sectorwatch, a review of M&A and operational trends in the industries we focus.

DASHBOARD

- Summary metrics on the sector
- Commentary on market momentum by comparing the most recent 12-month performance against the last 3-year averages.

PUBLIC BASKET PERFORMANCE

• Summary valuation and operating metrics for a basket of comparable public companies.

VALUATION COMPARISON

• Graphical, detailed comparison of valuation multiples for the public basket.

RECENT DEALS

• The most recently announced deals in the sector

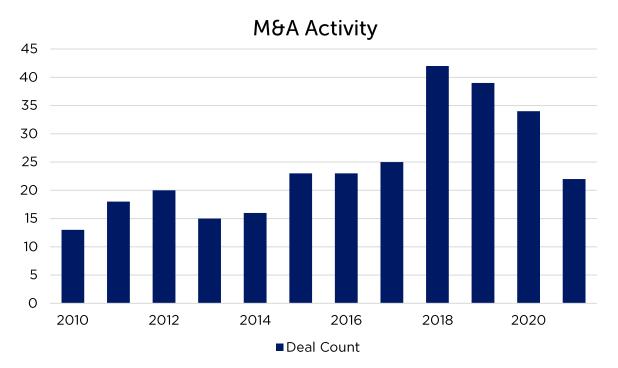


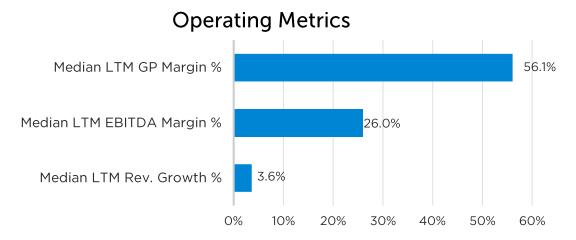
Dashboard

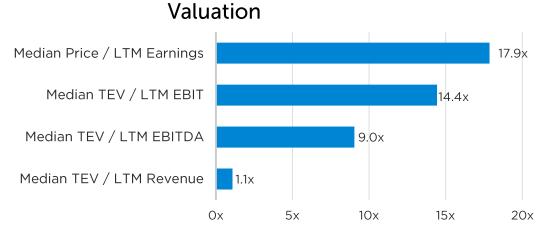
REVENUE GROWTH MOMENTUM



1 - year revenue growth compared to revenue growth average for last 3 years - Current revenue growth rate exceeds the average of the last 3 years by this amount, indicating that market momentum is increasing










Public Basket Overview



North America













Asia



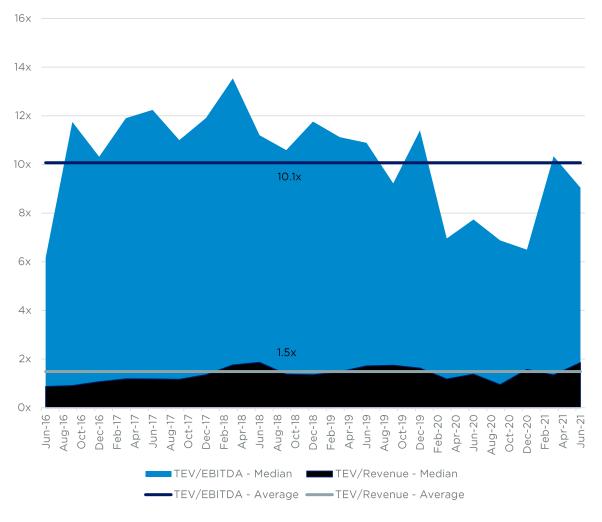
Talent Development Corporation



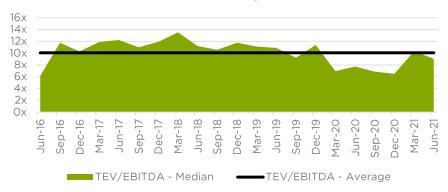
4,075 3,112	312	OEO							\$k
3 112		859	7.0%	58.4%	36.4%	4.7x	13.0x	4,625	186
5,112	946	2,869	-3.5%	-	33.0%	1.1x	3.3x	16,661	172
1,950	200	1,053	3.6%	-	19.0%	1.9x	9.7x	3,679	286
2,552	283	1,092	3.3%	56.1%	26.0%	2.3x	9.0x	4,299	254
219	45	336	16.8%	62.7%	13.4%	0.7x	4.9x	2,940	114
278	22	459	-19.7%	17.7%	4.8%	0.6x	12.7x	4,343	106
273	35	128	6.8%	43.2%	27.4%	2.1x	7.8x	2,600	49
1,780	263	971	2.1%	47.6%	22.8%	1.9x	8.6x	5,592	167
1,950	200	859	3.6%	56.1%	26.0%	1.9x	9.0x	4,299	172
	2,552 219 278 273 1,780	2,552 283 219 45 278 22 273 35 1,780 263	2,552 283 1,092 219 45 336 278 22 459 273 35 128 1,780 263 971	2,552 283 1,092 3.3% 219 45 336 16.8% 278 22 459 -19.7% 273 35 128 6.8% 1,780 263 971 2.1%	2,552 283 1,092 3.3% 56.1% 219 45 336 16.8% 62.7% 278 22 459 -19.7% 17.7% 273 35 128 6.8% 43.2% 1,780 263 971 2.1% 47.6%	2,552 283 1,092 3.3% 56.1% 26.0% 219 45 336 16.8% 62.7% 13.4% 278 22 459 -19.7% 17.7% 4.8% 273 35 128 6.8% 43.2% 27.4% 1,780 263 971 2.1% 47.6% 22.8%	2,552 283 1,092 3.3% 56.1% 26.0% 2.3x 219 45 336 16.8% 62.7% 13.4% 0.7x 278 22 459 -19.7% 17.7% 4.8% 0.6x 273 35 128 6.8% 43.2% 27.4% 2.1x 1,780 263 971 2.1% 47.6% 22.8% 1.9x	2,552 283 1,092 3.3% 56.1% 26.0% 2.3x 9.0x 219 45 336 16.8% 62.7% 13.4% 0.7x 4.9x 278 22 459 -19.7% 17.7% 4.8% 0.6x 12.7x 273 35 128 6.8% 43.2% 27.4% 2.1x 7.8x 1,780 263 971 2.1% 47.6% 22.8% 1.9x 8.6x	2,552 283 1,092 3.3% 56.1% 26.0% 2.3x 9.0x 4,299 219 45 336 16.8% 62.7% 13.4% 0.7x 4.9x 2,940 278 22 459 -19.7% 17.7% 4.8% 0.6x 12.7x 4,343 273 35 128 6.8% 43.2% 27.4% 2.1x 7.8x 2,600 1,780 263 971 2.1% 47.6% 22.8% 1.9x 8.6x 5,592

share price as of 29Jun21

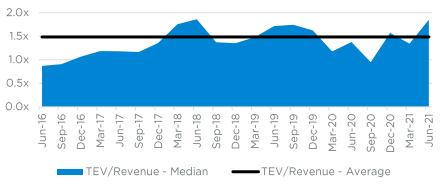




Public EBITDA Multiples over Time



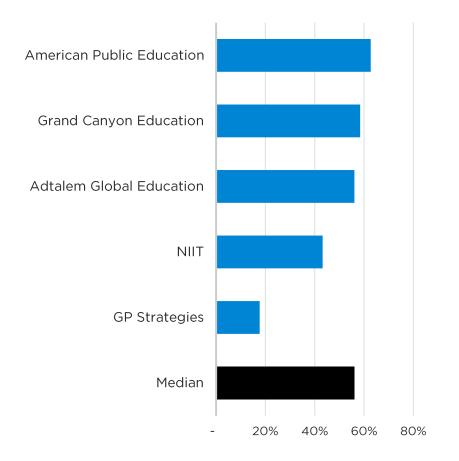
Public Revenue Multiples over Time



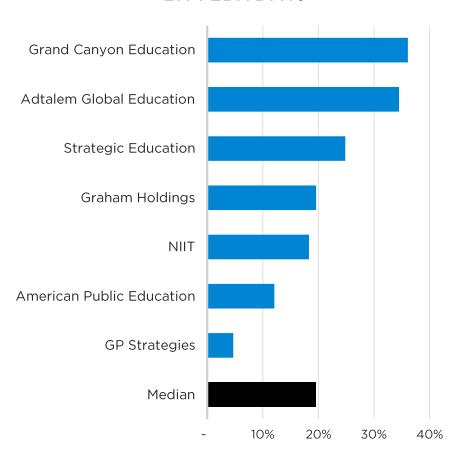


Operational Metrics

LTM Gross Profit Margin %



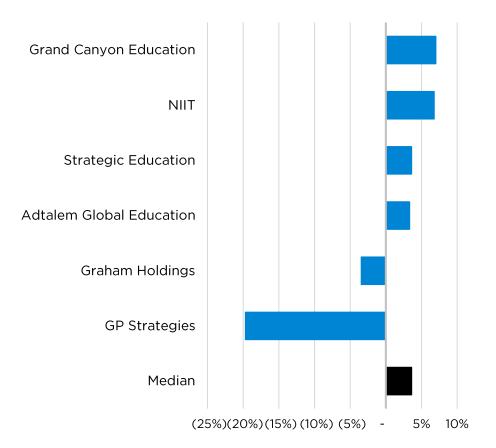
LTM EBITDA %



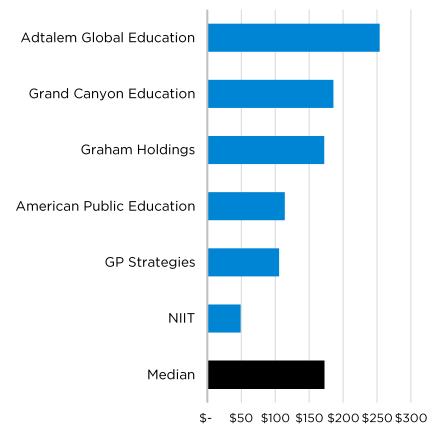


Operational Metrics

LTM Revenue Growth %



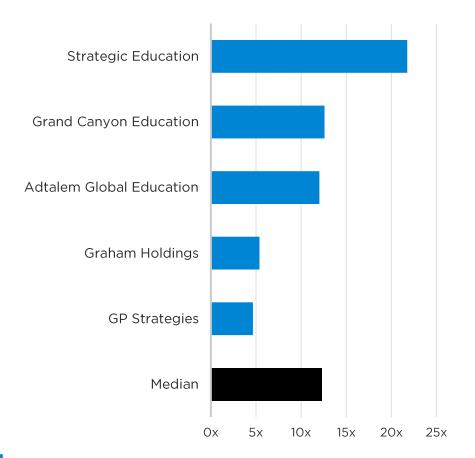
LTM Revenue per Full Time Employee x 000's



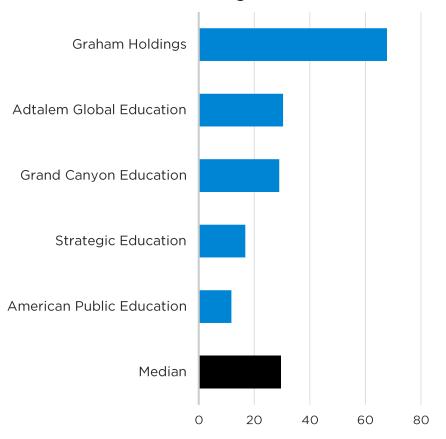


Operational Metrics

Accounts Receivable Turnover



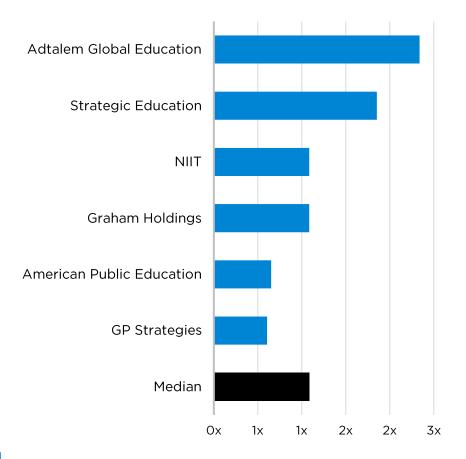
Average Days Sales Outstanding



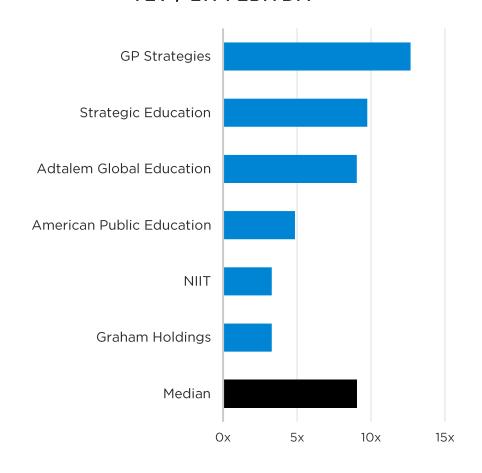


Valuation

TEV / LTM Revenue



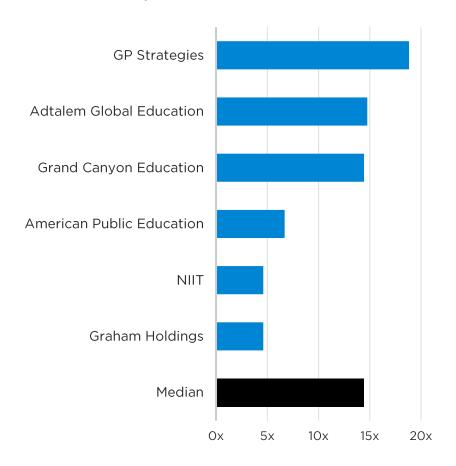
TEV / LTM EBITDA



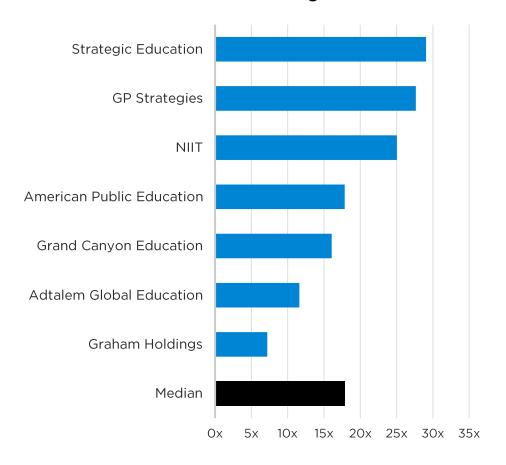


Valuation





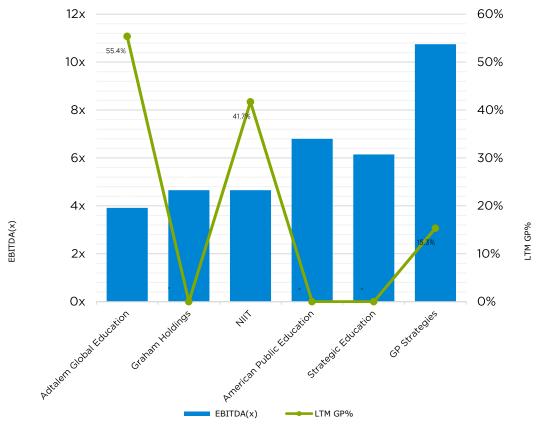
Price / LTM Earnings



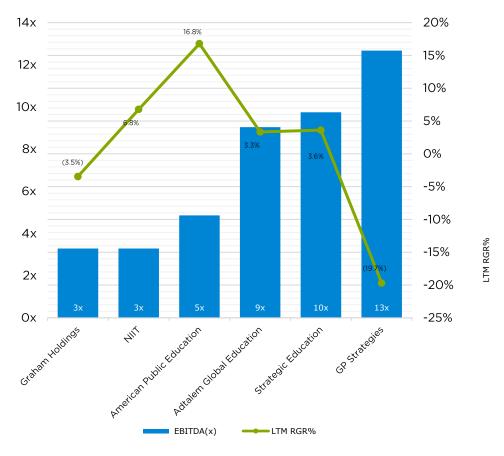


Valuation





Historical Valuation Multiples versus Revenue Growth Rate



EBITDA(x)



Recent Transactions

Date	Target	Buyer / Investors	Total Transaction Amount	Target Revenue	TEV / Revenue	TEV / EBITDA
12-May-21	Gruppo Sigla	Relatech	2.77	-	-	-
03-May-21	Pierian Data	Educate 360	-	-	-	-
16-Apr-21	Rackspace Cloud Academy	Codeup	-	-	-	-
14-Apr-21	3Aside Consultors	Izertis	5.14	-	-	-
31-Mar-21	Jolt Consulting Group	Forcivity	-	-	-	-
10-Mar-21	Kenzie Academy	Southern New Hampshire University Endowment	-	-	-	-
18-Feb-21	Redcage	Apax Partners (France)	-	-	-	-
02-Feb-21	BPLI Holding	Difference Capital Financial, Flow Capital, Serebra Learning	-	-	-	-
12-Jan-21	Next Tech (Educational Software)	Pluralsight	-	-	-	-
20-Nov-20	STARTX	La Home Sweet Company	-	-	-	-
17-Nov-20	MedCerts	Stride (Educational Software)	70.00	-	3.50	-
13-Oct-20	Capensys	Wilson Legal Solutions	-	-	-	-
13-Oct-20	Global Knowledge Training	SkillSoft	233.00	-	1.75	-
13-Oct-20	TCT Computing Group	10Pearls	-	-	-	-
23-Sep-20	Clear Skies Security	Cerberus Cyber Sentinel	-	-	-	-
14-Sep-20	GFN	Amadeus Fire Group	7.11	-	0.25	-
04-Jun-20	Big Nerd Ranch	Projekt202	-	-	-	-
02-Jun-20	CAD Studio	Arkance Systems	-	-	-	-
02-Jun-20	Cutter Consortium	Arthur D. Little (France)	-	-	-	-
02-Jun-20	WhiteQuest	Assystem	-	-	-	-
19-May-20	Entangled Group	Guild Education	150.00	-	-	-
18-May-20	Vantage Education	#VALUE!	-	-	-	-
14-May-20	Inviacom	GI Partners	-	-	-	-





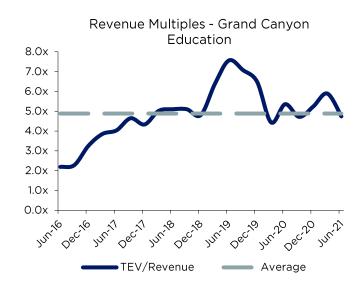
Grand Canyon Education

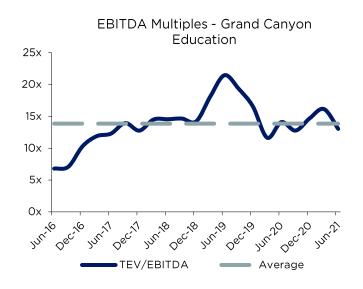
Grand Canyon Education Inc is an American forprofit educational company that operates a private university in Phoenix, Arizona, as well as online educational programs.

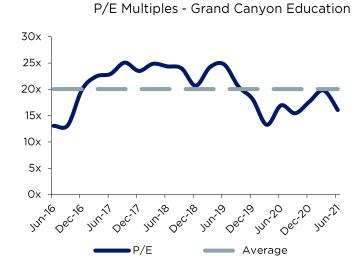
The company offers undergraduate and postgraduate degree programs, including business, education, nursing and health, and liberal arts. Grand Canyon Education's on-campus program enrolls approximately 15,000 students, while its online program enrolls over 50,000 students. The university's undergraduate programs enroll approximately 60% of its overall student base and is the largest revenue driver for the company.



Grand Canyon Education







Company Name	Date	Deal Synopsis
Company Name	Date	Deat Syriopsis

Orbis Education Services

22-Jan-19

The company was acquired by Grand Canyon Education (Nasdaq: LOPE) for \$361.2 million on January 22, 2019. The acquisition combines the strengths of two of the nation's most innovative service providers in higher education in an effort to align their expertise and better address a nationwide shortage in licensed healthcare professionals.

Zenjoi

14-Apr-17

The company received \$1,000 of grant funding from Grand Canyon Education as a part of its 2017 Canyon Challenge on April 14, 2017.



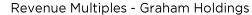
Graham Holdings

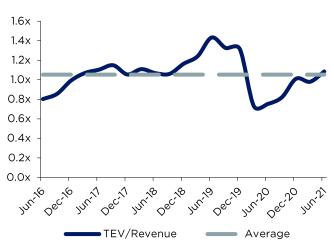
Graham Holdings Co.

is a diversified education and media company made up of subsidiaries. Firm operations include educational services; television broadcasting; online, print, and local news; home health and hospice care; and manufacturing. The company's six segments are Kaplan International, Kaplan Higher Education, Kaplan Test Preparation, Kaplan Professional (U.S.), Television Broadcasting, and Other Activities (including home health, hospice services, and manufacturing). The majority of revenue comes from the Kaplan International segment, which includes higher education, test preparation, language instruction, and professional training. A large portion of company revenue also comes from the television broadcasting segment through advertising.

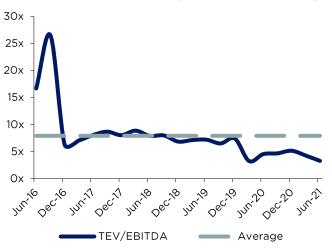


Graham Holdings

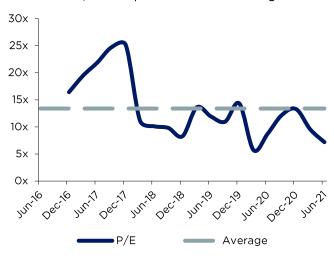




EBITDA Multiples - Graham Holdings



P/E Multiples - Graham Holdings



Company Name Date

Leaf Group 05-Apr-21

Deal Synopsis

The company reached a definitive agreement to be acquired by Graham Holdings (NYS: GHC) for \$323 million on April 5, 2021. The transaction is valued at r \$323 million and it is a in an all-cash transaction where Graham Holdings will acquire all of the outstanding shares of common stock for \$8.50 per share. The acquisition will allow the company add additional resources and expertise that will further grow the reach of its young brands and innovate for its customers, creators and audiences.

Podsights 23-Mar-21

The company raised \$4 million of venture funding in a deal led by Newark Venture Partners on March 23, 2021, putting the company's premoney valuation at \$10 million. Bertelsmann Digital Media Investments, Graham Holdings, Aglaé Ventures, Greycroft, Betaworks Ventures, and Supernode Global also participated in the round. The funds will be used towards new products and people.



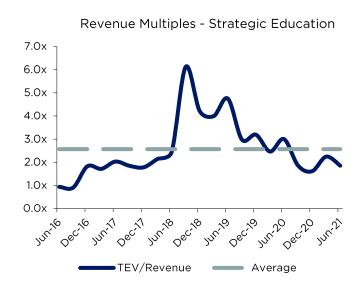
Strategic Education

Strategic Education Inc is engaged in providing educational services.

It offers flexible and affordable associate, bachelor's, master's, and doctoral programs. Strategic Education provides courses in the eastern United States. The group operates through segments namely: Strayer University Segment, Capella University Segment, and Australia/New Zealand Segment.

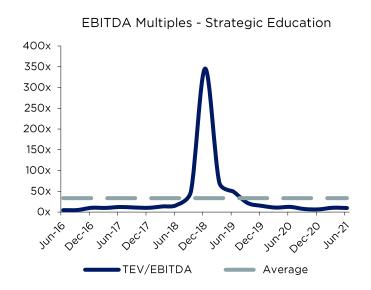


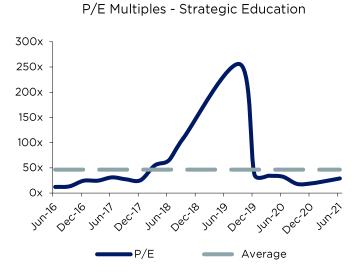
Strategic Education



05-Nov-20

05-Nov-20





Company Name	Date	Deal Synopsis
		The company a subsidiary of Laureate Education, was acquired by Strategic E

The company, a subsidiary of Laureate Education, was acquired by Strategic Education (NAS: STRA) on November 5, 2020 for an undisclosed sum. The transaction is a part of a deal where Strategic Education (NAS: STRA) acquired the company, Torrens University Australia and Think Education for \$642.7 million.

The company was acquired by Strategic Education (NAS: STRA) on November 5, 2020 for an undisclosed sum. The transaction is a part of a deal where Strategic Education (NAS: STRA) acquired the company, Torrens University Australia and Media Design School for \$642.7 million.



Media Design School

Think Education

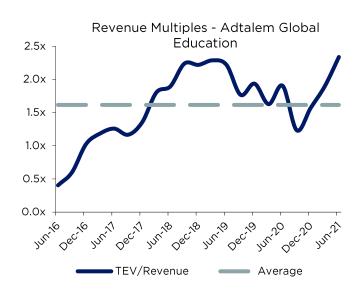
Adtalem Global Education

Adtalem Global Education Inc is an American forprofit educational company that operates various university and educational programs.

The company runs eight colleges and universities that specialize in business, medicine, education, and nursing degree programs. DeVry Education Group has over 90 campuses as well as online courses that offer associate, bachelor, and postgraduate degrees. Enrollment in its business colleges represents almost half of overall student enrollment, followed by technology and healthcare. The company derives the majority of its revenue from student enrollment fees using federal financial aid programs such as Pell Fund grants.

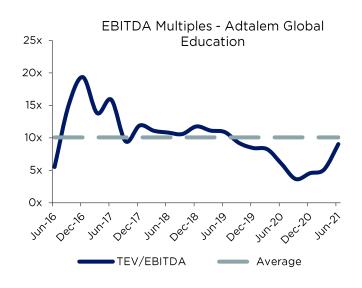


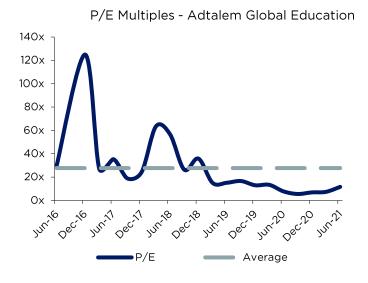
Adtalem Global Education



Data

31-May-19





The company, a subsidiary of Laureate, reached a definitive agreement to be acquired by Adtalem Global Education (NYS: ATGE) for \$1	Company Name	Date	Deat Synopsis
Walden University 11-Sep-20 billion on September 11, 2020. The acquisition is expected to provide significant potential for growth and margin expansion through ne expanded offerings as well as revenue and cost synergies.	Walden University 1	11-Sep-20	The company, a subsidiary of Laureate, reached a definitive agreement to be acquired by Adtalem Global Education (NYS: ATGE) for \$1.48 billion on September 11, 2020. The acquisition is expected to provide significant potential for growth and margin expansion through new and expanded offerings as well as revenue and cost synergies.



Camanany Nama

OnCourse Learning

The company, a subsidiary of Bertelsmann, was acquired by Adtalem Global Education (NYS: ATGE) for \$118.4 million on May 31, 2019. The acquisition furthers Adtalem's growth strategy into financial services.

Dool Cymanaia

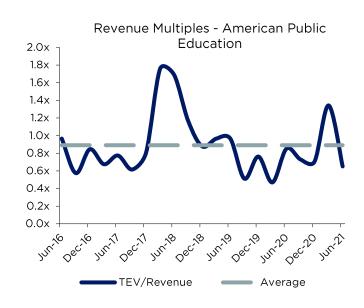
American Public Education

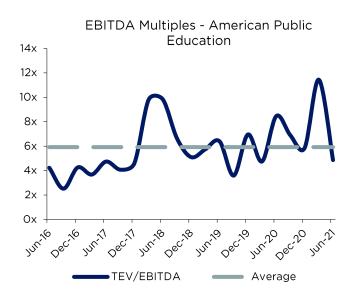
American Public Education Inc provides online and on-campus post-secondary education including various undergraduate and graduate degree programs.

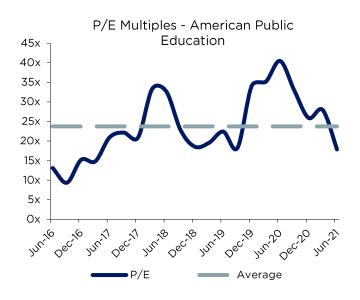
The fields of study include business administration, health science, technology, criminal justice, education, liberal arts, national security, military studies, intelligence, and homeland security. There are two reporting segments: American Public Education segment which is the key revenue generator; and Hondros College of Nursing segment. The revenue is generated from net course registrations and enrollment, tuition rate, net tuition, and other fees.



American Public Education







Company Name	Date	Deal Synopsis

Rasmussen College 28-Oct-20

The company reached a definitive agreement to be acquired by American Public Education (NAS: APEI) for \$329 million on October 28, 2020. The transaction price consists of \$300 million in cash plus \$29 million in preferred shares, which represents the value of expected tax step-up benefits.

Mentorpro 01-Sep-18

The company was awarded \$20,000 of prize money from American Public Education as part of the Milken-Penn Education GSE Business Plan Competition in September 2018.



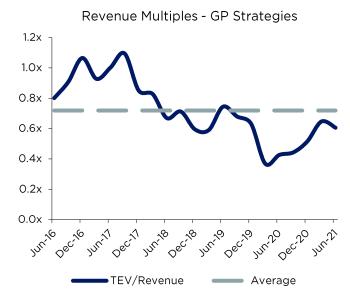
GP Strategies

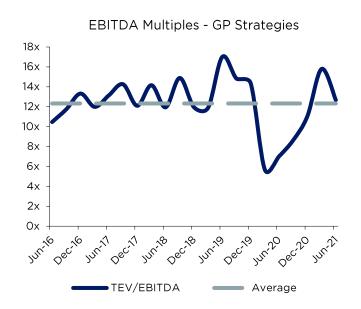
GP Strategies Corp provides training, e-Learning solutions, management consulting, and engineering services.

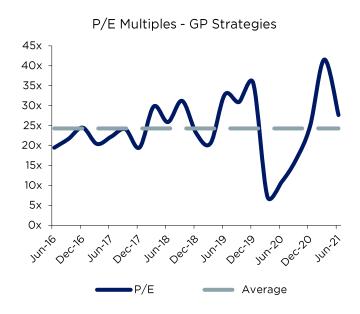
The company serves companies in the automotive, financial services and insurance, steel, oil and gas, power, chemical, electronics and technology, manufacturing, software, retail, healthcare, education, and food and beverage industries, as well as government agencies. Its training offerings include content and curriculum development, e-Learning, learning and training outsourcing, and documentation development.



GP Strategies







Company Name D	Date Deal Synopsis
----------------	--------------------

TTi Global 30-Nov-18

The company was acquired by GP Strategies (NYS: GPX) for \$14.195 million on November 30, 2018. This acquisition enhances GP Strategies' service offerings and customer base in the automotive industry, adding service training and multiple new markets, customer relationships and capabilities.

IC Axon 01-May-18

The company was acquired by GP Strategies (NYS: GPX) for \$31.44 million on May 1, 2018. The acquisition will strengthen GP Strategies' ability to deliver comprehensive sales training and digital learning services to its diverse global pharmaceutical customer base. In addition, the purchase agreement requires up to an additional \$0.905 million of consideration, contingent upon the achievement of an earnings target during a twelve-month period subsequent to the closing of the acquisition.





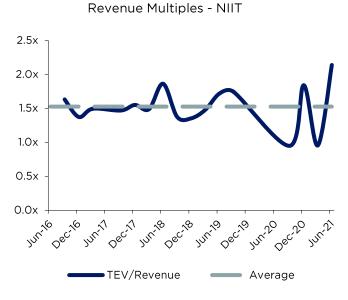
NIIT

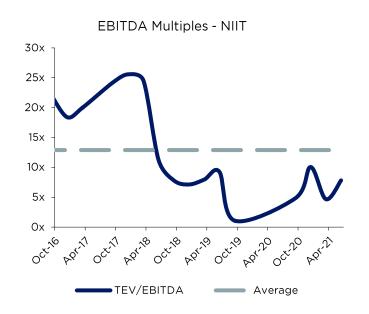
NIIT Ltd provides multi-disciplinary learning management and training delivery solutions to corporations, institutions, and individuals globally.

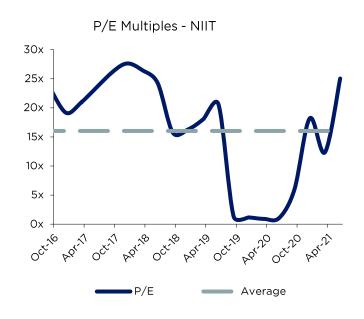
Its business is divided into Corporate learning group, Skills and Careers group, and School learning group. The activities of these divisions include training outsourcing to companies in North America and Europe, courses related to IT, BFSI, KPO, management education, multi-vocational skills, digital media marketing, professional life skills, teaching and education to schools in India. It derives key revenue from offering services to corporate learning group.











|--|

Ilimi 27-Sep-16

The company was acquired by NIIT (NSE: NIITLTD) for an undisclosed amount on September 27, 2016. At the time of the transaction, NIIT (NSE: NIITLTD) was backed by Orient Global. Perceptron's acquisition builds on NIIT's strategic focus for a leadership role in the Digital Learning world.

Deal Synopsis

Element K 28-Jul-06

The company was acquired by NIIT (BSE:500304) for \$40 million on July 28, 2006.



Contact Info

7MA provides Investment Banking & Advisory Services to the Business Services and Technology Industries globally. We advise on M&A and private capital transactions and provide market assessments and benchmarking.

As a close-knit team with a long history together and a laser focus on our target markets, we help our clients sell their companies, raise capital, grow through acquisitions, and evaluate new markets. Securities offered through 7M Securities LLC.



Tripp Davis, Partner704.899.5762tripp@7mileadvisors.comAndy Johnston, Partner704.899.5961andy@7mileadvisors.com	
Andy Johnston Partner 704 800 5061 andy@7mileadvisors.com	
And Johnston, Farther 704.099.3901 and @/finicadvisors.com	
Simon Baitler, Executive Managing Director 310.829.1635 simon.baitler@7mileadvisors.com	
John Cooper, Managing Director 704.973.3996 john@7mileadvisors.com	
Mark Landry, Managing Director 561.972.0609 mark@7mileadvisors.com	
Horacio Yenaropulos, Managing Director (+) 54.261.4617300 horacio@7mileadvisors.com	
Tim Frye, Senior Director 704.973.3994 tim@7mileadvisors.com	
Kristina Sergueeva, Director 704.899.5149 kristina@7mileadvisors.com	
Ben Garber, Vice President412.626.7898ben.garber@7mileadvisors.com	
Garth Martin, Vice President 704.973.3997 garth.martin@7mileadvisors.com	
Nicholas Prendergast, Vice President 704.973.3995 nicholas@7mileadvisors.com	
Sydney Scadden, Vice President 704.973.3998 sydney@7mileadvisors.com	
Ariail Barker, Director, Sales & Marketing 704.981.2908 ariail@7mileadvisors.com	
Ben Bruggeworth, VP, Business Development 704.365.8859 ben.bruggeworth@7mileadvisors.com	
Steve Sypek, VP, Business Development704.414.8736Steve.sypek@7mileadvisors.com	
Emily Halstenberg, Marketing & Sales Manager 704.409.9912 emily@7mileadvisors.com	
Alexis Papa, Marketing & Sales Coordinator 704.414.8732 lexi.papa@7mileadvisors.com	
Steve Buffington, Senior Associate 704.960.1828 steve@7mileadvisors.com	
Ilia Ulianchuk, Senior Associate 704.414.8743 ilia@7mileadvisors.com	
Nic Anderle, Analyst 704.826.7492 nic.anderle@7mileadvisors.com	
Adam Alderfer, Analyst 704.644.1917 adam@7mileadvisors.com	
Tanner Lange, Analyst704.672.0611tanner.lange@7mileadvisors/com	
Trent McCauley, Analyst 704.644.1916 trent.mccauley@7mileadvisors.com	
Kevin Postigo, Analyst704.912.4903Kevin.postigo@7mileadvisors.com	
Robin Siegel, Analyst 704.285.8173 robin@7mileadvisors.com	
Conor Smith, Analyst 704.855.2134 conor.smith@7mileadvisors.com	
	m