7 Mile Advisors



Sectorwatch: Software Engineering

February 2021



Software Engineering

- 4 Sector Dashboard
- 5 Public Basket Overview
- 6 Public Basket Performance
- 8 Operational Metrics
- **11** Vacation Comparison
- 14 Recent Deals
- 15 Appendix



7 Mile Advisors appreciates the opportunity to present this confidential information to the Company. This document is meant to be delivered only in conjunction with a verbal presentation, and is not authorized for distribution. Please see the Confidentiality Notice & Disclaimer at the end of the document. All data cited in this document was believed to be accurate at the time of authorship and came from publicly available sources. Neither 7 Mile Advisors nor 7M Securities make warranties or representations as to the accuracy or completeness of third-party data contained herein. This document should be treated as confidential and for the use of the intended recipient only. Please notify 7 Mile Advisors if it was distributed in error.

Overview

7MA provides Investment Banking & Advisory Services to the Business Services and Technology Industries globally.

We advise on M&A and private capital transactions and provide market assessments and benchmarking. As a close-knit team with a long history together and a laser focus on our target markets, we help our clients sell their companies, raise capital, grow through acquisitions, and evaluate new markets.

We publish our sectorwatch, a review of M&A and operational trends in the industries we focus.

DASHBOARD

- Summary metrics on the sector
- Commentary on market momentum by comparing the most recent 12-month performance against the last 3-year averages.

PUBLIC BASKET PERFORMANCE

• Summary valuation and operating metrics for a basket of comparable public companies.

VALUATION COMPARISON

• Graphical, detailed comparison of valuation multiples for the public basket.

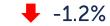
RECENT DEALS

• The most recently announced deals in the sector





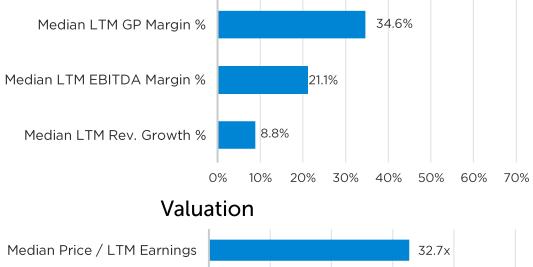
REVENUE GROWTH MOMENTUM



1 - year revenue growth compared to revenue growth average for last 3 years - Current revenue growth rate is less than the average of the last 3 years, indicating that the market may be flattening or declining

M&A Activity ■ Deal Count

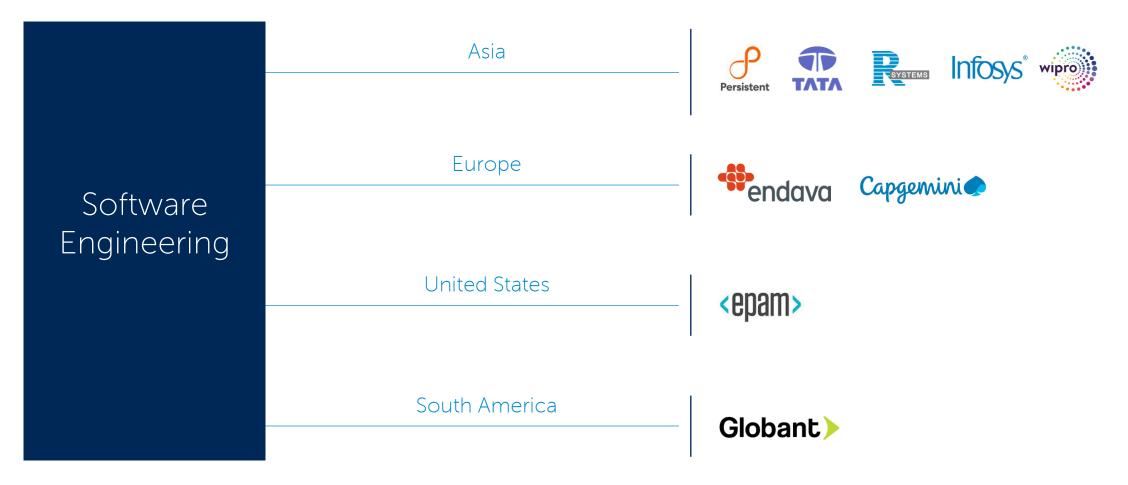
Operating Metrics







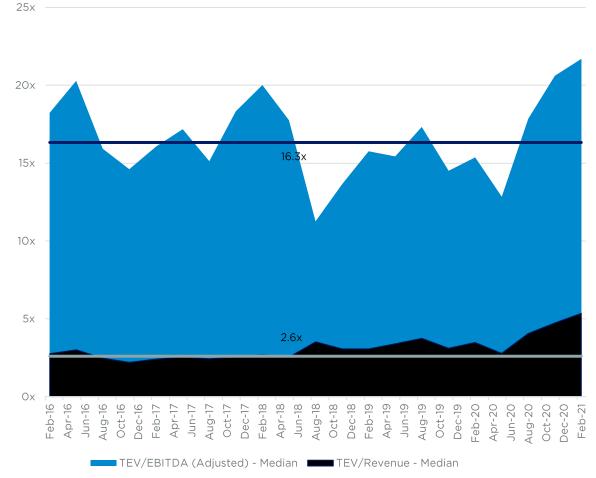
Public Basket Overview



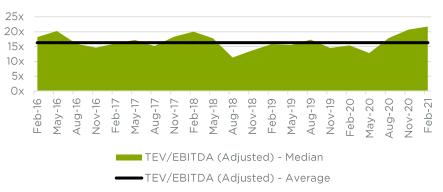


Company	TEV \$m	LTM EBITDA \$m	LTM Rev \$m	Rev Growth YoY	GP %	EBITDA %	TEV / Rev X	TEV / EBITDA X	# FTEs	Rev / FTE \$k
Tata Consultancy Services	140,480	6,004	21,577	3.5%	42.8%	27.8%	6.5x	23.4x	453,540	48
Capgemini	34,110	2,579	16,256	7.0%	26.6%	15.9%	2.1x	13.2x	265,073	61
Infosys	70,288	3,826	13,145	4.0%	34.6%	29.1%	5.3x	18.4x	242,371	54
Wipro	25,905	1,782	8,260	1.8%	30.4%	21.6%	3.1x	14.5x	180,000	46
EPAM Systems	19,873	557	2,569	18.6%	34.7%	21.7%	7.7x	35.7x	36,739	70
Globant	8,308	117	766	24.5%	37.2%	15.2%	10.8x	71.3x	12,333	62
Persistent Systems	1,561	86	538	15.3%	-	15.9%	2.9x	18.2x	10,632	51
Endava	5,329	104	491	20.5%	34.7%	21.1%	10.9x	51.3x	6,624	74
R Systems International	144	17	118	8.8%	30.5%	14.5%	1.2x	8.4x	1,994	59
Average	34,000	1,674	7,080	11.5%	33.9%	20.3%	5.6x	28.3x	134,367	58
Median	19,873	557	2,569	8.8%	34.6%	21.1%	5.3x	18.4x	36,739	59
share price as of 26Feb21				-	-	-			-	-

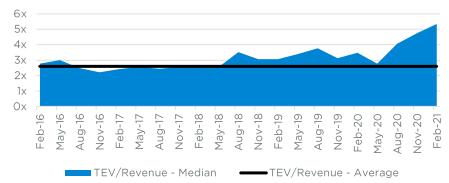








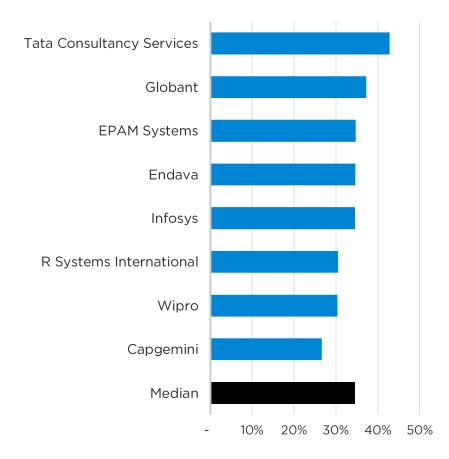
Public Revenue Multiples over Time



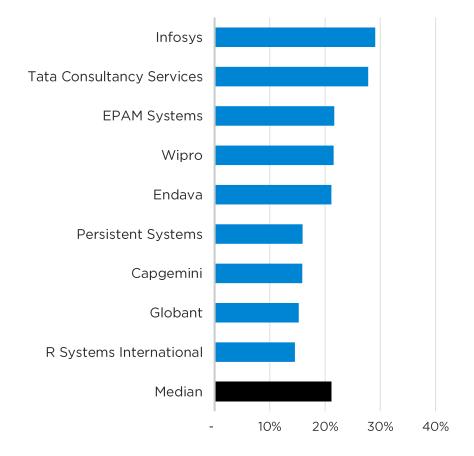


Operational Metrics

LTM Gross Profit Margin %



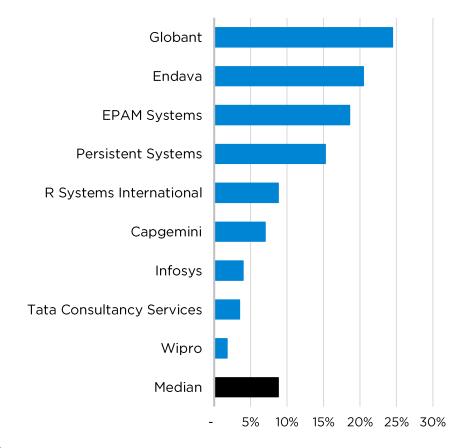
LTM EBITDA %



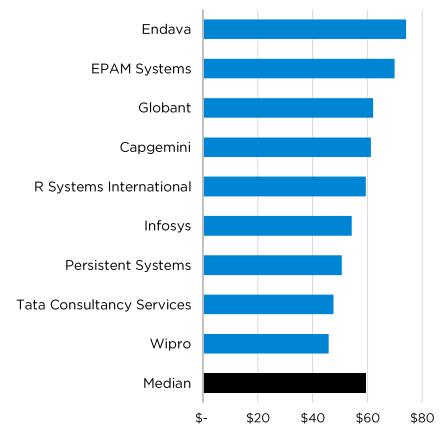


Operational Metrics

LTM Revenue Growth %



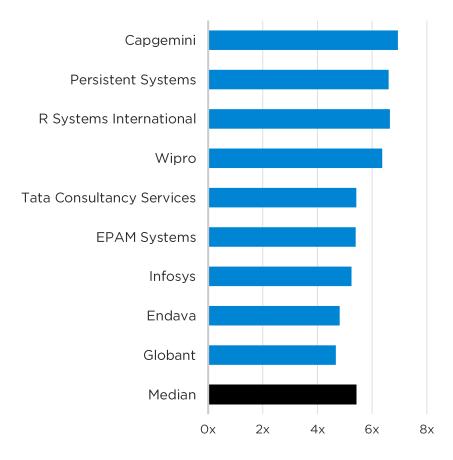
LTM Revenue per Full Time Employee x 000's



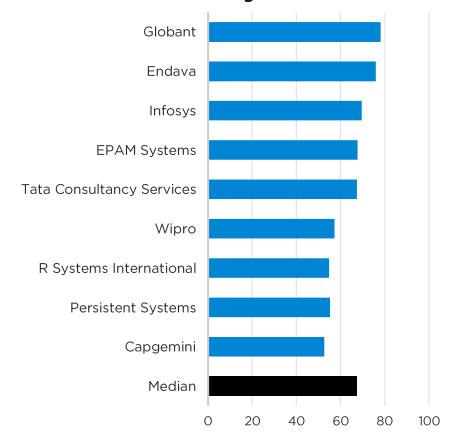


Operational Metrics

Accounts Receivable Turnover

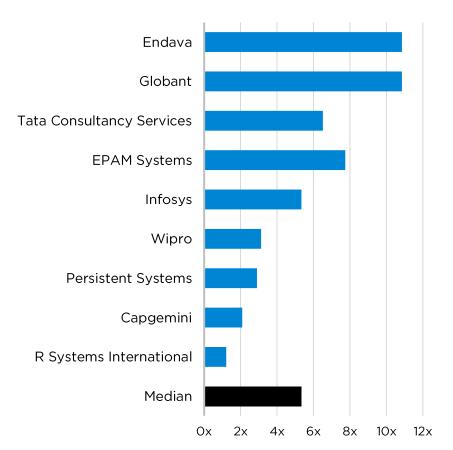


Average Days Sales Outstanding



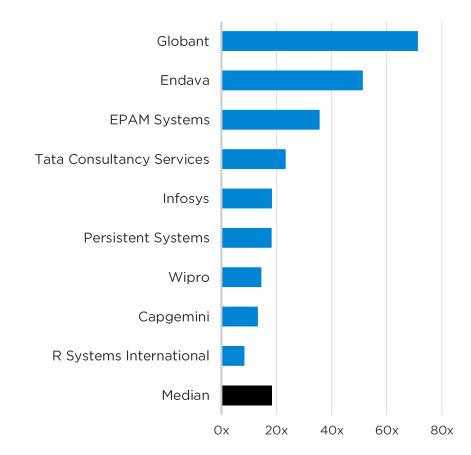


Valuation



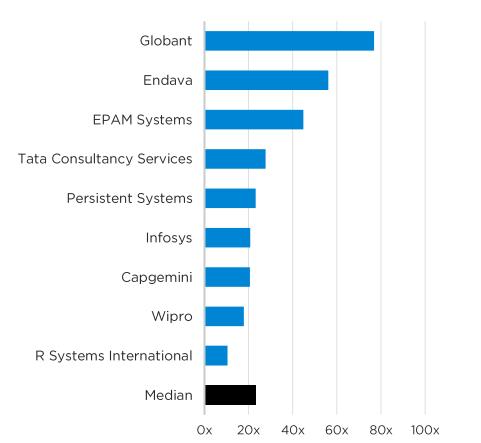
TEV / LTM Revenue

TEV / LTM EBITDA

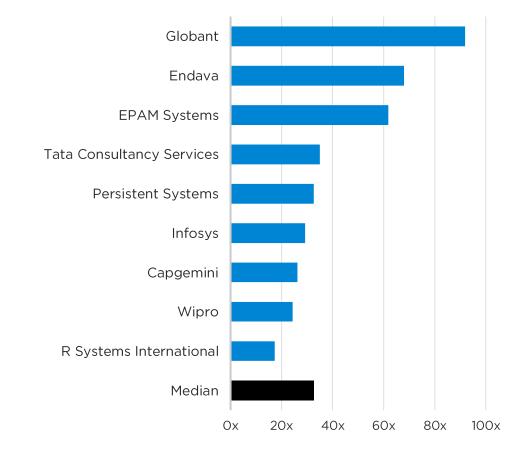




Valuation



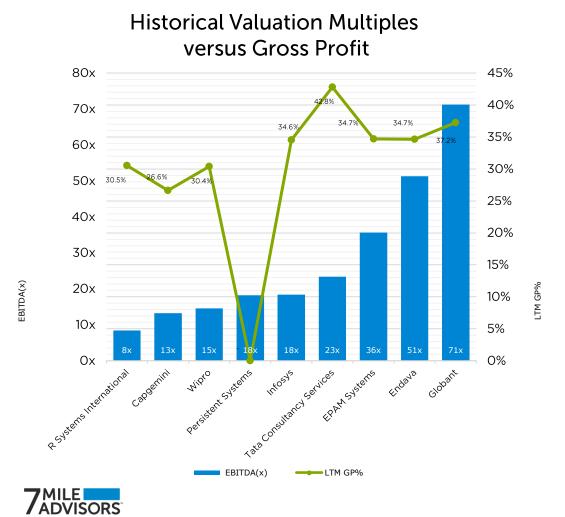
TEV / LTM EBIT



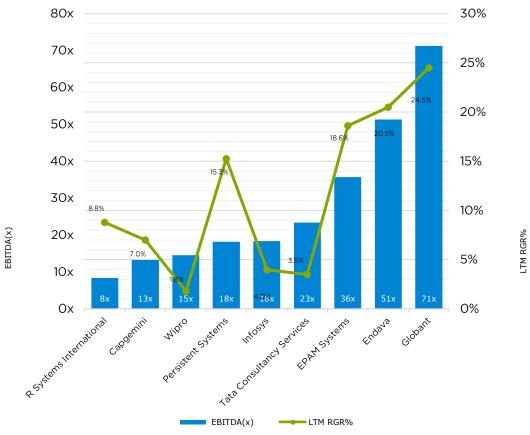
Price / LTM Earnings



Valuation



Historical Valuation Multiples versus Revenue Growth Rate



13

Recent Transactions

Date	Target	Buyer / Investor	Total Transaction Value	Target Revenue	TEV / Revenue	TEV / EBITDA
22-Feb-21	Dapasoft	Calian Group	65.18	-	-	-
18-Feb-21	Redcage	Apax Partners (France)	-	-	-	-
08-Feb-21	Polidea	Snowflake	-	-	-	-
01-Feb-21	Insiso	STC Global	-	-	-	-
01-Feb-21	Tiger Innovations	General Atomics	-	-	-	-
28-Jan-21	Macadamian Technologies	Blue Venture Fund	-	-	-	-
27-Jan-21	SourceStrike	Republix	-	-	-	-
28-Dec-20	Open Web	3d investors	-	-	-	-
20-Jan-21	Innosabi	Eurazeo	-	-	-	-
13-Jan-21	Hubstor (Application Software)	ACE & Company	-	-	-	-
07-Jan-21	TekPartners	Etteplan	-	-	-	-
04-Jan-21	AMBR Detroit	Fusionary Media	-	-	-	-
11-Dec-20	Daresay	Adelis Equity Partners	-	-	-	-
10-Dec-20	DoProcess	Dye & Durham	530.00	-	-	-
10-Dec-20	Waavi	pfsGROUP	-	-	-	-
07-Dec-20	Fresche Solutions	American Pacific Group	-	-	-	-
03-Dec-20	Codelynx	Mobile Communications America	-	-	-	-
01-Dec-20	Make Helsinki	Fondo Italiano d'Investimento	-	-	-	-
30-Nov-20	Maestral Solutions	Olympia Capital Partners	-	-	-	-
24-Nov-20	Accesa IT Consulting	Ratiodata	-	-	-	-
24-Nov-20	Under Development Office	Zitec	-	0.12	-	-
16-Nov-20	Mutually Human	Century Technology Group	-	-	-	-
09-Nov-20	Microsky	Arribatec	0.54	-	0.27	5.08
05-Nov-20	Aplana Group (Software Development Outsourcing Business)	Da Vinci Capital Management	-	-	-	-
04-Nov-20	Linkware	AE Industrial Partners	-	-	-	-
27-Oct-20	Servant Systems	ServiceTitan	-	-	-	-
08-Oct-20	RailcarRx	Accel-KKR	-	-	-	-
02-Oct-20	Miles Data Technologies	Sole Source Capital	-	-	-	-
01-Oct-20	GuestStream	TravelNet Solutions	-	-	-	-



Software Engineering - February 2021

Appendix

Public Basket Contact Information



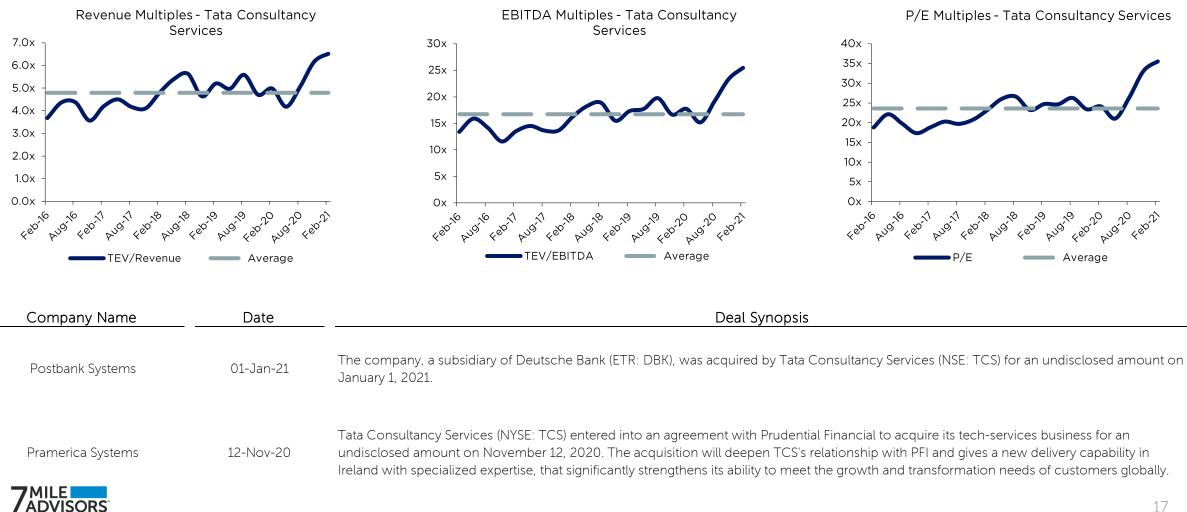
Tata Consultancy Services

Tata Consultancy Services Ltd is India's largest IT services provider.

The company was founded in 1968 and has its headquarters in Mumbai. The firm provides end-to-end IT and consulting services across the globe and has over 200 offices in 50 countries and 183 solution centers in 19 countries. The company employs over 430,000 staff, which makes it one of the largest IT employers in the world. TCS derives a significant portion of its revenue from the North American market and the banking, financial services, and insurance industry.



Tata Consultancy Services





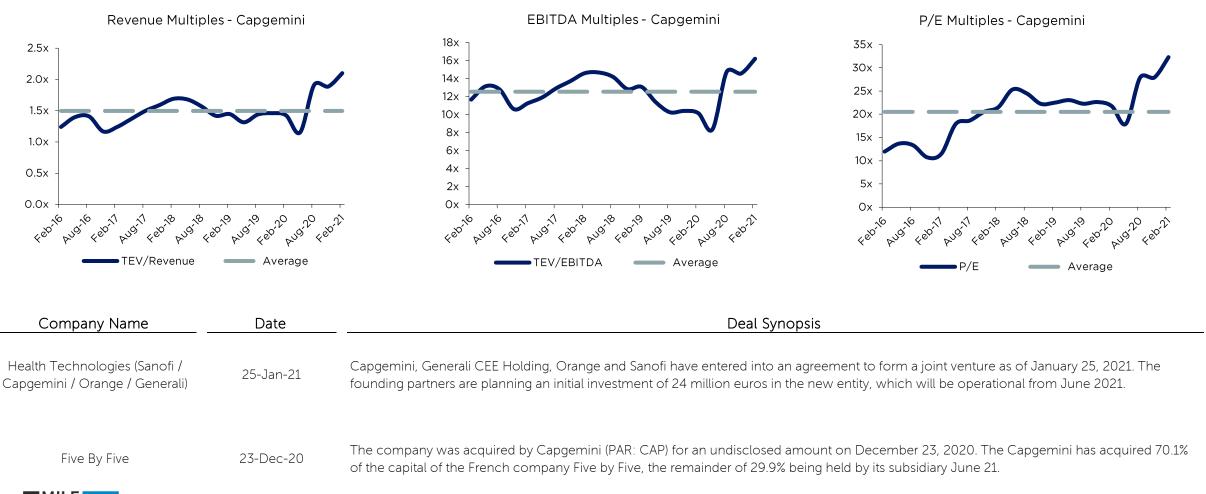
Capgemini

Capgemini is a French IT services company with a global presence.

The firm has over 450 offices globally, with more than half of its employees based in India. Capgemini provides services related to IT consulting, infrastructure management, and business process outsourcing.



Capgemini







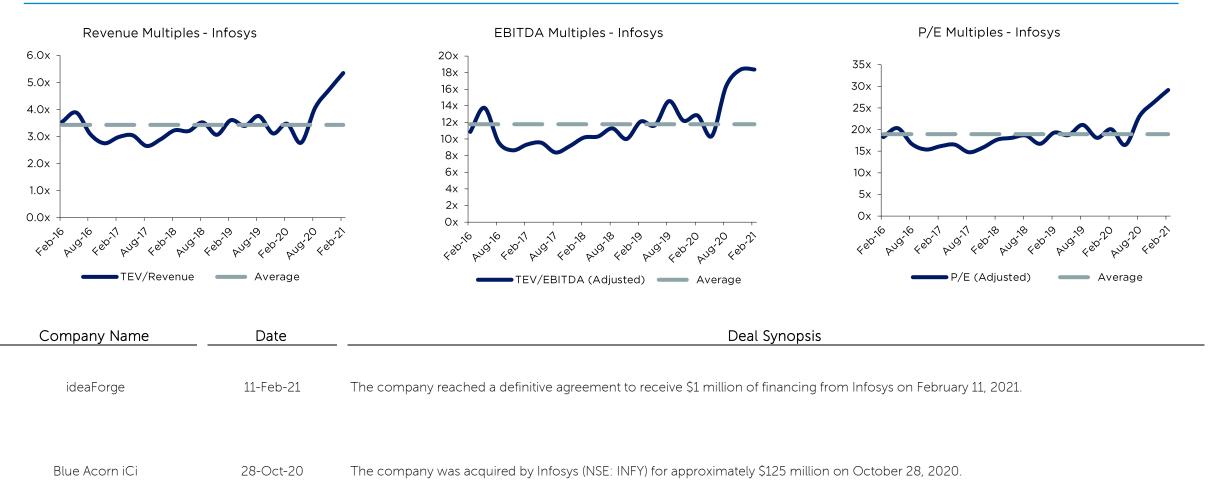
Infosys

Infosys is a global provider of consulting and IT services.

The company was founded in 1981, employs more than 200,000 staff, and serves clients in over 40 countries. Infosys provides myriad services, including business process outsourcing, IT outsourcing, consulting and systems integration, among many others. The firm serves more than 20 industries ranging from financial services and healthcare to manufacturing and consumer packaged retail.



Infosys





Wipro

Established in 1945, Wipro has grown to become one of the world's largest IT services vendors, providing services such as systems integration, IT outsourcing, business process outsourcing, and consulting, among others.

The firm employs more than 170,000 staff, operates in more than 50 countries, and serves six primary business segments composed of 27 industry verticals.



Revenue Multiples - Wipro EBITDA Multiples - Wipro P/E Multiples - Wipro 16 x 3.5x 30x 14x 3.0x 25x 12x 2.5x 10x 20x 2.0x 8x 15× 1.5x 6x 10x 1.0x 4x 2x 5x 0.5x Оx 0.0x AU976 4eb,18 AU978 feb.19 Оx feb.16 Leb-17 AU979 AUGIT feb.20 AU9720 feb.2 feb.18 4e0,16 AU976 AU9:17 AUGTO 4.e0,19 AU919 rebill 4ep-20 4^{e016} AU976 reb.17 AU9:17 feb.18 AU9:18 feb.19 AU979 feb.20 AU0720 4°0.2 PUGIZ Febrizi TEV/EBITDA Average Average TEV/Revenue Average **Company Name** Date **Deal Synopsis** The company was acquired by Wipro (BOM: 507685) for \$80 million on February 26,2021. The acquisition will help Wipro to expand into Eximius Design 26-Feb-21 newer market segments and elevate the customer's journey in next-generation technologies such as connected products, embedded AI and security. The company, a subsidiary of Metro (Düsseldorf) (ETR : B4B), reached a definitive agreement to be acquired by Wipro (BOM: 507685) for an Metro Systems Romania 23-Dec-20 undisclosed amount on December 23, 2020.



Wipro

EPAM Systems

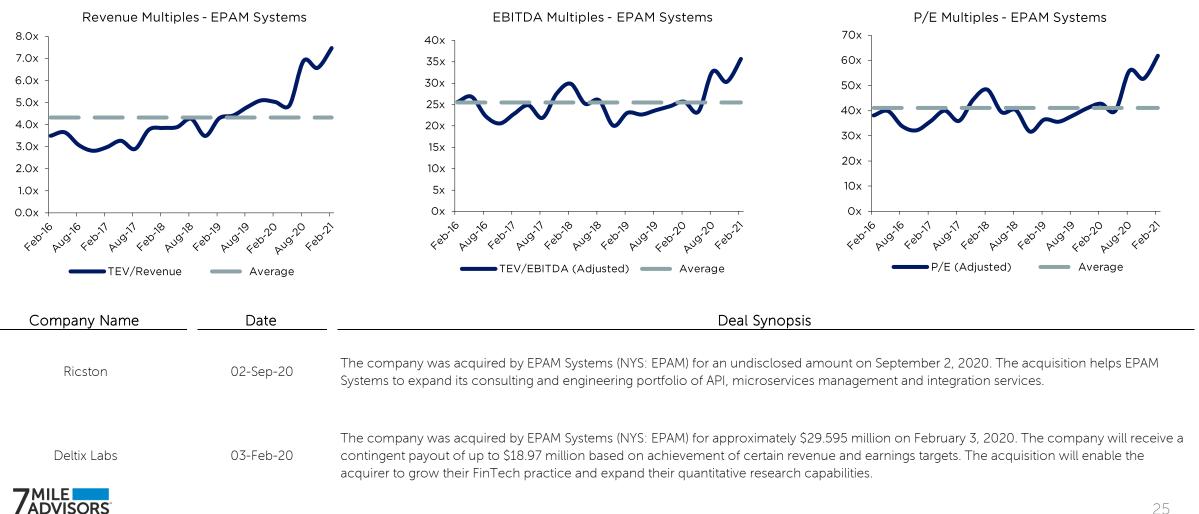
EPAM Systems

EPAM Systems Inc provides software product development and digital platform engineering services to clients located around the world.

The company offers six main services: Software Product Development, Custom Application Development, Application Testing, Enterprise Application Platforms, Application Maintenance, and Support and Infrastructure Management. The company focuses on innovative and scalable software solutions. The company uses industry standard and custom developed technology, tools, and platforms to deliver results to handle business challenges. The company primarily offers their solutions in the following industries: financial services, travel and consumer, software and hi-tech, life sciences and healthcare. The majority of revenue is generated from North American clients.



EPAM Systems





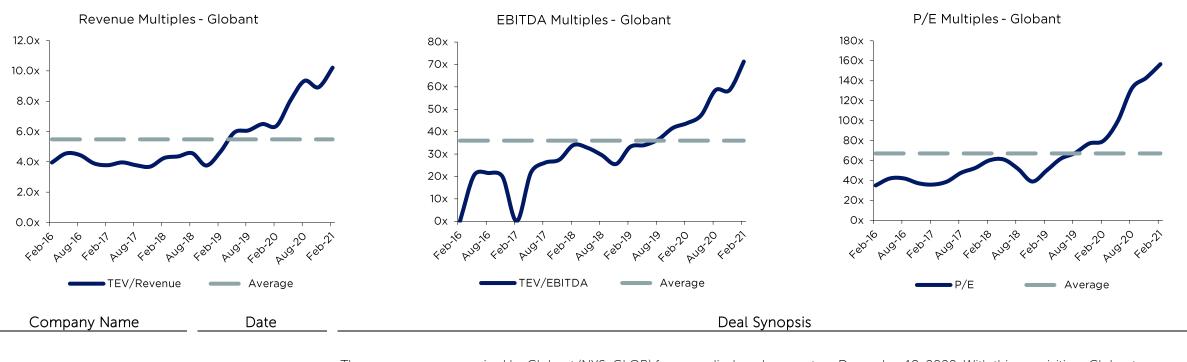
Globant

Globant SA is a software technology developer based in Luxemburg.

It creates platforms which are powered by native digital technology, better known as digital journeys. The digital journey incorporates various software products, mobile apps and sensors that assist its clients in knowing its end user's behavioral pattern. The key aspects of the digital journey are stay relevant, discover and build. The stay relevant helps its clients in staying abreast of the developments in its industry and taking preemptive measures. The discover conceives digital journeys for the users based on consumer behaviors and technologies and the build creates each digital journey leveraging the work of its studios. The company's revenue is primarily generated by its technology services in the United States.



Globant



Bluecap

The company was acquired by Globant (NYS: GLOB) for an undisclosed amount on December 18, 2020. With this acquisition, Globant reinforces its leading position in transforming organizations while it continues expanding its operations in Europe.

Grupo ASSA Worldwide

03-Aug-20

18-Dec-20

The company was acquired by Globant (NYS: GLOB) for \$74.5 million on August 3, 2020.



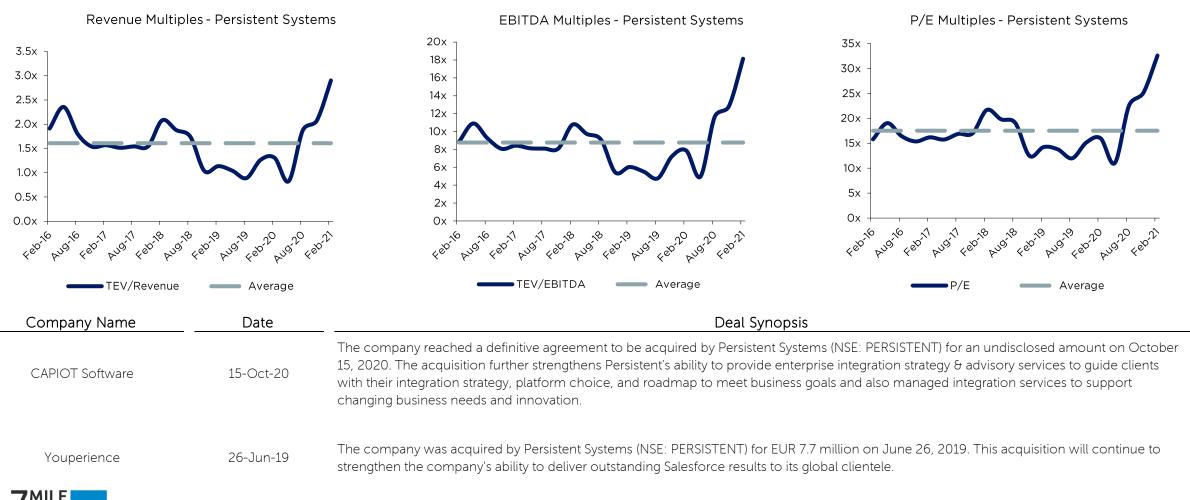
Persistent Systems

Persistent Systems Ltd is an India-based provider of software solution organized in three segments based on end market: Technology Services; Alliance; and Accelerite.

Its solutions include cloud life cycle management, Internet of Things, unified endpoint management, endpoint detection and response, and Big Data analytics. The firm also offers product engineering services, platform-based cloud solutions, and Internet Protocol-based products. Most of the firm's revenue gets derived from the Technology Services segment.



Persistent Systems





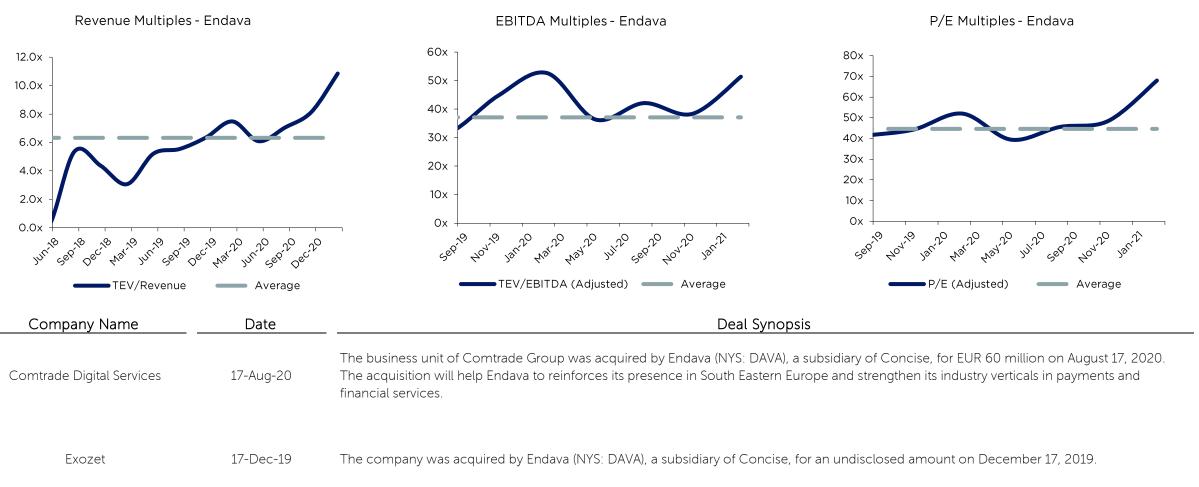
Endava

Endava PLC provides technology solutions.

It offers various services such as Agile Transformation, through which the company identify, define, and implement the mix of process, technology, and culture. It also provides Digital Evolution and Automation, Test Automation and Engineering, Cloud, Architecture, Software Engineering, and others. The company offers its services to various industries such as Finance, Retail and Consumer Goods, Telecommunication, Media, and Technology, Insurance and Healthcare, and others.



Endava





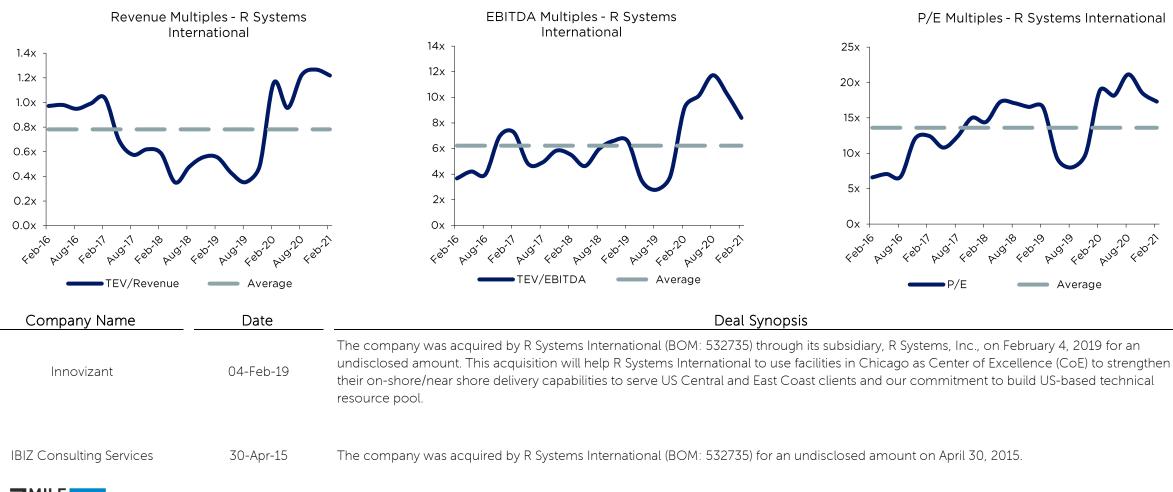
R Systems International

R Systems International Ltd is an Indian based company which provides IT services and solutions.

It is organized into two business segments Information technology services and products and Business process outsourcing services. The company serves IT services and solutions to telecom and digital media, healthcare, manufacturing and logistics, government services and banking and finance industries.



R Systems International



Contact Info

7MA provides Investment Banking & Advisory Services to the Business Services and Technology Industries globally. We advise on M&A and private capital transactions and provide market assessments and benchmarking.

As a close-knit team with a long history together and a laser focus on our target markets, we help our clients sell their companies, raise capital, grow through acquisitions, and evaluate new markets. Securities offered through 7M Securities LLC.



Leroy Davis, Partner	704.899.5962	leroy@7mileadvisors.com
Tripp Davis, Partner	704.899.5762	tripp@7mileadvisors.com
Andy Johnston, Partner	704.899.5961	andy@7mileadvisors.com
Mark Landry, Managing Director	561.972.0609	mark@7mileadvisors.com
John Cooper, Director	704.973.3996	john@7mileadvisors.com
Tim Frye, Director	704.973.3994	tim@7mileadvisors.com
Kristina Sergueeva, Director	704.899.5149	kristina@7mileadvisors.com
Ben Garber, Vice President	412.626.7898	ben.garber@7mileadvisors.com
Garth Martin, Vice President	704.973.3997	garth.martin@7mileadvisors.com
Nicholas Prendergast, Vice President	704.973.3995	nicholas@7mileadvisors.com
Ariail Barker, Director, Sales & Marketing	704.981.2908	ariail@7mileadvisors.com
Ben Bruggeworth, VP, Business Development	704.365.8859	ben.bruggeworth@7mileadvisors.com
Steve Sypek, VP, Business Development	704.414.8736	Steve.sypek@7mileadvisors.com
Emily Halstenberg, Marketing & Sales Manager	704.409.9912	emily@7mileadvisors.com
Marty Johnson, Senior Associate	704.973.3999	marty@7mileadvisors.com
Sydney Scadden, Senior Associate	704.973.3998	sydney@7mileadvisors.com
Steve Buffington, Associate	704.960.1828	steve@7mileadvisors.com
Dennis Fox, Associate	704.706.9168	dennis@7mileadvisors.com
Ilia Ulianchuk, Senior Associate	704.414.8743	ilia@7mileadvisors.com
Nic Anderle, Analyst	704.826.7492	nic.anderle@7mileadvisors.com
Robin Siegel, Analyst	704.285.8173	robin@7mileadvisors.com
Conor Smith, Analyst	704.855.2134	conor.smith@7mileadvisors.com
Luke Perda, Analyst	704.851.4013	luke.perda@7mileadvisors.com
Sawyer Willingham, Analyst	704.285.8171	sawyer.willingham@7mileadvisors.com
Alexis Papa, Marketing & Sales Coordinator	704.414.8732	lexi.papa@7mileadvisors.com