7 Mile Advisors



## Sectorwatch: Enterprise Software

March 2021



## Enterprise Software

- 4 Sector Dashboard
- 5 Public Basket Overview
- 6 Public Basket Performance
- 8 Operational Metrics
- **11** Vacation Comparison
- 14 Recent Deals
- 15 Appendix



7 Mile Advisors appreciates the opportunity to present this confidential information to the Company. This document is meant to be delivered only in conjunction with a verbal presentation, and is not authorized for distribution. Please see the Confidentiality Notice & Disclaimer at the end of the document. All data cited in this document was believed to be accurate at the time of authorship and came from publicly available sources. Neither 7 Mile Advisors nor 7M Securities make warranties or representations as to the accuracy or completeness of third-party data contained herein. This document should be treated as confidential and for the use of the intended recipient only. Please notify 7 Mile Advisors if it was distributed in error.

## Overview

### 7MA provides Investment Banking & Advisory Services to the Business Services and Technology Industries globally.

We advise on M&A and private capital transactions and provide market assessments and benchmarking. As a close-knit team with a long history together and a laser focus on our target markets, we help our clients sell their companies, raise capital, grow through acquisitions, and evaluate new markets.

We publish our sectorwatch, a review of M&A and operational trends in the industries we focus.

### DASHBOARD

- Summary metrics on the sector
- Commentary on market momentum by comparing the most recent 12-month performance against the last 3-year averages.

### PUBLIC BASKET PERFORMANCE

• Summary valuation and operating metrics for a basket of comparable public companies.

### VALUATION COMPARISON

• Graphical, detailed comparison of valuation multiples for the public basket.

### **RECENT DEALS**

• The most recently announced deals in the sector

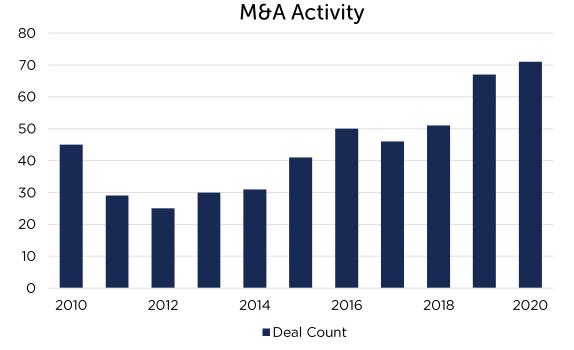


## Dashboard

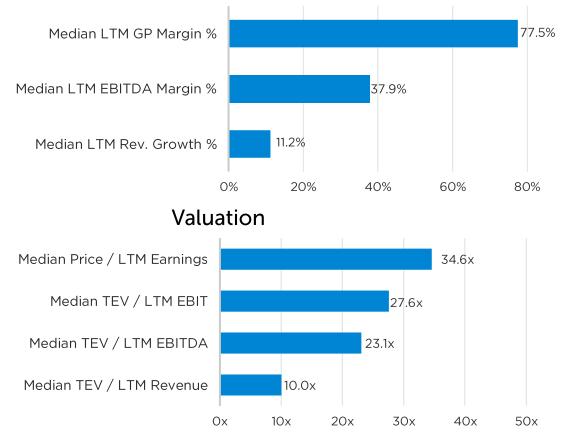
### **REVENUE GROWTH MOMENTUM**

**-**3.2%

1 - year revenue growth compared to revenue growth average for last 3 years - Current revenue growth rate is less than the average of the last 3 years, indicating that the market may be flattening or declining

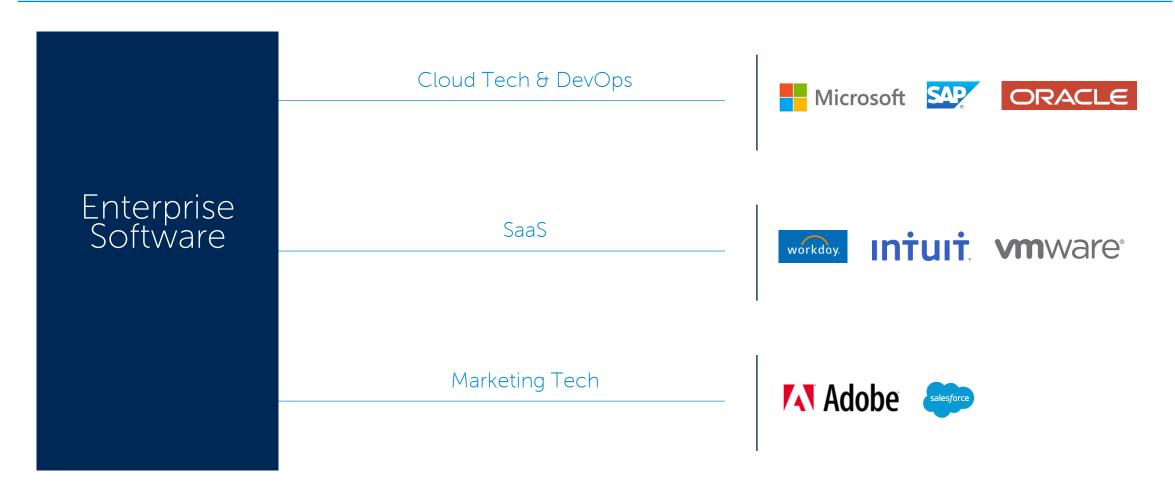


### **Operating Metrics**





## Public Basket Overview

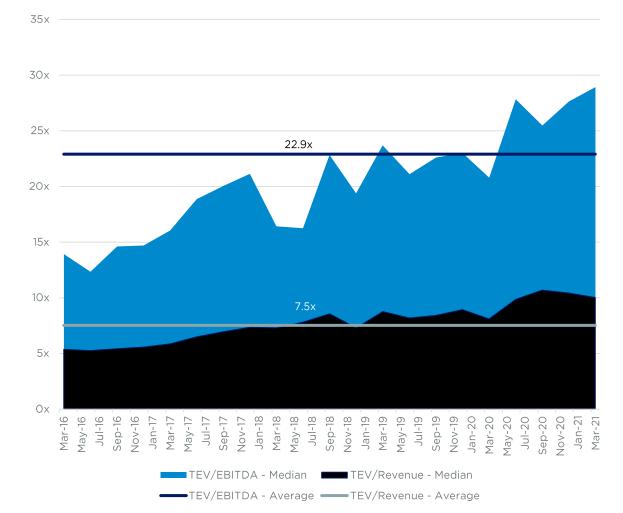




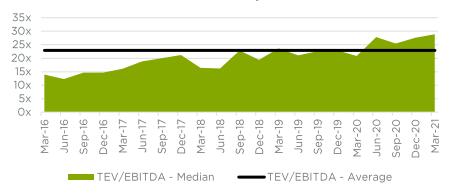
Company	TEV \$m	LTM EBITDA \$m	LTM Rev \$m	Rev Growth YoY	GP %	EBITDA %	TEV / Rev X	TEV / EBITDA X	# FTEs	Rev / FTE \$k
Workday	57,756	1,184	4,318	19.0%	72.3%	27.4%	13.4x	48.8x	12,300	351
VMware	65,981	4,404	11,546	5.3%	83.0%	38.1%	5.7x	15.0x	31,000	372
Intuit	102,669	2,899	7,717	8.3%	82.2%	37.6%	13.3x	35.4x	9,400	821
SAP	153,072	11,324	31,163	-0.8%	71.2%	36.3%	4.9x	13.5x	101,450	307
Oracle	239,278	19,958	39,691	-0.2%	80.6%	50.3%	6.0x	12.0x	136,000	292
Salesforce	188,434	5,427	21,252	24.3%	74.4%	25.5%	8.9x	34.7x	49,000	434
Adobe Systems	224,701	5,719	12,868	15.2%	86.6%	44.4%	17.5x	39.3x	22,634	569
Microsoft	1,711,661	74,099	153,284	14.2%	68.4%	48.3%	11.2x	23.1x	144,000	1,064
Average	342,944	15,627	35,230	10.7%	77.3%	38.5%	10.1x	27.7x	63,223	526
Median	170,753	5,573	17,060	11.2%	77.5%	37.9%	10.0x	28.9x	40,000	403

share price as of 30Mar21

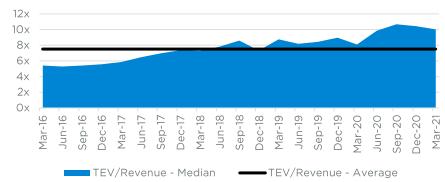




### Public EBITDA Multiples over Time



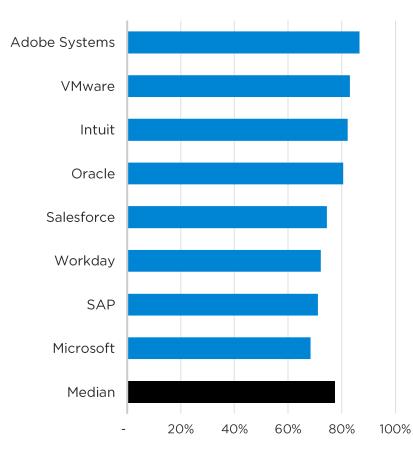
### Public Revenue Multiples over Time



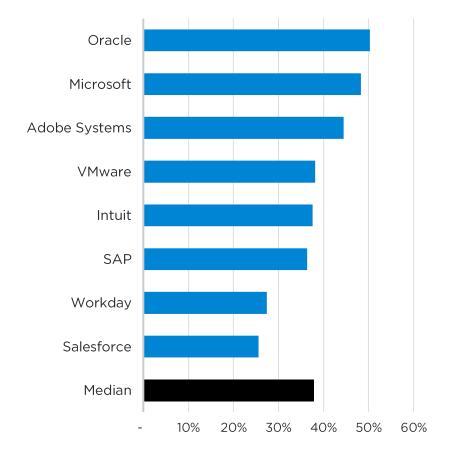


## **Operational Metrics**

### LTM Gross Profit Margin %



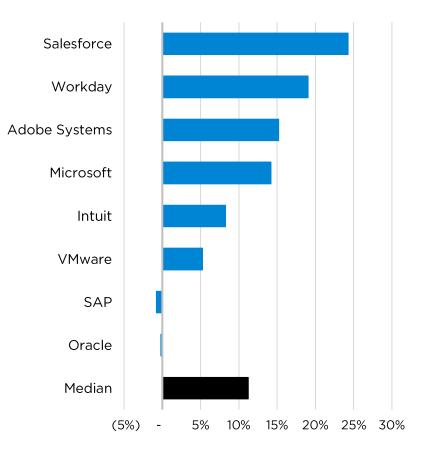
### LTM EBITDA %



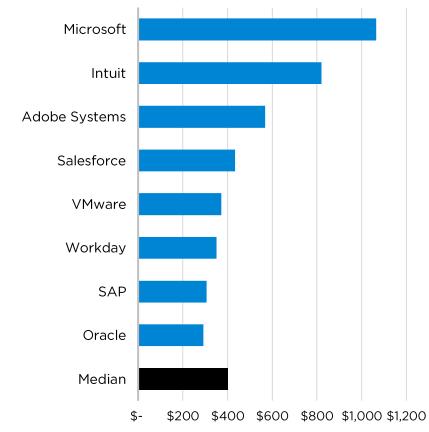


## **Operational Metrics**

### LTM Revenue Growth %



### LTM Revenue per Full Time Employee x 000's





## **Operational Metrics**

### Accounts Receivable Turnover Intuit Adobe Systems Oracle VMware Microsoft Workday Salesforce SAP Median

Оx

5x

10x

15x

20x

25x

30x

### **Sales Outstanding** SAP Salesforce Workday Microsoft VMware Oracle Adobe Systems Intuit

20

40

Average Days

Median

0

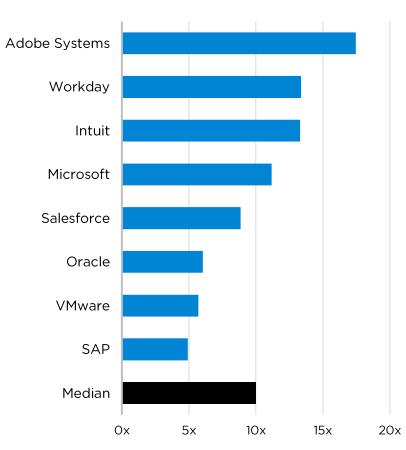
7 MILE

100

80

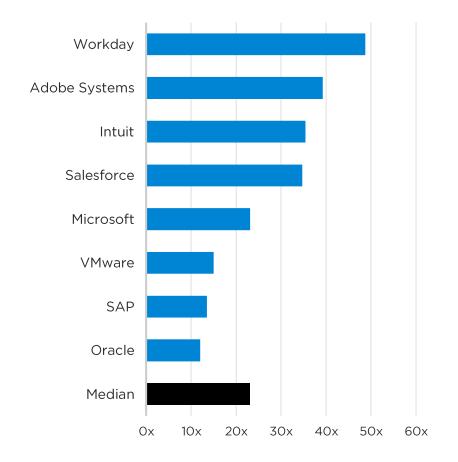
60

## Valuation



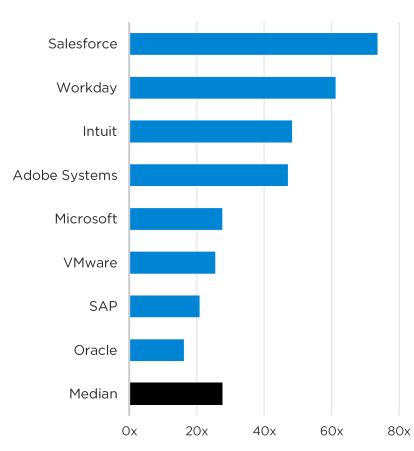
### TEV / LTM Revenue

### TEV / LTM EBITDA



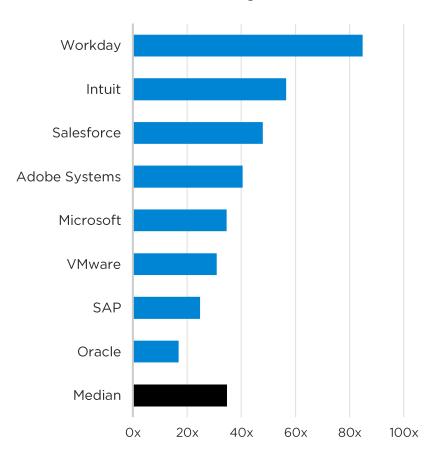


## Valuation



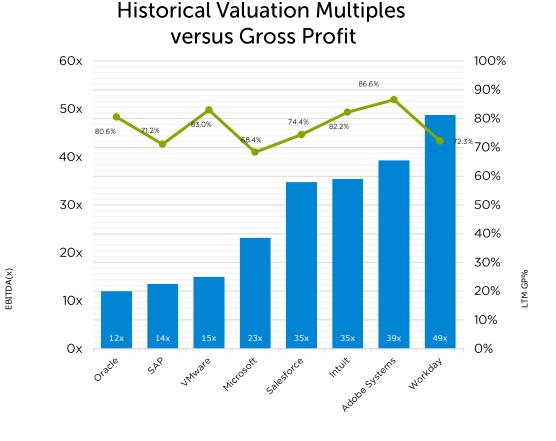
TEV / LTM EBIT

Price / LTM Earnings





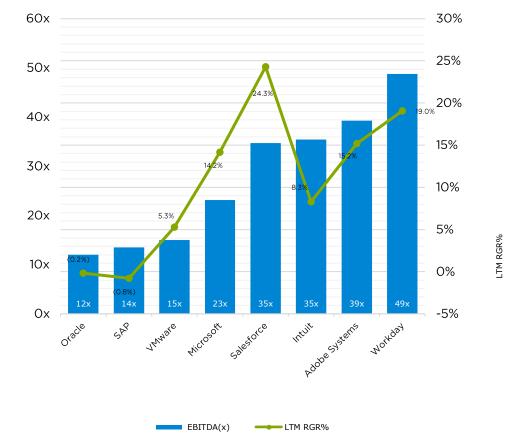
## Valuation



LTM GP%

EBITDA(x)

### Historical Valuation Multiples versus Revenue Growth Rate



EBITDA(x)



## Recent Transactions

Date	Target	Buyer	Total Transaction Amount	Target Revenue	TEV / Revenue	TEV / EBITDA
24-Mar-21	Yaguara	Chord (Business/Productivity Software)	-	-	-	-
03-Mar-21	InfoSaaS	Amtivo Group	-	-	-	-
02-Mar-21	Upskill	TeamViewer	-	-	-	-
01-Mar-21	Raynet	PINOVA Capital	-	-	-	-
26-Feb-21	Easit	Jonas Software	-	-	-	-
24-Feb-21	ForeUp	Clubessential	-	-	-	-
05-Feb-21	BrokerCloud	Saffelberg Investments	-	-	-	-
28-Jan-21	Bind ERP	SUMA (London)	-	-	-	-
26-Jan-21	Caringo	DataCore Software	-	-	-	-
14-Jan-21	Unilog	Investcorp Strategic Capital Group	-	-	-	-
12-Jan-21	Orbus Software	SilverTree Equity	-	-	-	-
07-Jan-21	Lateral Innovations	PG Solutions	-	-	-	-
30-Dec-20	Fertsoft	CSAM Health	0.72	-	1.44	11.52
23-Dec-20	Anchor Computer Systems	Aryza	-	-	-	-
21-Dec-20	Fieldlens (Mobile Field Management Technology)	JettyCove	-	-	-	-
17-Dec-20	Starcompliance	Marlin Equity Partners	-	-	-	-
14-Dec-20	GoSpotCheck	Diversis Capital	-	-	-	-
09-Dec-20	Precisely (Confirm Software)	Clearlake Capital Group	-	-	-	-
07-Dec-20	Contextere	Serco	0.85	-	-	-
10-Nov-20	TITAN School Solutions	APES Ventures	75.00	-	-	-
29-Oct-20	Icon Solutions	J.P. Morgan	-	-	-	-
29-Oct-20	Monocl	22C Capital	-	-	-	-
26-Oct-20	TotalMobile	Bowmark Capital	-	-	-	-



Enterprise Software - March 2021

## Appendix

*Public Basket Contact Information* 





### Workday

# Workday is a software company that offers human capital management, or HCM, financial management, and business planning solutions.

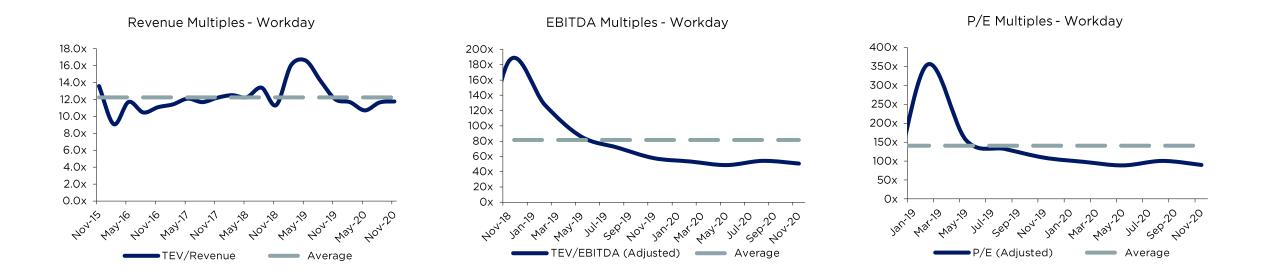
Known for being a cloud-only software provider, Workday is headquartered in Pleasanton, California. Founded in 2005, Workday now employs over 12,000 employees.



17

Workday

## Public Basket



Company Name	Date	Deal Synopsis
Scout (Business/Productivity Software)	09-Dec-19	The company was acquired by Workday (NAS: WDAY) for \$513 million on December 9, 2019. The acquisition will help the acquirer to deliver a comprehensive source-to-pay solution to its customers.



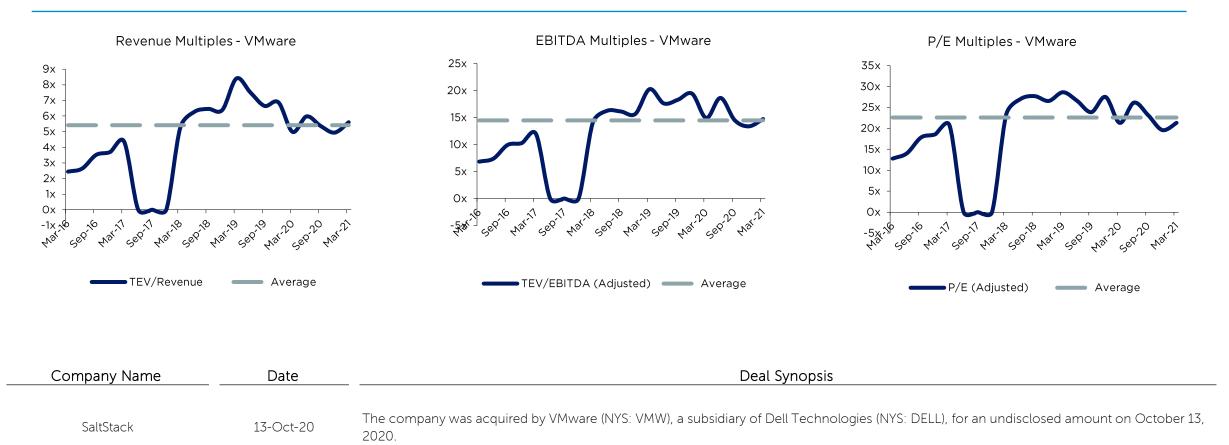
### VMware

# VMware, a majority-owned subsidiary of Dell, is an industry leader in virtual machines for data center servers and computer desktops.

The software provider operates in the three segments of licenses, maintenance, and professional services. Customers include enterprises utilizing data centers, end-user computing, cloud providers, and software-defined networking. The Palo Alto, California, firm operates and sells on a global scale, with about half its revenue from the United States, through direct sales, distributors, and partnerships.



VMware



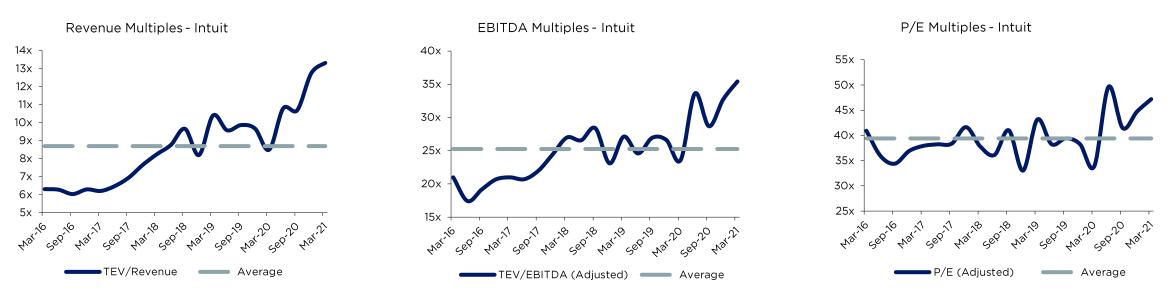


### Intuit

Intuit is a provider of small-business accounting software (QuickBooks), personal tax solutions (TurboTax), and professional tax offerings (Lacerte).

Founded in the mid-1980s, Intuit controls the majority of U.S. market share for small-business accounting and DIY tax-filing software.





Company Name	Date	Deal Synopsis
Credit Karma	1/6/20	The company was acquired by Intuit (NAS: INTU) for \$7.1 billion on December 3, 2020.



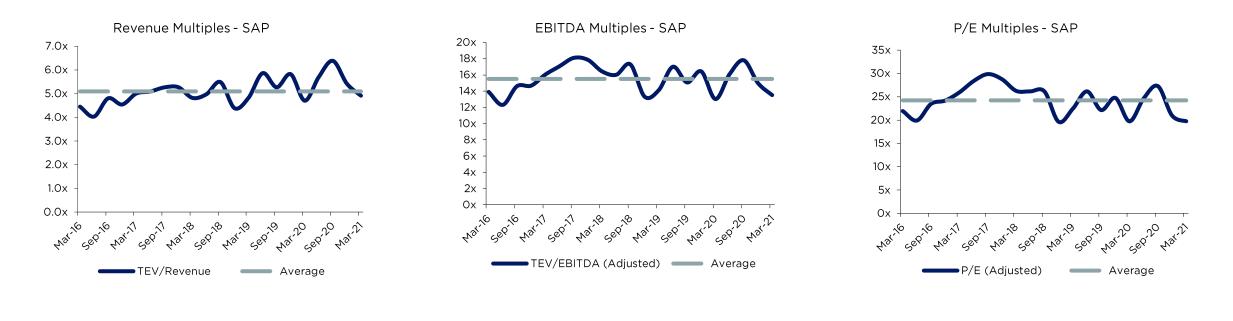


### SAP

Founded in 1972 by former IBM employees, SAP provides database technology and enterprise resource planning software to enterprises around the world.

Across more than 180 countries, the company serves 440,000 customers, approximately 80% of which are small to medium-size enterprises.





Company Name	Date	Deal Synopsis
Signavio	05-Mar-21	The company was acquired by SAP (ETR: SAP) for EUR 1 billion on March 5, 2021.







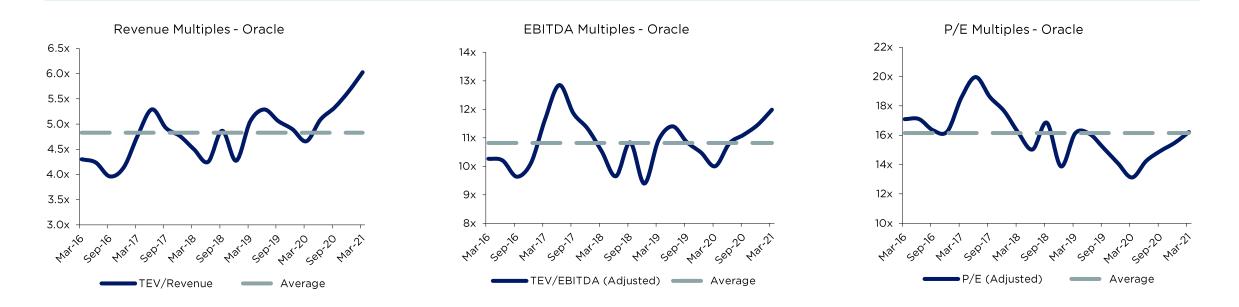
### Oracle

### Oracle provides database technology and enterprise resource planning, or ERP, software to enterprises around the world.

Founded in 1977, Oracle pioneered the first commercial SQL-based relational database management system. Today, Oracle has 430,000 customers in 175 countries, supported by its base of 136,000 employees.



Oracle



Company Name	Date	Deal Synopsis
Sauce Video	27-Apr-20	The company was acquired by Oracle (NYS: ORCL) for an undisclosed amount on April 27, 2020. The acquisition helps Oracle to enhance its portfolio with advanced video capabilities and to provide customers with a comprehensive set of content creation and management tools in order to create exceptional customer, employee and supplier experiences.





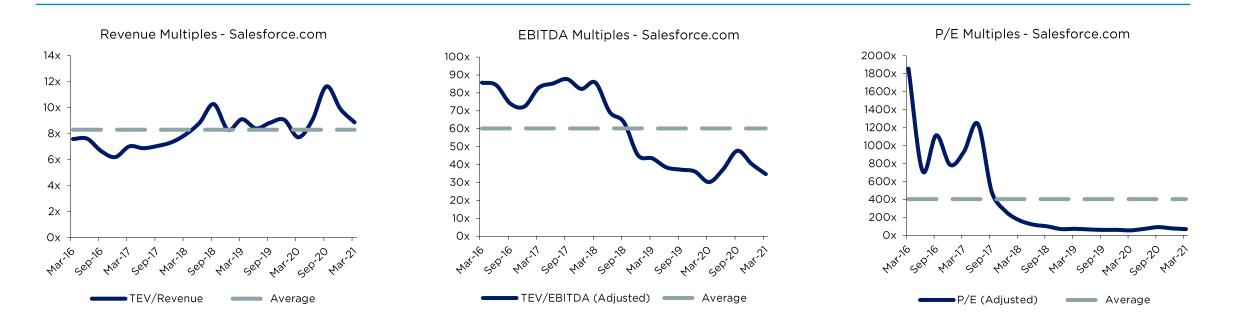
### Salesforce

### Salesforce.com provides enterprise cloud computing solutions, including Sales Cloud, the company's main customer relationship management software-as-a-service product.

Salesforce.com also offers Service Cloud for customer support, Marketing Cloud for digital marketing campaigns, Commerce Cloud as an e-commerce engine, the Salesforce Platform, which allows enterprises to build applications, and other solutions, such as MuleSoft for data integration.



Salesforce



Company Name	Date	Deal Synopsis
Slack	01-Dec-20	The company reached a definitive agreement to be acquired by Salesforce (NYS: CRM) for an estimated \$27.7 billion on December 1, 2020. Under the terms of the agreement, the company's shareholders will receive \$26.79 in cash and 0.0776 shares of Salesforce common stock for each of the company's shares.



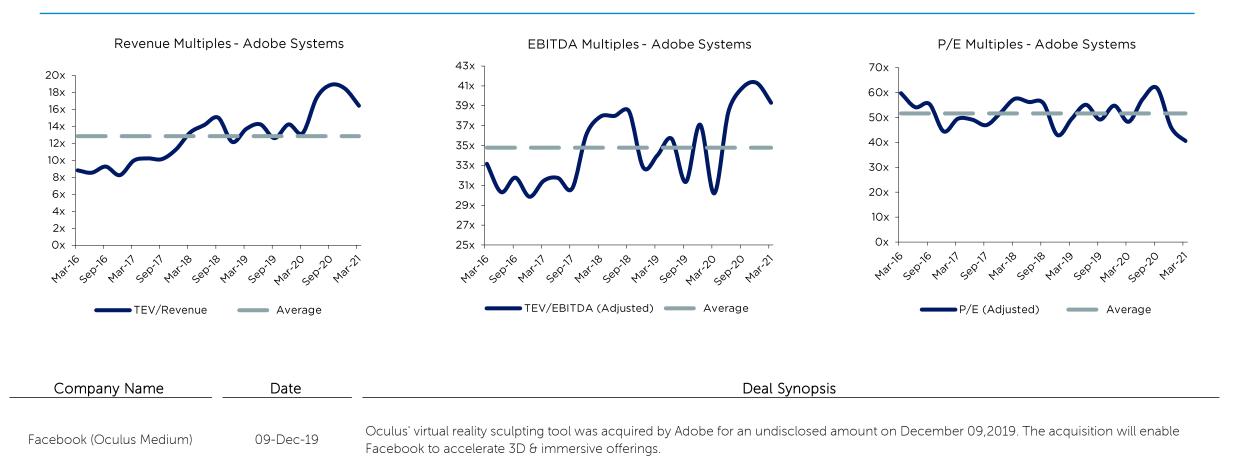
Adobe Systems

### Adobe Systems

Adobe provides content creation, document management, and digital marketing and advertising software and services to creative professionals and marketers for creating, managing, delivering, measuring, optimizing and engaging with competing content multiple operating systems, devices and media.



### Adobe Systems





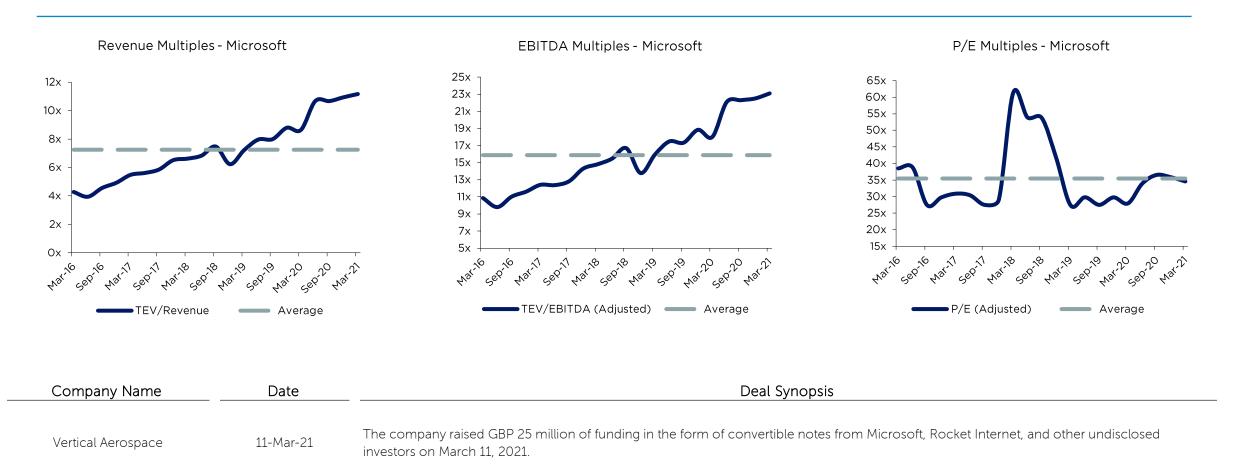
### Microsoft

## Microsoft develops and licenses consumer and enterprise software.

It is known for its Windows operating systems and Office productivity suite. The company is organized into three equally sized broad segments: productivity and business processes (legacy Microsoft Office, cloud-based Office 365, Exchange, SharePoint, Skype, LinkedIn, Dynamics), intelligence cloud (infrastructure- and platform-as-a-service offerings Azure, Windows Server OS, SQL Server), and more personal computing (Windows Client, Xbox, Bing search, display advertising, and Surface laptops, tablets, and desktops).



Microsoft



## Contact Info

7MA provides Investment Banking & Advisory Services to the Business Services and Technology Industries globally. We advise on M&A and private capital transactions and provide market assessments and benchmarking.

As a close-knit team with a long history together and a laser focus on our target markets, we help our clients sell their companies, raise capital, grow through acquisitions, and evaluate new markets. Securities offered through 7M Securities LLC.



