7 Mile Advisors



# Sectorwatch: IT Security

December 2020



# IT Security

- 4 Sector Dashboard
- 5 Public Basket Overview
- 6 Public Basket Performance
- 8 Operational Metrics
- **11** Vacation Comparison
- 14 Recent Deals
- 15 Appendix



7 Mile Advisors appreciates the opportunity to present this confidential information to the Company. This document is meant to be delivered only in conjunction with a verbal presentation, and is not authorized for distribution. Please see the Confidentiality Notice & Disclaimer at the end of the document. All data cited in this document was believed to be accurate at the time of authorship and came from publicly available sources. Neither 7 Mile Advisors nor 7M Securities make warranties or representations as to the accuracy or completeness of third-party data contained herein. This document should be treated as confidential and for the use of the intended recipient only. Please notify 7 Mile Advisors if it was distributed in error.

# Overview

## 7MA provides Investment Banking & Advisory Services to the Business Services and Technology Industries globally.

We advise on M&A and private capital transactions and provide market assessments and benchmarking. As a close-knit team with a long history together and a laser focus on our target markets, we help our clients sell their companies, raise capital, grow through acquisitions, and evaluate new markets.

We publish our sectorwatch, a review of M&A and operational trends in the industries we focus.

#### DASHBOARD

- Summary metrics on the sector
- Commentary on market momentum by comparing the most recent 12-month performance against the last 3-year averages.

#### PUBLIC BASKET PERFORMANCE

• Summary valuation and operating metrics for a basket of comparable public companies.

#### VALUATION COMPARISON

• Graphical, detailed comparison of valuation multiples for the public basket.

### **RECENT DEALS**

• The most recently announced deals in the sector

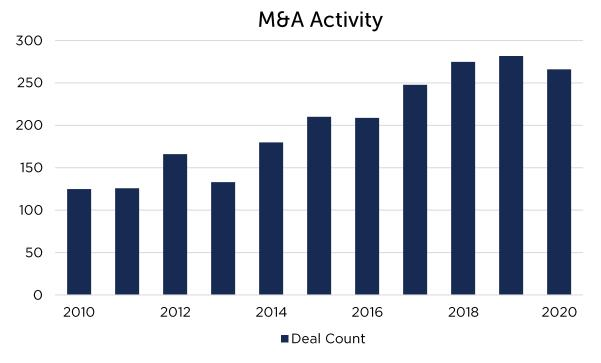




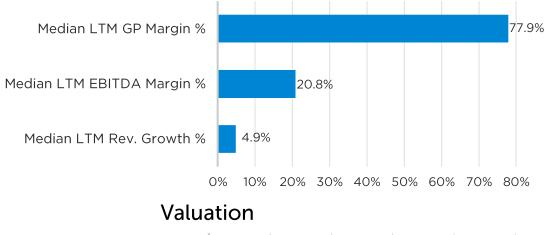
## REVENUE GROWTH MOMENTUM

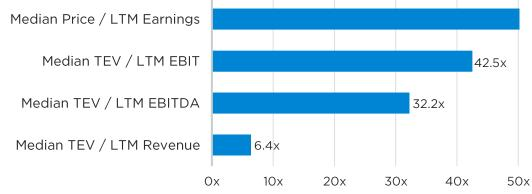


1 - year revenue growth compared to revenue growth average for last 3 years - Current revenue growth rate is less than the average of the last 3 years, indicating that the market may be flattening or declining



### **Operating Metrics**







# Public Basket Overview

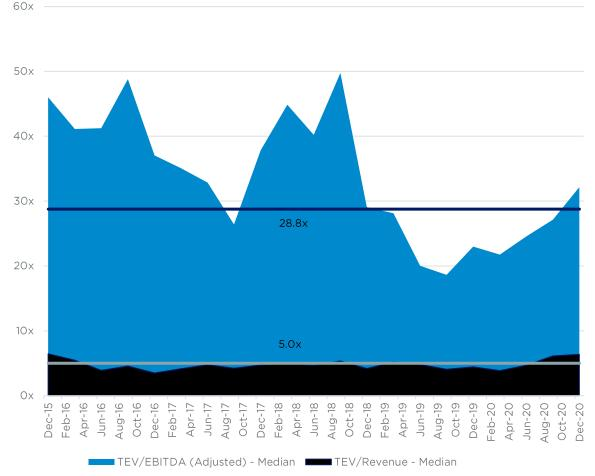




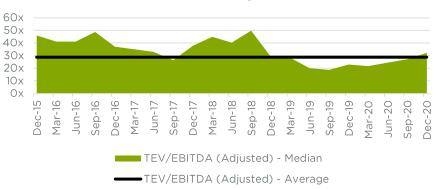
Company	TEV \$m	LTM EBITDA \$m	LTM Rev \$m	Rev Growth YoY	GP %	EBITDA %	TEV / Rev X	TEV / EBITDA X	# FTEs	Rev / FTE \$k
Fortinet	22,578	674	2,458	19.8%	77.9%	27.4%	9.2x	33.5x	7,756	317
Check Point Software Technologies	17,683	1,029	2,045	3.5%	89.2%	50.3%	8.6x	17.2x	5,258	389
Trend Micro	6,165	535	1,588	4.9%	78.1%	33.7%	3.9x	11.5x	6,854	232
CyberArk Software	5,964	23	450	8.8%	82.9%	5.0%	13.3x	264.4x	1,380	326
FireEye	5,468	132	928	6.5%	64.7%	14.3%	5.9x	41.3x	3,200	290
Bluedon	1,328	-	208	-34.6%	38.9%	-	6.4x	-	1,316	158
SecureWorks	977	32	563	4.0%	56.1%	5.6%	1.7x	31.0x	2,685	210
Average	8,595	404	1,177	1.8%	69.7%	22.7%	7.0x	66.5x	4,064	274
Median	5,964	334	928	4.9%	77.9%	20.8%	6.4x	32.2x	3,200	290

share price as of 28Dec20

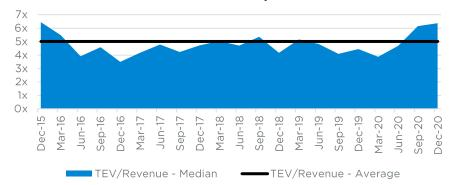








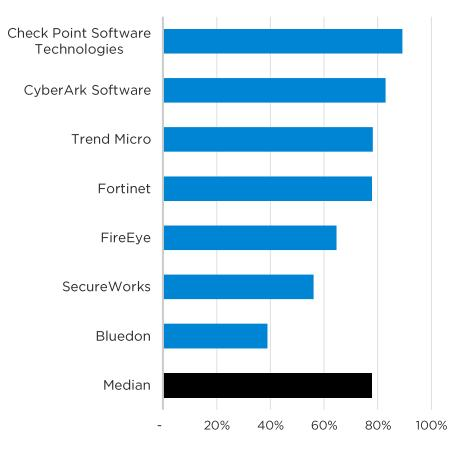
### Public Revenue Multiples over Time





# **Operational Metrics**

## LTM Gross Profit Margin %



Check Point Software Technologies Trend Micro Fortinet FireEye SecureWorks CyberArk Software Median

10%

20%

30%

40%

50%

60%

## LTM EBITDA %

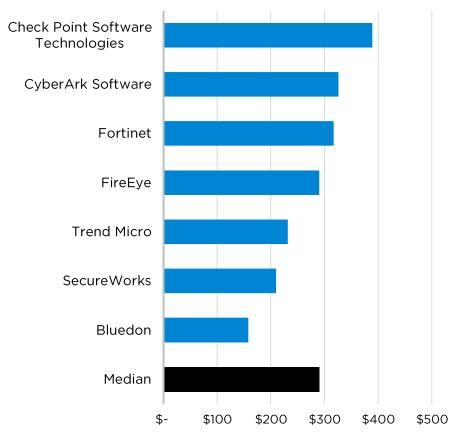


# **Operational Metrics**

LTM Revenue Growth %

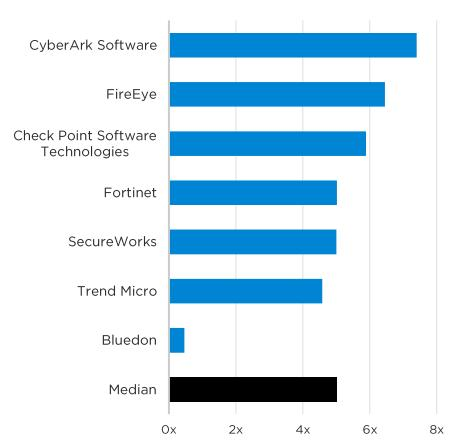
## Fortinet CyberArk Software FireEye Trend Micro SecureWorks Check Point Software Technologies Bluedon Median (40%) (30%) (20%) (10%) 20% 30% 10% -

## LTM Revenue per Full Time Employee x 000's

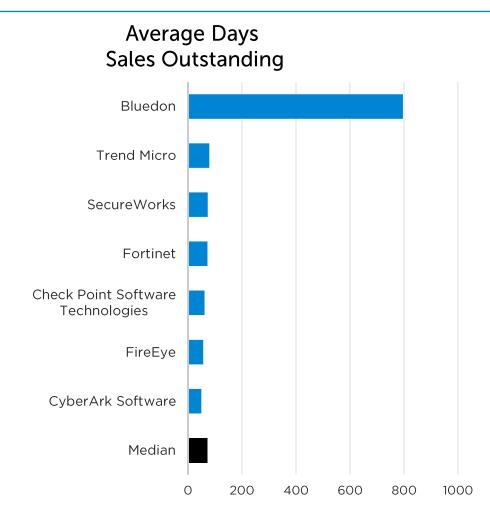




# **Operational Metrics**

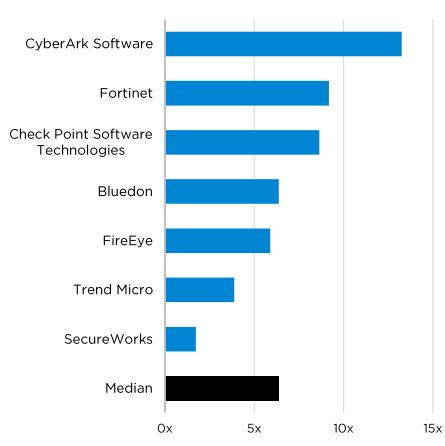


## Accounts Receivable Turnover



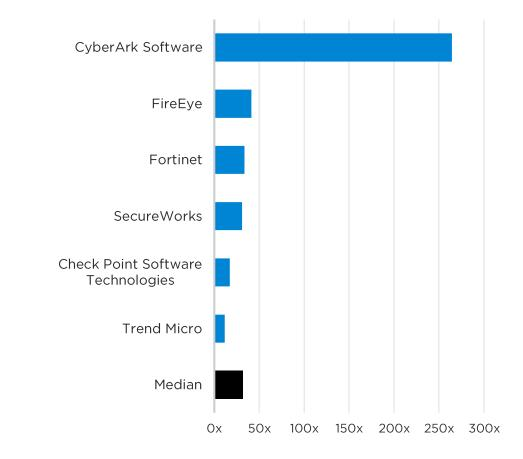


# Valuation



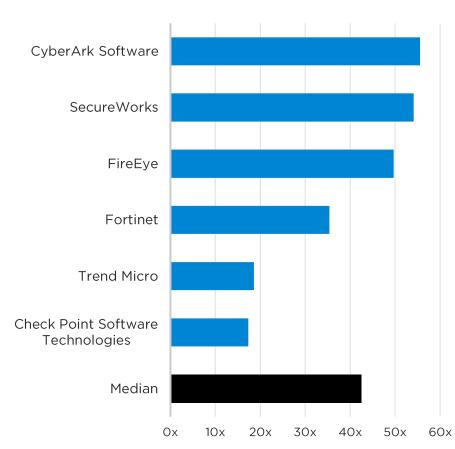
## TEV / LTM Revenue

TEV / LTM EBITDA



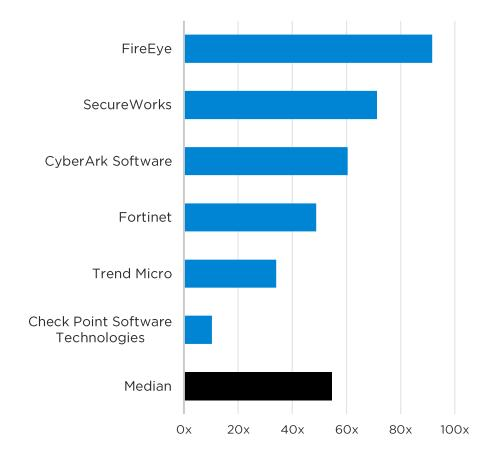


# Valuation



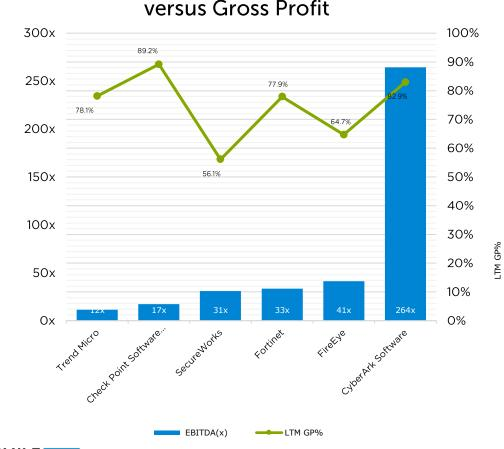
## TEV / LTM EBIT

Price / LTM Earnings



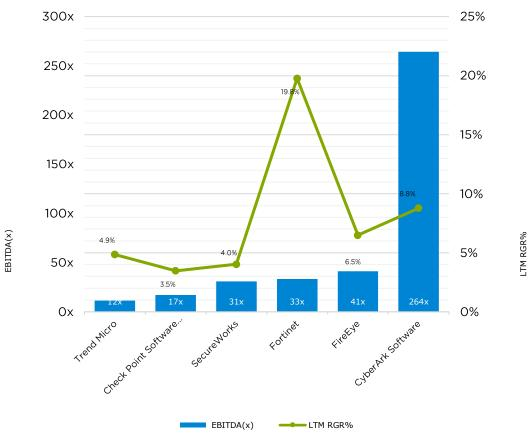


# Valuation



## Historical Valuation Multiples versus Gross Profit

## Historical Valuation Multiples versus Revenue Growth Rate



EBITDA(x)

7 ADVISORS

# Recent Transactions

Date	Target	Buyer / Investor	Total Transaction Value	Target Revenue	TEV / Revenue	TEV / EBITDA
23-Dec-20	Vera	Charlesbank Capital Partners	-	-	-	-
21-Dec-20	Fortego	Aegis Technologies Group	-	-	-	-
18-Dec-20	Avectris	GIA Informatik AG	-	-	-	-
18-Dec-20	ControlScan Managed Security Services	California Public Employees Retirement System	-	-	-	-
18-Dec-20	SEC Consult	Atos	-	-	-	-
17-Dec-20	Cybera	Genstar Capital	-	-	-	-
17-Dec-20	ITSourceTEK	Lynx Technology Partners	-	-	-	-
15-Dec-20	Expanse	Palo Alto Networks	800.00	-	-	-
15-Dec-20	NetGuardians	ACE & Company	18.88	-	-	-
15-Dec-20	Outpost24	Swedbank Robur	23.47	-	-	-
14-Dec-20	Ski Systems	Intelligent Waves	-	-	-	-
10-Dec-20	Venafi	Thoma Bravo	-	-	-	-
08-Dec-20	NoFraud	Providence Equity Partners	-	-	-	-
08-Dec-20	Viking Cloud	FTV Capital	-	-	-	-
07-Dec-20	Awareness Technologies	TZP Group	-	-	-	-
04-Dec-20	Minim (Business/Productivity Software)	Zoom Telephonics	30.00	-	-	-
02-Dec-20	FairWarning	Imprivata	-	-	-	-
02-Dec-20	Silent Break Security	NetSPI	-	-	-	-
01-Dec-20	Infoblox	Warburg Pincus	-	-	-	-
01-Dec-20	Pulse Secure	Bratenahl Capital Partners	-	-	-	-
01-Dec-20	Source 44 Consulting	WELL Health Technologies	6300.00	-	-	-



## IT Security - December 2020

# Appendix

*Public Basket Contact Information* 



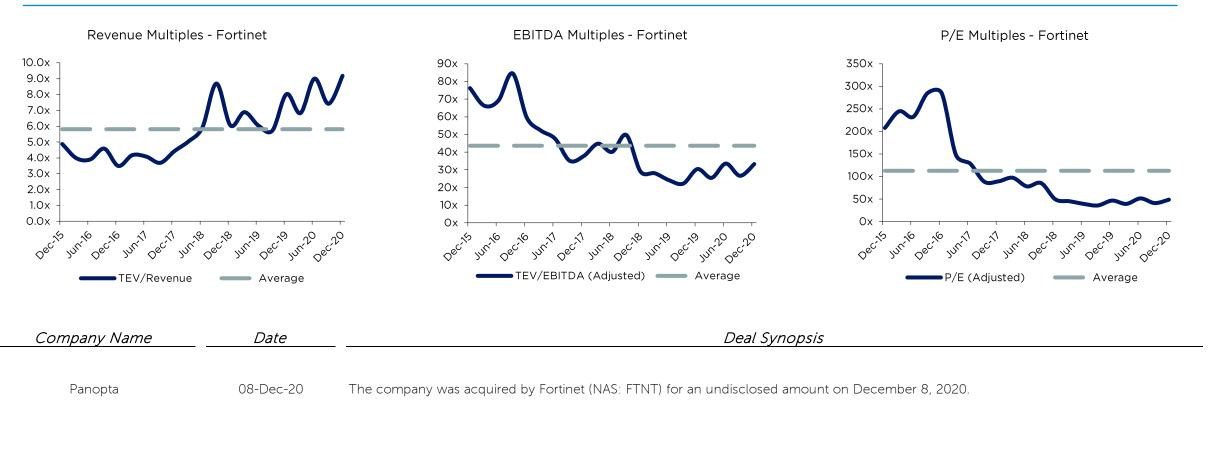
## Fortinet

## Fortinet is a cybersecurity vendor that sells products, support, and services to small and midsize businesses, enterprises, and government entities.

Its products include unified threat management appliances, firewalls, network security, and its security platform, Security Fabric. Services revenue is primarily from FortiGuard security subscriptions and FortiCare technical support. At the end of 2019, products were 37% of revenue and services were 63% of sales. The California-based company sells products worldwide, with the Americas representing 43% of sales in 2019.



Fortinet



OPAQ 20-Jul-20 The company was acquired by Fortinet (NAS: FTNT) for \$8 million on July 20, 2020.



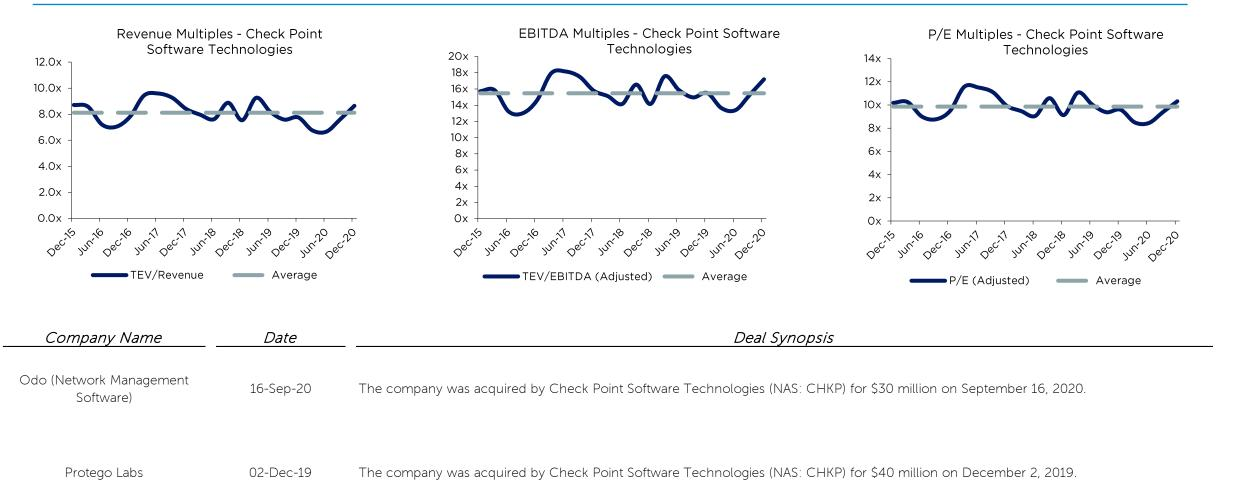
## Check Point Software Technologies

# Check Point Software Technologies is a pure-play cybersecurity vendor.

The company offers solutions for network, endpoint, cloud, and mobile security in addition to security management. Check Point, a software specialist, sells to enterprises, businesses, and consumers. At the end of 2017, 47% of its revenue was from the Americas, 36% from Europe, and 17% from Asia-Pacific, Middle East, and Africa. The firm, based in Tel Aviv, Israel, was founded in 1993 and has about 5,000 employees.



## Check Point Software Technologies







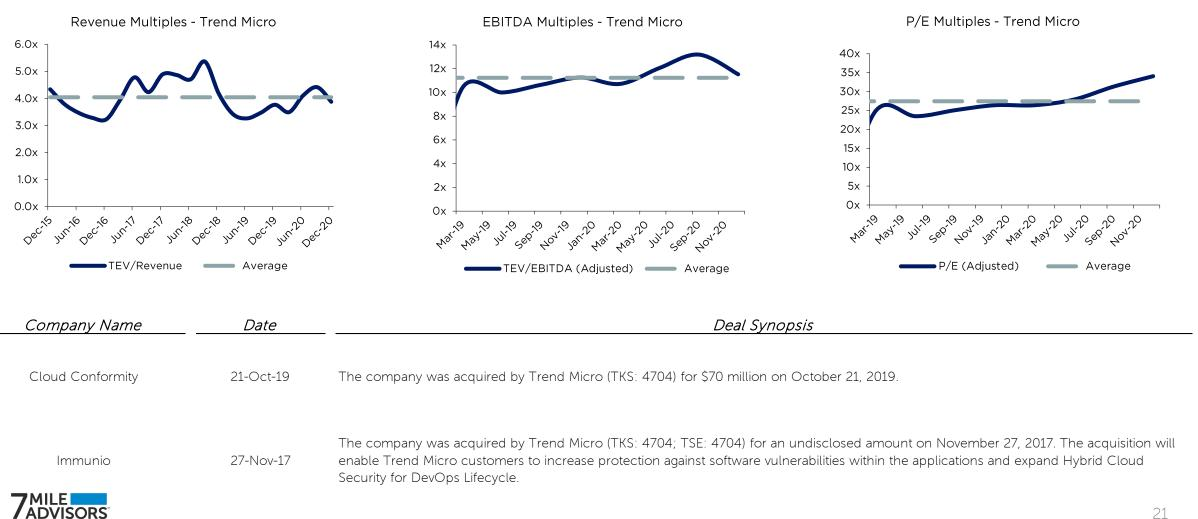
## **Trend Micro**

Trend Micro provides antivirus and other security products that protect the flow of information on PCs, file servers, e-mail servers, and the Internet gateway.

Sales have averaged 75% annual growth over the past decade. Customers include British Airways, Merrill Lynch, Microsoft, Pacific Bell, and governmental agencies in the United States and Japan.



Trend Micro



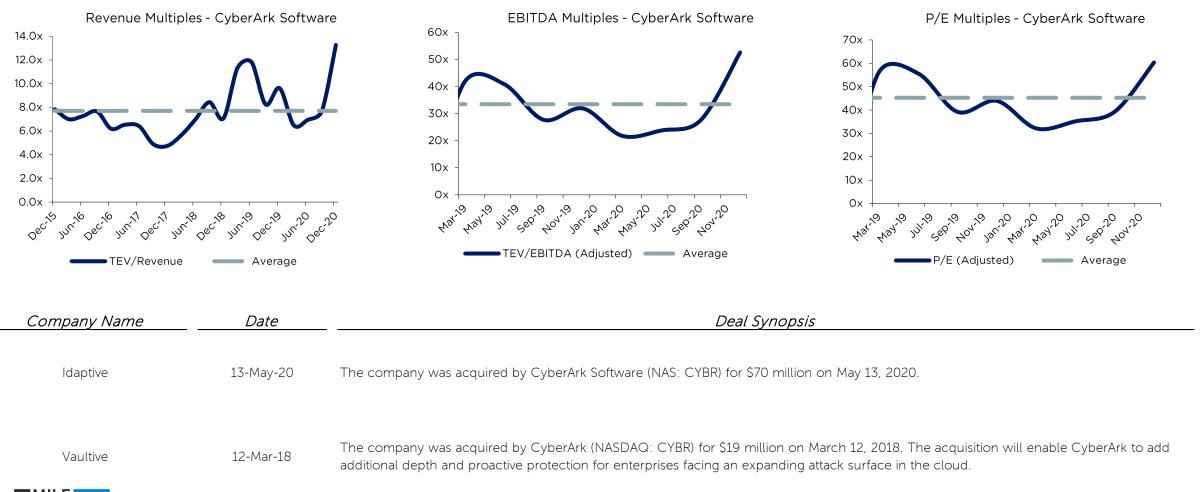
## CyberArk Software

# CyberArk Software Ltd provides Information technology security solutions to protect data, infrastructure, and assets across the enterprise.

The company software solutions focused on protecting privileged accounts, credentials, and secrets. Its products and services include Enterprise Password Vault, Privileged Session Manager, Privileged Threat Analytics, CyberArk Privilege Cloud. The company provides a solution on Audit and Compliance, Security and Risk Management, Industry Solutions. Geographically, it generates maximum revenue from the United States and also has a presence in the United Kingdom; Europe, the Middle East and Africa and Other countries.



## CyberArk Software







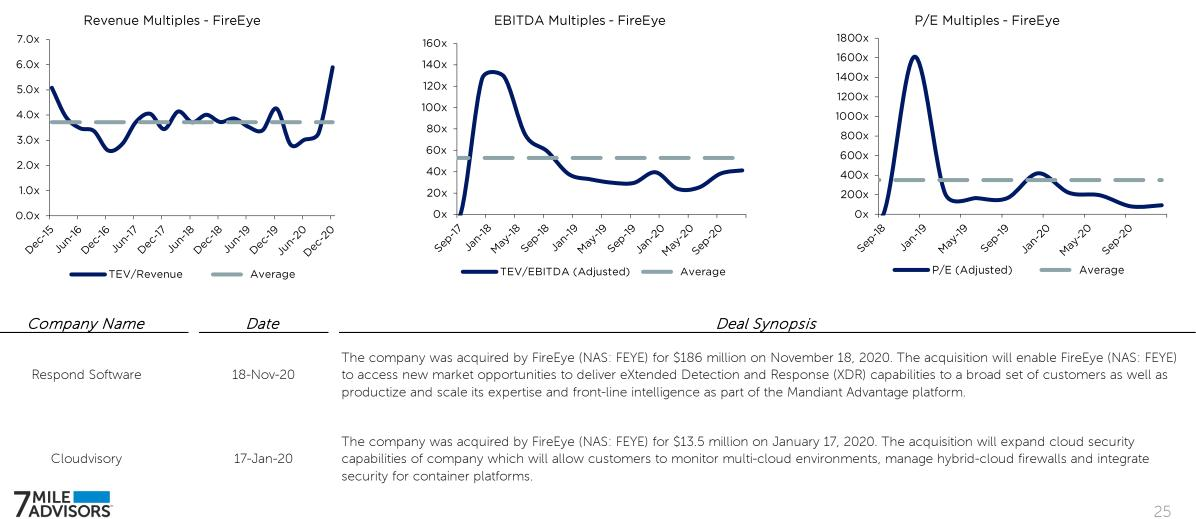
## FireEye

# FireEye is a pure-play cybersecurity firm that offers solutions for networks, endpoints, and email.

FireEye's products for on-premises and cloud-based security are supplemented by its services division, with its Mandiant consulting group as a main player in the market for breach responses and security assessments. The company's security experts can be used on-demand by customers and help FireEye innovative its product offerings. The California-based company sells products worldwide, was founded in 2004, and went public in 2013.



FireEye





## Bluedon

## Bluedon Information Security Technologies Co Ltd provides information security solutions in China.

The company covers security solutions, security services, and security operations by providing one-stop information security solutions for customers in all major industries. The company offers a broad range of products grouped into major product categories namely border security, security management, audit security, application security, confidential inspection products, education industry products, mobile security and emergency industry products.



Bluedon







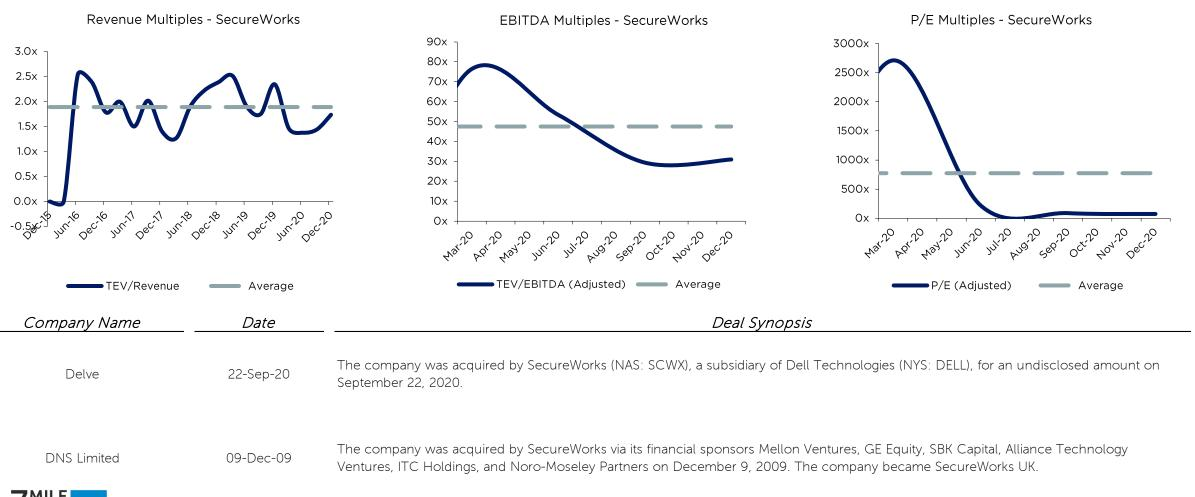
## SecureWorks

## SecureWorks Corp is a provider of intelligencedriven information security solutions exclusively focused on protecting its clients from cyberattacks.

Its solutions enable organizations to fortify their cyber defenses to prevent security breaches. The company's solutions include managed security, threat intelligence, security and risk consulting, and incident response. Its solutions enable organizations to fortify their cyber defenses to prevent security breaches, detect malicious activity in real time, prioritize and respond to security incidents, and predict emerging threats.



## SecureWorks





# Contact Info

7MA provides Investment Banking & Advisory Services to the Business Services and Technology Industries globally. We advise on M&A and private capital transactions and provide market assessments and benchmarking.

As a close-knit team with a long history together and a laser focus on our target markets, we help our clients sell their companies, raise capital, grow through acquisitions, and evaluate new markets. Securities offered through 7M Securities LLC.

Leroy Davis, Partner	704.899.5962	leroy@7mileadvisors.com
Tripp Davis, Partner	704.899.5762	tripp@7mileadvisors.com
Andy Johnston, Partner	704.899.5961	andy@7mileadvisors.com
John Cooper, Managing Director	704.973.3996	john@7mileadvisors.com
Mark Landry, Managing Director	561.972.0609	mark@7mileadvisors.com
Ariail Barker, Director, Sales & Marketing	704.981.2908	ariail@7mileadvisors.com
Kristina Sergueeva, Director	704.899.5149	kristina@7mileadvisors.com
Tim Frye, Director	704.973.3994	tim@7mileadvisors.com
Ben Garber, Vice President	412.626.7898	ben.garber@7mileadvisors.com
Garth Martin, Vice President	704.973.3997	garth.martin@7mileadvisors.com
Nicholas Prendergast, Vice President	704.973.3995	nicholas@7mileadvisors.com
Ben Bruggeworth, Vice President, Business Development	704.365.8859	ben.bruggeworth@7mileadvisors.com
Emily Halstenberg, Marketing & Sales Manager	704.409.9912	emily@7mileadvisors.com
Marty Johnson, Senior Associate	704.973.3999	marty@7mileadvisors.com
Sydney Scadden, Senior Associate	704.973.3998	sydney@7mileadvisors.com
Steve Buffington, Associate	704.960.1828	steve@7mileadvisors.com
Dennis Fox, Associate	704.706.9168	dennis@7mileadvisors.com
Nic Anderle, Analyst	704.826.7492	nic.anderle@7mileadvisors.com
Luke Perda, Analyst	704.851.4013	luke.perda@7mileadvisors.com
Robin Siegel, Analyst	704.285.8173	robin@7mileadvisors.com
Sawyer Willingham, Analyst	704.285.8171	sawyer.willingham@7mileadvisors.com

