7 Mile Advisors



Sectorwatch:

Corporate IT Training and Educational Services

November 2020



Corporate IT Training and Educational Services

- 4 Sector Dashboard
- 5 Public Basket Overview
- 6 Public Basket Performance
- 8 Operational Metrics
- **11** Vacation Comparison
- 14 Recent Deals
- 15 Appendix



7 Mile Advisors appreciates the opportunity to present this confidential information to the Company. This document is meant to be delivered only in conjunction with a verbal presentation, and is not authorized for distribution. Please see the Confidentiality Notice & Disclaimer at the end of the document. All data cited in this document was believed to be accurate at the time of authorship and came from publicly available sources. Neither 7 Mile Advisors nor 7M Securities make warranties or representations as to the accuracy or completeness of third-party data contained herein. This document should be treated as confidential and for the use of the intended recipient only. Please notify 7 Mile Advisors if it was distributed in error.

Overview

7MA provides Investment Banking & Advisory Services to the Business Services and Technology Industries globally.

We advise on M&A and private capital transactions and provide market assessments and benchmarking. As a close-knit team with a long history together and a laser focus on our target markets, we help our clients sell their companies, raise capital, grow through acquisitions, and evaluate new markets.

We publish our sectorwatch, a review of M&A and operational trends in the industries we focus.

DASHBOARD

- Summary metrics on the sector
- Commentary on market momentum by comparing the most recent 12-month performance against the last 3-year averages.

PUBLIC BASKET PERFORMANCE

• Summary valuation and operating metrics for a basket of comparable public companies.

VALUATION COMPARISON

• Graphical, detailed comparison of valuation multiples for the public basket.

RECENT DEALS

• The most recently announced deals in the sector

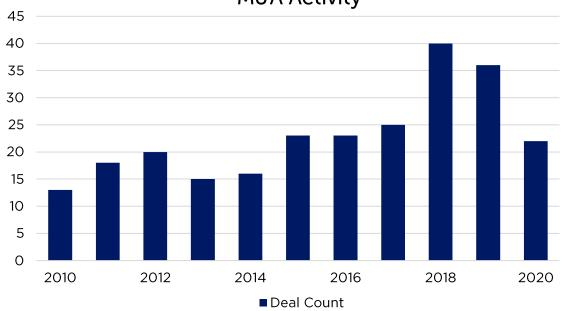




REVENUE GROWTH MOMENTUM

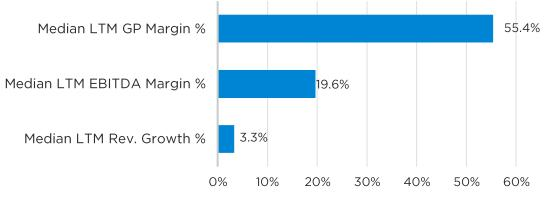


1 - year revenue growth compared to revenue growth average for last 3 years - Current revenue growth rate exceeds the average of the last 3 years by this amount, indicating that market momentum is increasing

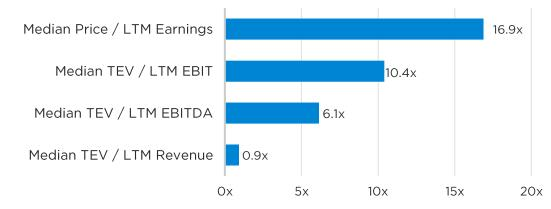


M&A Activity

Operating Metrics



Valuation





Public Basket Overview

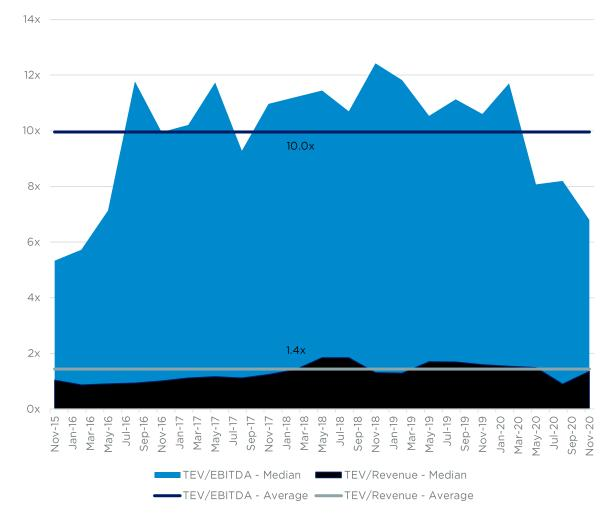




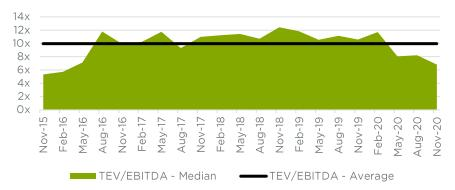
Company	TEV \$m	LTM EBITDA \$m	LTM Rev \$m	Rev Growth YoY	GP %	EBITDA %	TEV / Rev X	TEV / EBITDA X	# FTEs	Rev / FTE \$k
Grand Canyon Education	4,074	296	819	10.2%	57.8%	36.1%	5.0x	14.0x	4,350	188
Graham Holdings	2,612	561	2,866	0.3%	-	19.6%	0.9x	4.7x	12,053	238
Strategic Education	1,563	254	1,024	5.0%	-	24.8%	1.5x	6.1x	3,076	333
Adtalem Global Education	1,440	368	1,066	3.3%	55.4%	34.5%	1.4x	3.9x	4,299	248
American Public Education	254	37	310	7.4%	61.6%	12.1%	0.8x	6.8x	2,640	118
GP Strategies	253	24	505	-9.9%	15.3%	4.7%	0.5x	10.7x	4,856	104
NIIT	188	22	117	0.4%	41.7%	18.3%	1.6x	8.7x	1,769	66
Average	1,484	223	958	2.4%	46.4%	21.4%	1.7x	7.9x	4,720	185
Median	1,440	254	819	3.3%	55.4%	19.6%	1.4x	6.8x	4,299	188

share price as of 24Nov20

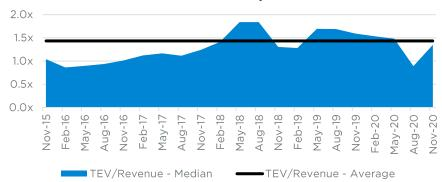




Public EBITDA Multiples over Time



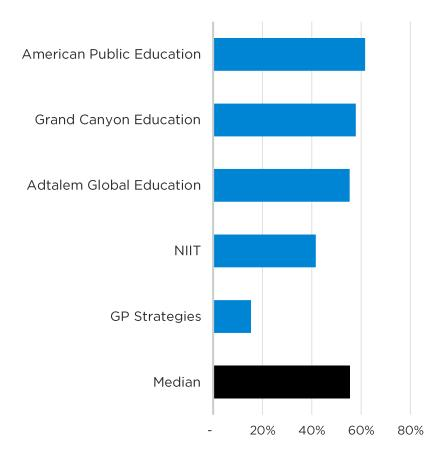
Public Revenue Multiples over Time



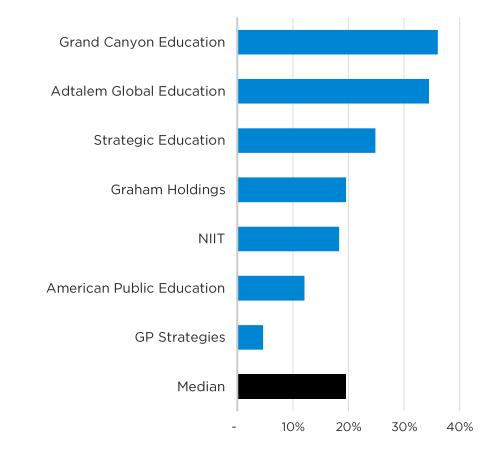


Operational Metrics

LTM Gross Profit Margin %

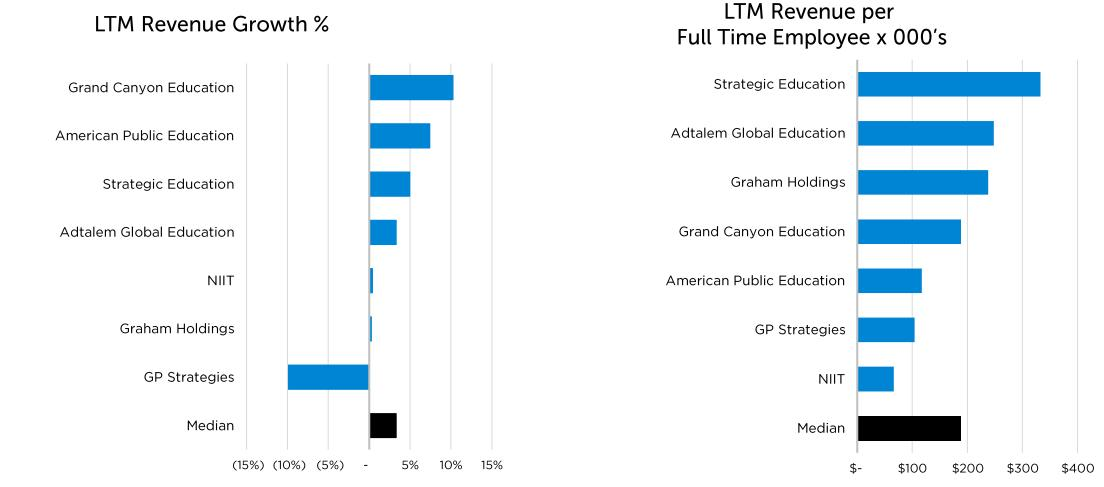


LTM EBITDA %





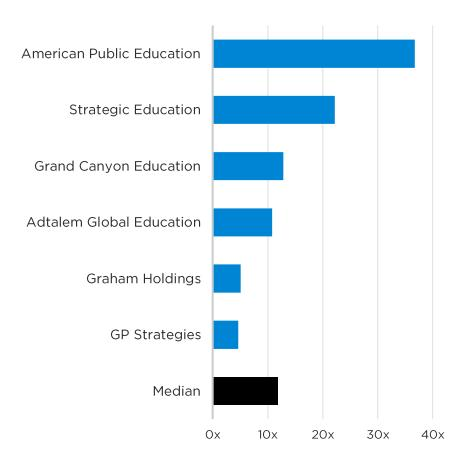
Operational Metrics



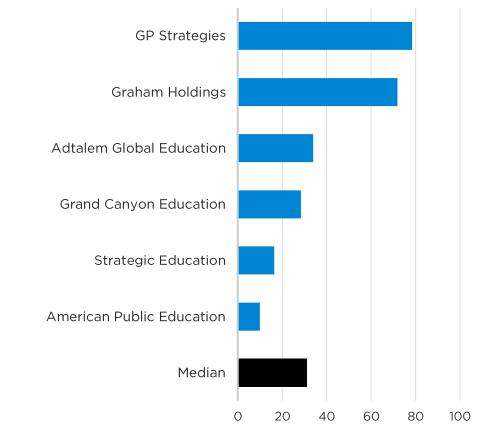


Operational Metrics

Accounts Receivable Turnover

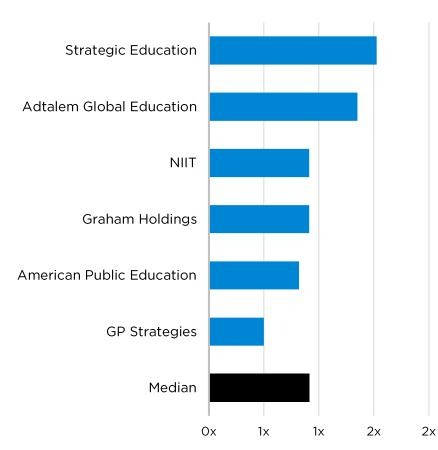


Average Days Sales Outstanding



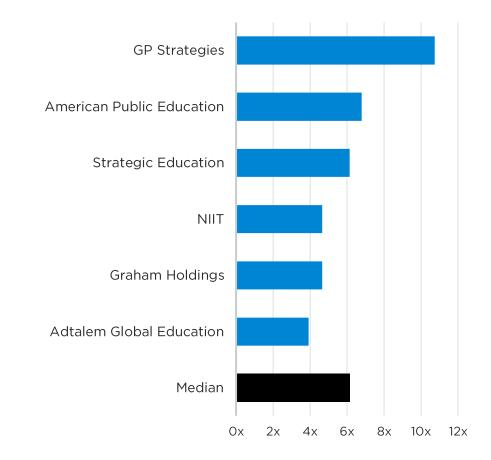


Valuation



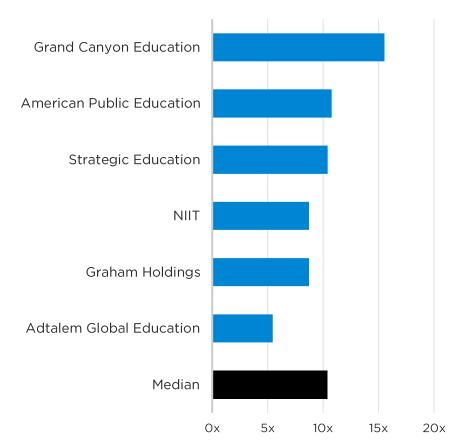
TEV / LTM Revenue

TEV / LTM EBITDA



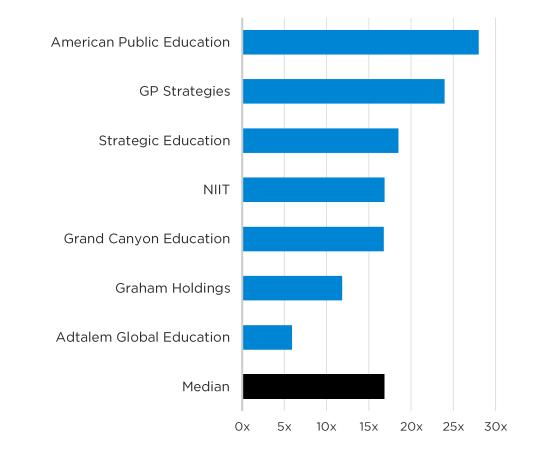


Valuation



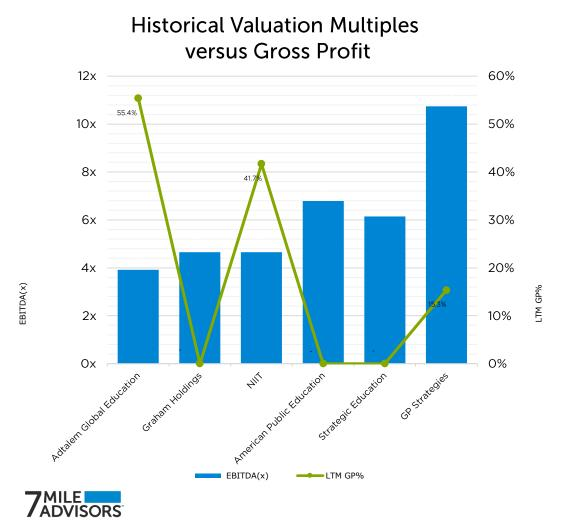
TEV / LTM EBIT

Price / LTM Earnings

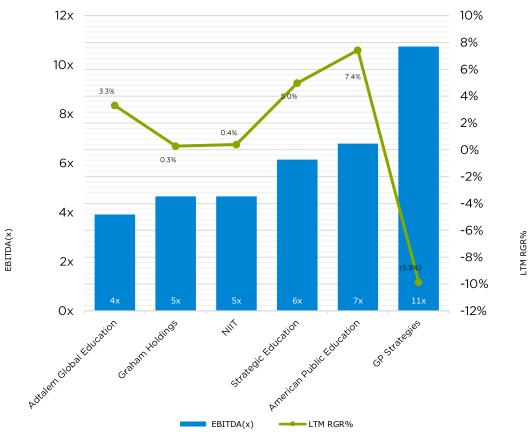




Valuation



Historical Valuation Multiples versus Revenue Growth Rate



13

Recent Transactions

Date	Target	Buyer / Investors	Total Transaction Amount	Target Revenue	TEV / Revenue	TEV / EBITDA
20-Nov-20	STARTX	La Home Sweet Company	-	-	-	-
17-Nov-20	MedCerts	K12	70.00	-	-	-
13-Oct-20	Capensys	Wilson Legal Solutions	-	-	-	-
13-Oct-20	Global Knowledge Training	SkillSoft	233.00	-	-	-
13-Oct-20	TCT Computing Group	10Pearls	-	-	-	-
23-Sep-20	Clear Skies Security	Cerberus Cyber Sentinel	-	-	-	-
14-Sep-20	GFN	Amadeus Fire Group	7.11	-	-	-
04-Jun-20	Big Nerd Ranch	Projekt202	-	-	-	-
02-Jun-20	CAD Studio	Arkance Systems	-	-	-	-
02-Jun-20	Cutter Consortium	Arthur D. Little (France)	-	-	-	-
19-May-20	Entangled Group	Guild Education	80.00	-	-	-
18-May-20	Vantage Education	-	-	-	-	-
14-May-20	Inviacom	GI Partners	-	-	-	-
04-May-20	Procurement Academy	Levine Leichtman Capital Partners	-	-	-	-
29-Apr-20	Adversary	Secure Code Warrior	-	-	-	-
21-Apr-20	The Closing Exchange	Decathlon Capital Partners	-	-	-	-
09-Apr-20	Agilesphere	Fimatix	-	-	-	-
02-Apr-20	AeroVista Innovations	DroneUp	-	-	-	-
31-Mar-20	About Web	penacity, llc	-	-	-	-
23-Mar-20	Instructure	Thoma Bravo	2000.00	258.47	7.29	-28.43
16-Mar-20	Everwise	Torch Leadership Labs	-	-	-	-
06-Mar-20	Unitek Learning	The Vistria Group	_	-	-	-
03-Mar-20	AcademyX	Learn iT	-	-	-	-



Corporate IT Training and Educational Services - November 2020

Appendix

Public Basket Contact Information



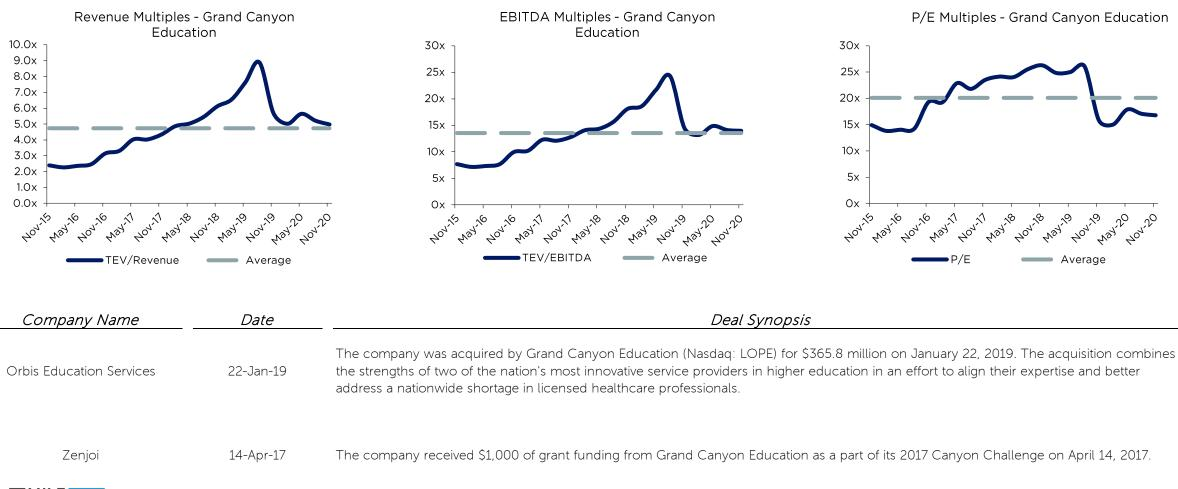
Grand Canyon Education

Grand Canyon Education Inc is an American forprofit educational company that operates a private university in Phoenix, Arizona, as well as online educational programs.

The company offers undergraduate and postgraduate degree programs, including business, education, nursing and health, and liberal arts. Grand Canyon Education's on-campus program enrolls approximately 15,000 students, while its online program enrolls over 50,000 students. The university's undergraduate programs enroll approximately 60% of its overall student base and is the largest revenue driver for the company.



Grand Canyon Education



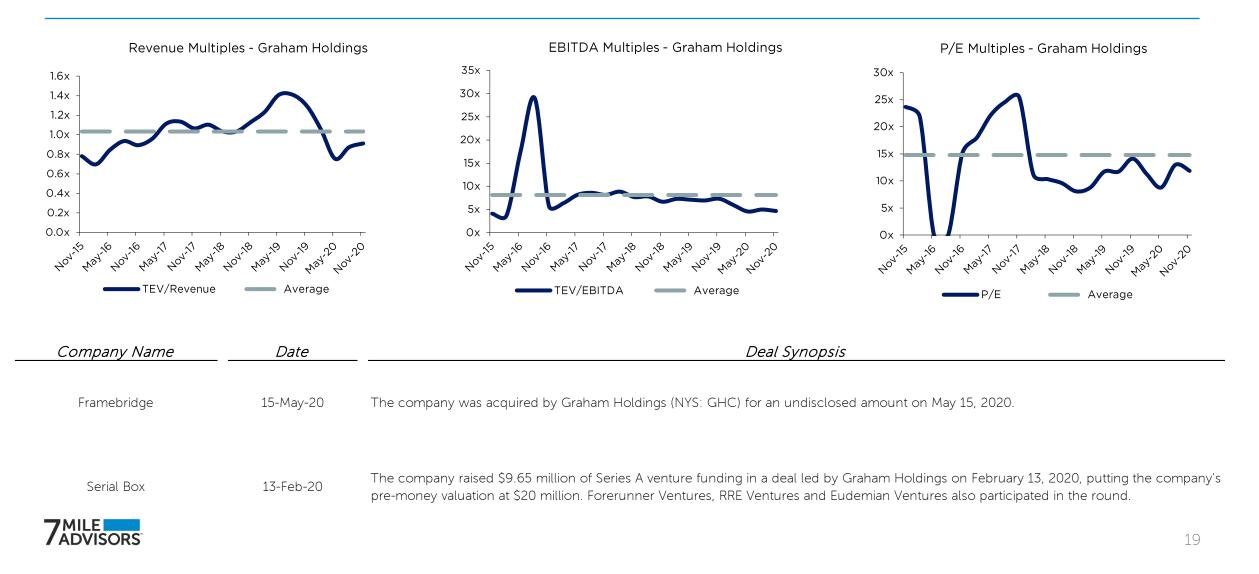


Graham Holdings Graham Holdings Co.

is a diversified education and media company made up of subsidiaries. Firm operations include educational services; television broadcasting; online, print, and local news; home health and hospice care; and manufacturing. The company's six segments are Kaplan International, Kaplan Higher Education, Kaplan Test Preparation, Kaplan Professional (U.S.), Television Broadcasting, and Other Activities (including home health, hospice services, and manufacturing). The majority of revenue comes from the Kaplan International segment, which includes higher education, test preparation, language instruction, and professional training. A large portion of company revenue also comes from the television broadcasting segment through advertising.



Graham Holdings



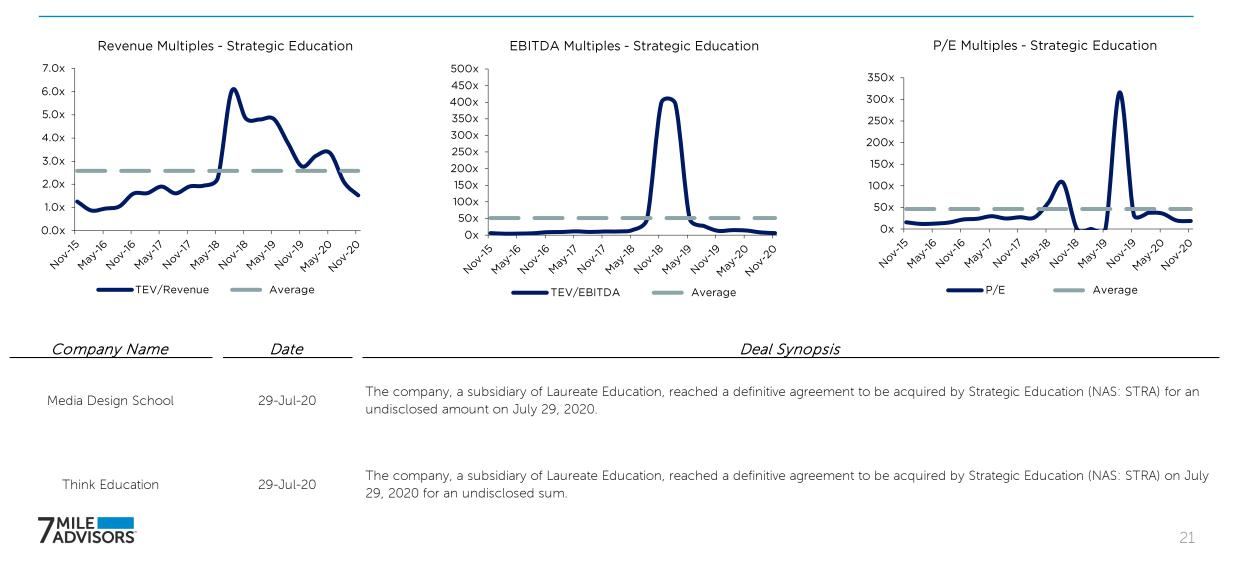
Strategic Education

Strategic Education Inc is engaged in providing educational services.

It offers flexible and affordable associate, bachelor's, master's, and doctoral programs. Strategic Education provides courses in the eastern United States. The group operates through segments namely: Strayer University Segment, Capella University Segment, Non-Degree Programs Segment.



Strategic Education



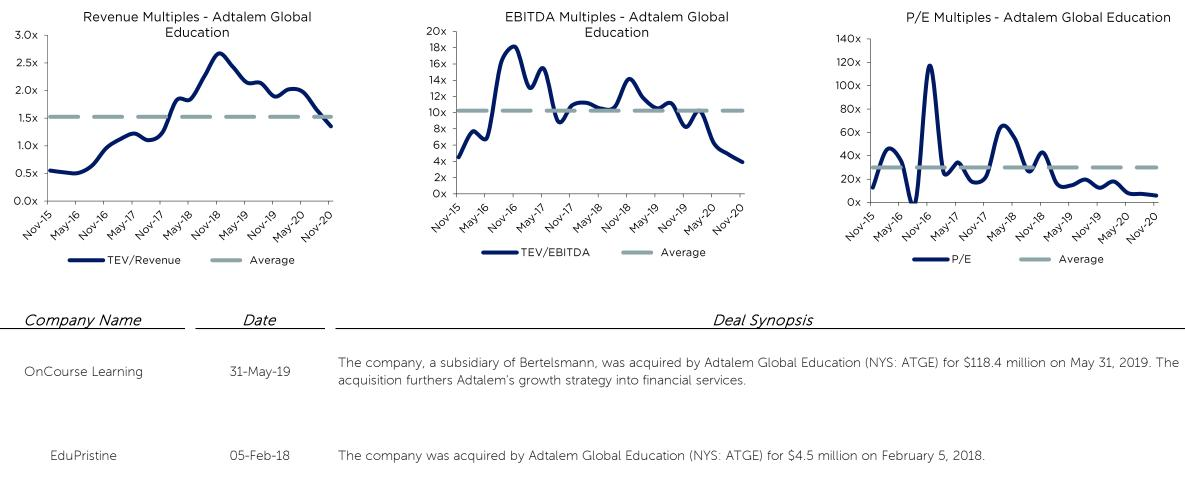
Adtalem Global Education

Adtalem Global Education Inc is an American forprofit educational company that operates various university and educational programs.

The company runs eight colleges and universities that specialize in business, medicine, education, and nursing degree programs. DeVry Education Group has over 90 campuses as well as online courses that offer associate, bachelor, and postgraduate degrees. Enrollment in its business colleges represents almost half of overall student enrollment, followed by technology and healthcare. The company derives the majority of its revenue from student enrollment fees using federal financial aid programs such as Pell Fund grants.



Adtalem Global Education



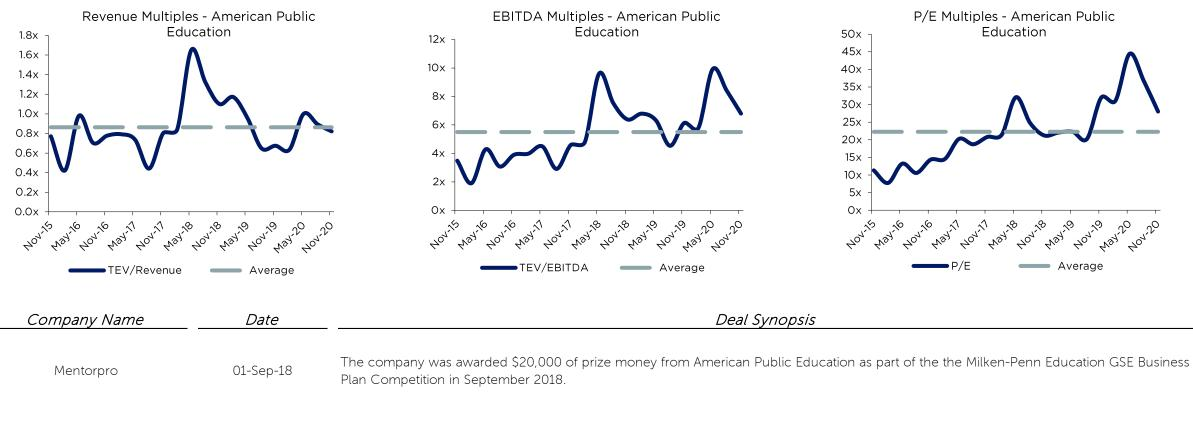


American Public Education American Public Education Inc provides online and on-campus post-secondary education including various undergraduate and graduate degree programs.

The fields of study include business administration, health science, technology, criminal justice, education, liberal arts, national security, military studies, intelligence, and homeland security. There are two reporting segments: American Public Education segment which is the key revenue generator; and Hondros College of Nursing segment. The revenue is generated from net course registrations and enrollment, tuition rate, net tuition, and other fees.



American Public Education



Second Avenue Learning 02-Apr-14 The company received \$1.5 million of financing from American Public Education on April 2, 2014.





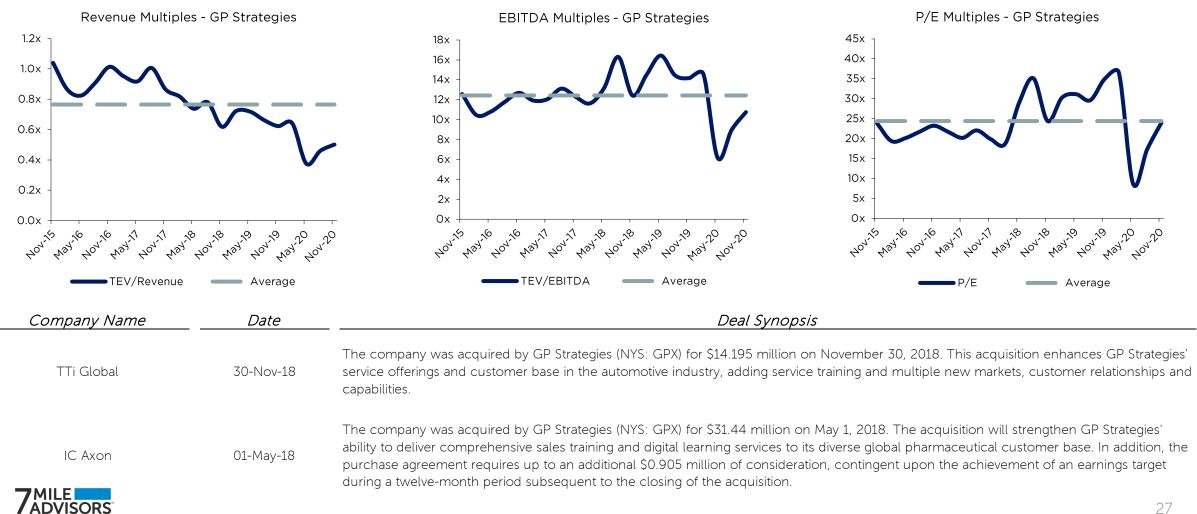
GP Strategies

GP Strategies Corp provides training, e-Learning solutions, management consulting and engineering services.

The company serves companies in the automotive, financial services and insurance, steel, oil and gas, power, chemical, electronics and technology, manufacturing, software, retail, healthcare, education, and food and beverage industries, as well as government agencies. Its training offerings include content and curriculum development, e-Learning, learning and training outsourcing, and documentation development.



GP Strategies

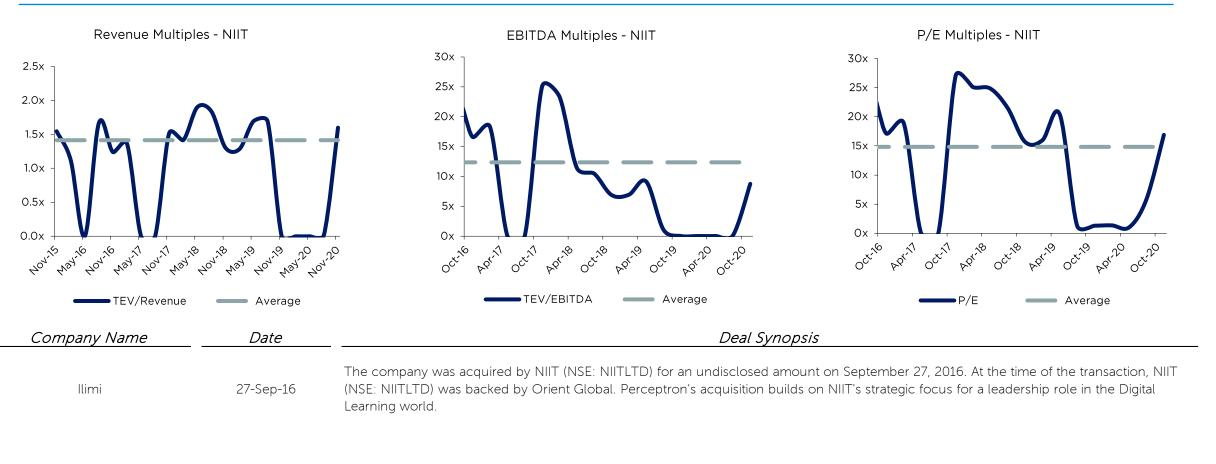


NIIT

NIIT Ltd provides multi-disciplinary learning management and training delivery solutions to corporations, institutions, and individuals globally.

Its business is divided into Corporate learning group, Skills and Careers group, and School learning group. The activities of these divisions include training outsourcing to companies in North America and Europe, courses related to IT, BFSI, KPO, management education, multi-vocational skills, digital media marketing, professional life skills, teaching and education to schools in India. It derives key revenue from offering services to corporate learning group.





Element K 28-Jul-06 The company was acquired by NIIT (BSE:500304) for \$40 million on July 28, 2006.





Contact Info

7MA provides Investment Banking & Advisory Services to the Business Services and Technology Industries globally. We advise on M&A and private capital transactions and provide market assessments and benchmarking.

As a close-knit team with a long history together and a laser focus on our target markets, we help our clients sell their companies, raise capital, grow through acquisitions, and evaluate new markets. Securities offered through 7M Securities LLC.

Leroy Davis, Partner	704.899.5962	leroy@7mileadvisors.com
Tripp Davis, Partner	704.899.5762	tripp@7mileadvisors.com
Andy Johnston, Partner	704.899.5961	andy@7mileadvisors.com
John Cooper, Managing Director	704.973.3996	john@7mileadvisors.com
Mark Landry, Managing Director	561.972.0609	mark@7mileadvisors.com
Ben Lunka, Managing Director	704.496.2995	ben@7mileadvisors.com
Ariail Barker, Director, Sales & Marketing	704.981.2908	ariail@7mileadvisors.com
Kristina Sergueeva, Director	704.899.5149	kristina@7mileadvisors.com
Tim Frye, Director	704.973.3994	tim@7mileadvisors.com
Ben Garber, Vice President	412.626.7898	ben.garber@7mileadvisors.com
Garth Martin, Vice President	704.973.3997	garth.martin@7mileadvisors.com
Nicholas Prendergast, Vice President	704.973.3995	nicholas@7mileadvisors.com
Ben Bruggeworth, Vice President, Business Development	704.365.8859	ben.bruggeworth@7mileadvisors.com
Emily Halstenberg, Marketing & Sales Manager	704.409.9912	emily@7mileadvisors.com
Marty Johnson, Senior Associate	704.973.3999	marty@7mileadvisors.com
Sydney Scadden, Senior Associate	704.973.3998	sydney@7mileadvisors.com
Steve Buffington, Associate	704.960.1828	steve@7mileadvisors.com
Dennis Fox, Associate	704.706.9168	dennis@7mileadvisors.com
Nic Anderle, Analyst	704.826.7492	nic.anderle@7mileadvisors.com
Luke Perda, Analyst	704.851.4013	luke.perda@7mileadvisors.com
Robin Siegel, Analyst	704.285.8173	robin@7mileadvisors.com
Sawyer Willingham, Analyst	704.285.8171	sawyer.willingham@7mileadvisors.com

