7 Mile Advisors



Sectorwatch: IT Security

October 2020



IT Security

- 4 Sector Dashboard
- 5 Public Basket Overview
- 6 Public Basket Performance
- 8 Operational Metrics
- **11** Vacation Comparison
- 14 Recent Deals
- 15 Appendix



7 Mile Advisors appreciates the opportunity to present this confidential information to the Company. This document is meant to be delivered only in conjunction with a verbal presentation, and is not authorized for distribution. Please see the Confidentiality Notice & Disclaimer at the end of the document. All data cited in this document was believed to be accurate at the time of authorship and came from publicly available sources. Neither 7 Mile Advisors nor 7M Securities make warranties or representations as to the accuracy or completeness of third-party data contained herein. This document should be treated as confidential and for the use of the intended recipient only. Please notify 7 Mile Advisors if it was distributed in error.

Overview

7MA provides Investment Banking & Advisory Services to the Business Services and Technology Industries globally.

We advise on M&A and private capital transactions and provide market assessments and benchmarking. As a close-knit team with a long history together and a laser focus on our target markets, we help our clients sell their companies, raise capital, grow through acquisitions, and evaluate new markets.

We publish our sectorwatch, a review of M&A and operational trends in the industries we focus.

DASHBOARD

- Summary metrics on the sector
- Commentary on market momentum by comparing the most recent 12-month performance against the last 3-year averages.

PUBLIC BASKET PERFORMANCE

• Summary valuation and operating metrics for a basket of comparable public companies.

VALUATION COMPARISON

• Graphical, detailed comparison of valuation multiples for the public basket.

RECENT DEALS

• The most recently announced deals in the sector

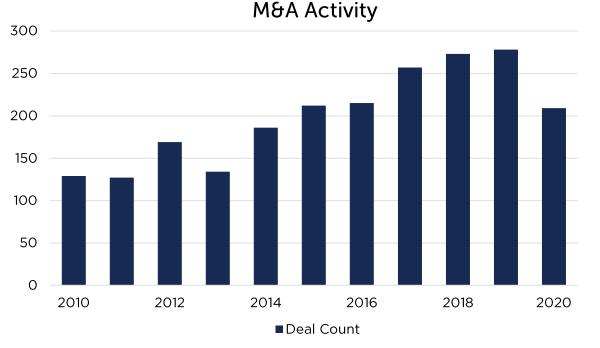


Dashboard

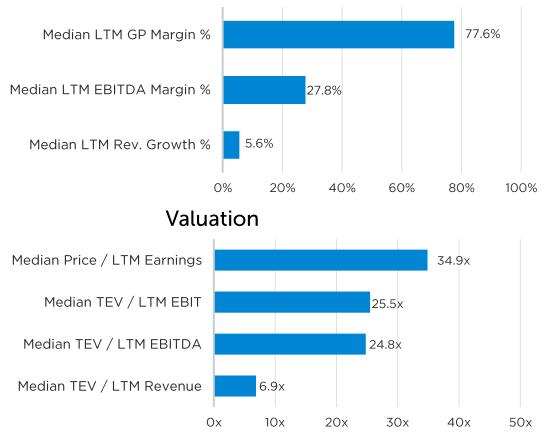
REVENUE GROWTH MOMENTUM

-1.4%

1 - year revenue growth compared to revenue growth average for last 3 years - Current revenue growth rate is less than the average of the last 3 years, indicating that the market may be flattening or declining



Operating Metrics





Public Basket Overview



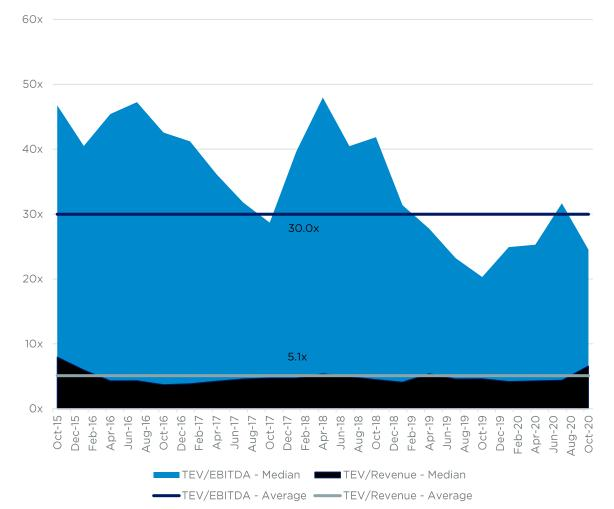


LTM EBITDA \$m	LTM Rev \$m	Rev Growth YoY	GP %	EBITDA %	TEV / Rev X	TEV / EBITDA X	# FTEs	Rev / FTE \$k
654	2,354	20.4%	77.6%	27.8%	6.9x	24.8x	7,756	304
1,029	2,045	3.5%	89.2%	50.3%	7.0x	13.9x	5,258	389
525	1,567	4.4%	80.7%	33.5%	3.9x	11.5x	6,854	229
125	451	15.7%	84.2%	27.8%	7.6x	27.2x	1,380	327
132	928	6.5%	64.7%	14.3%	3.5x	24.2x	3,200	290
1	205	-39.9%	38.3%	0.6%	8.3x	1405.5x	1,316	156
28	563	5.6%	55.7%	4.9%	1.2x	25.2x	2,685	210
	\$m 654 1,029 525 125 132 1	\$m \$m 654 2,354 1,029 2,045 525 1,567 125 451 132 928 1 205	\$m \$m YoY 654 2,354 20.4% 1,029 2,045 3.5% 525 1,567 4.4% 125 451 15.7% 132 928 6.5% 1 205 -39.9%	\$m \$m YoY GP % 654 2,354 20.4% 77.6% 1,029 2,045 3.5% 89.2% 525 1,567 4.4% 80.7% 125 451 15.7% 84.2% 132 928 6.5% 64.7% 1 205 -39.9% 38.3%	\$m\$mYoYGP %EBITDA %6542,35420.4%77.6%27.8%1,0292,0453.5%89.2%50.3%5251,5674.4%80.7%33.5%12545115.7%84.2%27.8%1329286.5%64.7%14.3%1205-39.9%38.3%0.6%	\$m\$mYoYGP %EBITDA %IEV / Rev X6542,35420.4%77.6%27.8%6.9x1,0292,0453.5%89.2%50.3%7.0x5251,5674.4%80.7%33.5%3.9x12545115.7%84.2%27.8%7.6x1329286.5%64.7%14.3%3.5x1205-39.9%38.3%0.6%8.3x	\$m\$mYoYGP %EBITDA %FEV 7 Rev XEBITDA X6542,35420.4%77.6%27.8%6.9x24.8x1,0292,0453.5%89.2%50.3%7.0x13.9x5251,5674.4%80.7%33.5%3.9x11.5x12545115.7%84.2%27.8%7.6x27.2x1329286.5%64.7%14.3%3.5x24.2x1205-39.9%38.3%0.6%8.3x1405.5x	\$m\$mYoYGP %EBIDA %IEV / Rev XEBITDA X#FTES6542,35420.4%77.6%27.8%6.9x24.8x7.7561,0292,0453.5%89.2%50.3%7.0x13.9x5,2585251,5674.4%80.7%33.5%3.9x11.5x6,85412545115.7%84.2%27.8%7.6x27.2x1,3801329286.5%64.7%14.3%3.5x24.2x3,2001205-39.9%38.3%0.6%8.3x1405.5x1,316

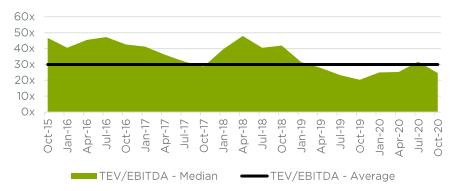
Average	6,512	356	1,159	2.3%	70.1%	22.7%	5.5x	218.9x	4,064	272
Median	3,414	132	928	5.6%	77.6%	27.8%	6.9x	24.8x	3,200	290
share price as of 200et20										

share price as of 300ct20

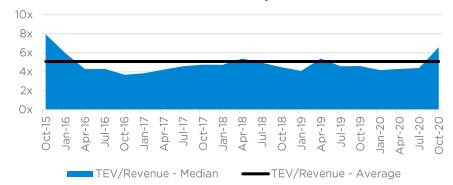




Public EBITDA Multiples over Time



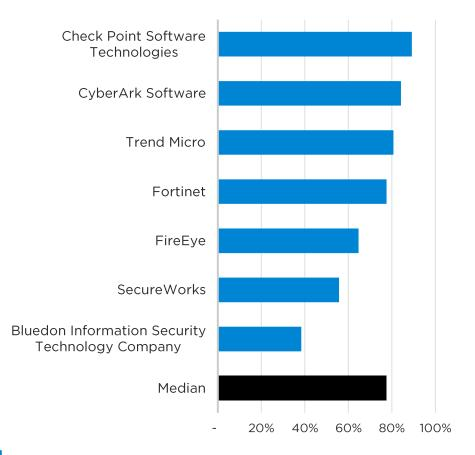
Public Revenue Multiples over Time



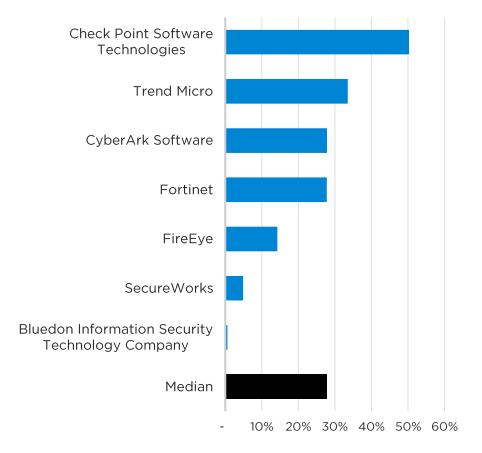


Operational Metrics

LTM Gross Profit Margin %

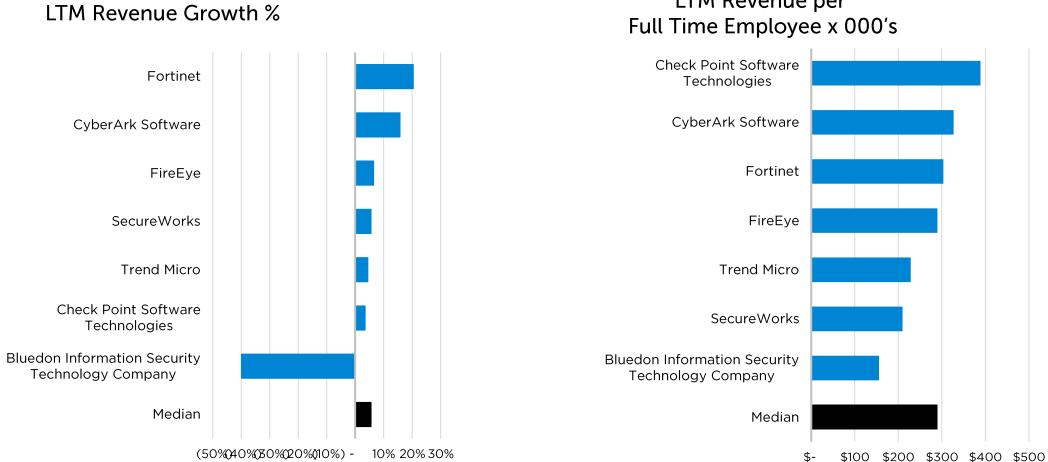


LTM EBITDA %





Operational Metrics

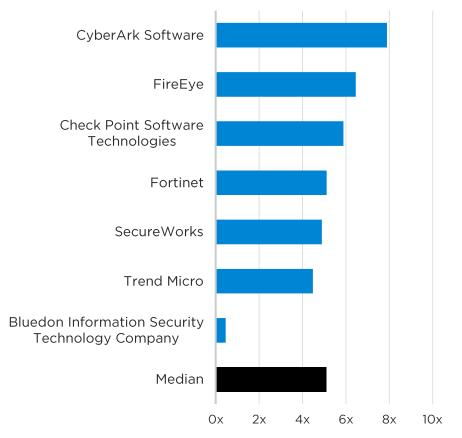


LTM Revenue per

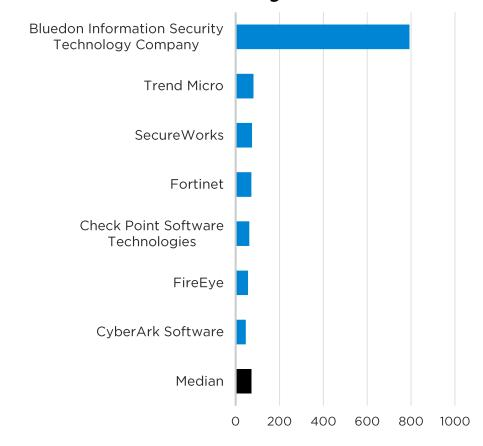


Operational Metrics

Accounts Receivable Turnover

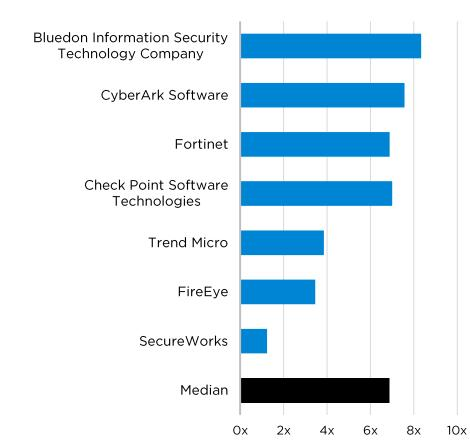


Average Days Sales Outstanding



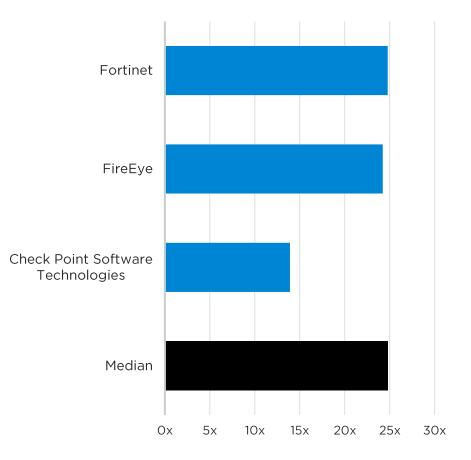


Valuation



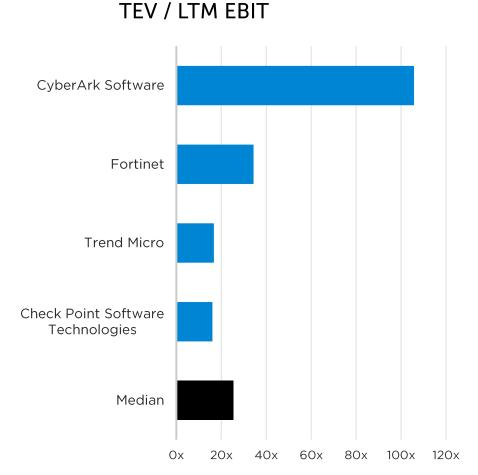
TEV / LTM Revenue

TEV / LTM EBITDA

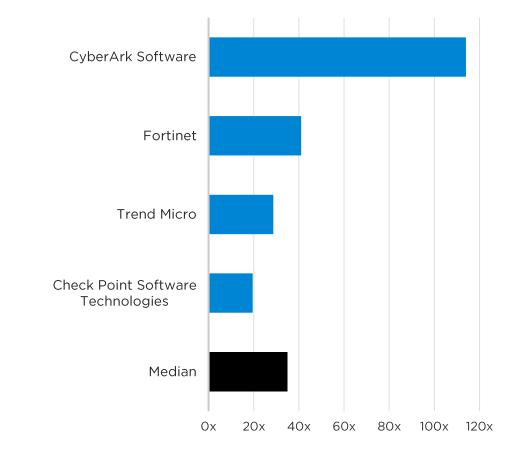




Valuation

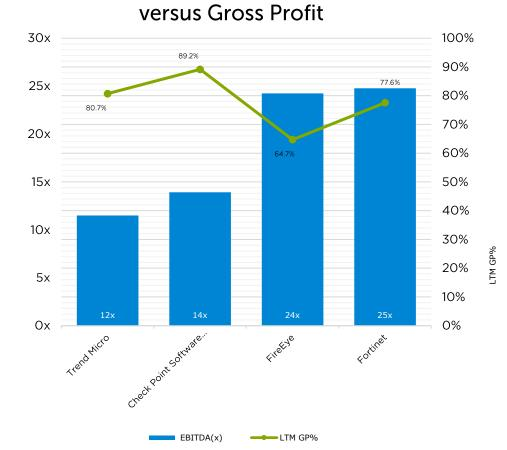


Price / LTM Earnings





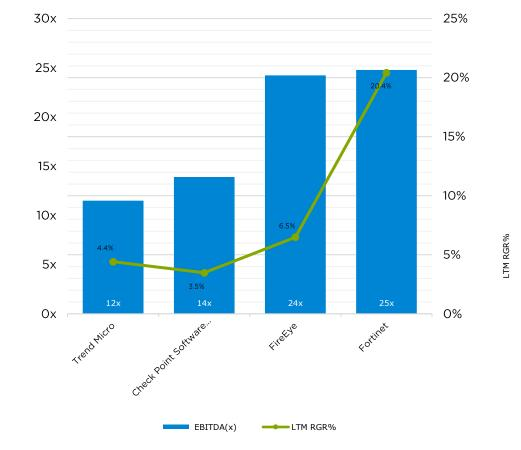
Valuation



Historical Valuation Multiples

Historical Valuation Multiples versus Revenue Growth Rate

EBITDA(x)



EBITDA(x)

7 ADVISORS

Recent Transactions

Date	Target	Buyer / Investor	Total Transaction Value	Target Revenue	TEV / Revenue	TEV / EBITDA
29-Oct-20	Nucleus Cyber	archTIS	9.75	-		_
27-Oct-20	Pondurance	Newlight Partners	5.75	-		
26-Oct-20	Forcepoint	Francisco Partners	-	_	_	_
26-Oct-20	PCI Strategic Management	AE Industrial Partners	-	-	-	-
22-Oct-20	SEC Consult	Atos	-	_	_	_
21-Oct-20	FICO (Cyber Risk Score Business)	Genstar Capital	-	-	-	-
20-Oct-20	eCom Solutions	PlanNet21	_	_	_	_
19-Oct-20	128 Technology	Juniper Networks	450.00	-	-	-
13-Oct-20	Digital Security	Atos	-	-	-	-
13-Oct-20	Managed Sentinel	BlueVoyant		-	-	-
13-Oct-20	Swascan	Tinexta	-	-	-	-
07-Oct-20	Cyveillance	ZeroFox	-	-	-	-
07-Oct-20	MTI Technology	Ricoh Company	38.62	-	-	-
05-Oct-20	Tier One Technology Partners	Domain Computer Services	-	-	-	-
02-Oct-20	Stronghold Cyber Security	Appalachia Technologies	-	-	-	-
01-Oct-20	7Layers	FASTWEB	-	-	-	-
01-Oct-20	JSonar	Imperva	-	-	-	-
01-Oct-20	Netwrix	TA Associates Management	-	-	-	-
23-Sep-20	Preempt Security	CrowdStrike	96.00	-	-	-
27-Aug-20	Signal Sciences	Fastly	775.00	-	-	-
28-Sep-20	Awake Security	Arista Networks	-	-	-	-
28-Sep-20	Pulse Secure	Clearlake Capital Group	-	-	-	-
23-Sep-20	Clear Skies Security	Cerberus Cyber Sentinel	-	-	-	-
22-Sep-20	Delve	SecureWorks	-	-	-	-
17-Sep-20	Crypsis	Palo Alto Networks	265.00	-	-	-
17-Sep-20	Plurilock	#ENTITYNOTFOUND	_	-	-	-
16-Sep-20	1440 Security	Avertium	-	-	-	-
12-Sep-20	Nehemiah Security	Providence Equity Partners	-	-	-	-



IT Security - October 2020

Appendix

Public Basket Contact Information





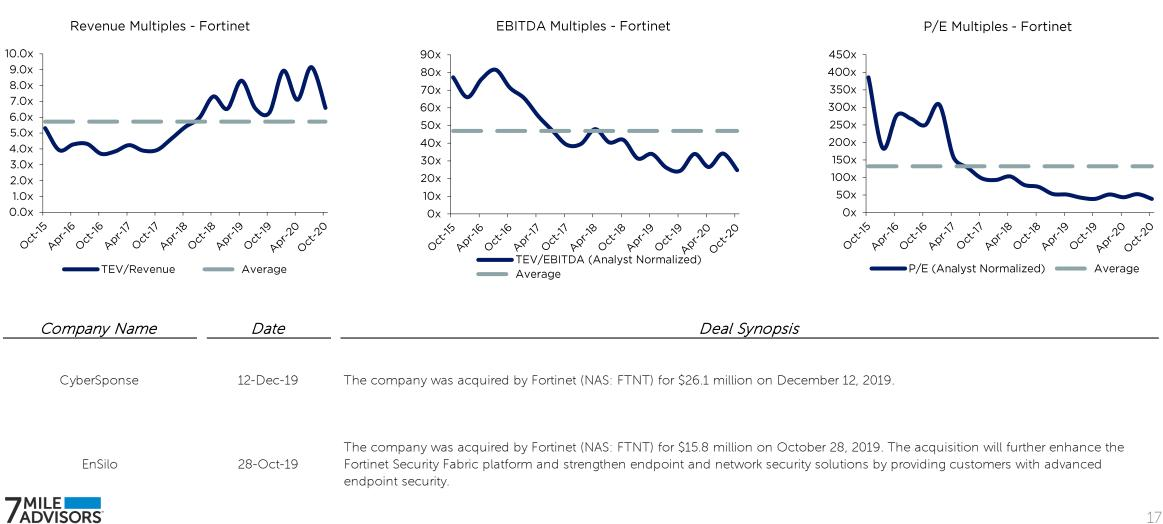
Fortinet

Fortinet is a cybersecurity vendor that sells products, support, and services to small and midsize businesses, enterprises, and government entities.

Its products include unified threat management appliances, firewalls, network security, and its security platform, Security Fabric. Services revenue is primarily from FortiGuard security subscriptions and FortiCare technical support. At the end of 2019, products were 37% of revenue and services were 63% of sales. The California-based company sells products worldwide, with the Americas representing 43% of sales in 2019.







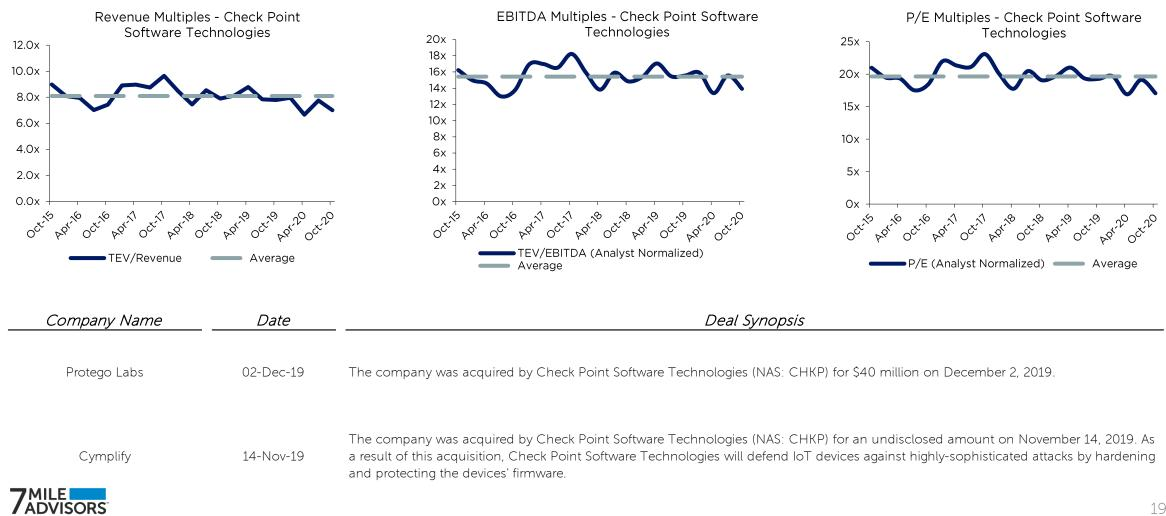
Check Point Software Technologies

Check Point Software Technologies is a pureplay cybersecurity vendor.

The company offers solutions for network, endpoint, cloud, and mobile security in addition to security management. Check Point, a software specialist, sells to enterprises, businesses, and consumers. At the end of 2017, 47% of its revenue was from the Americas, 36% from Europe, and 17% from Asia-Pacific, Middle East, and Africa. The firm, based in Tel Aviv, Israel, was founded in 1993 and has about 5,000 employees.



Check Point Software Technologies



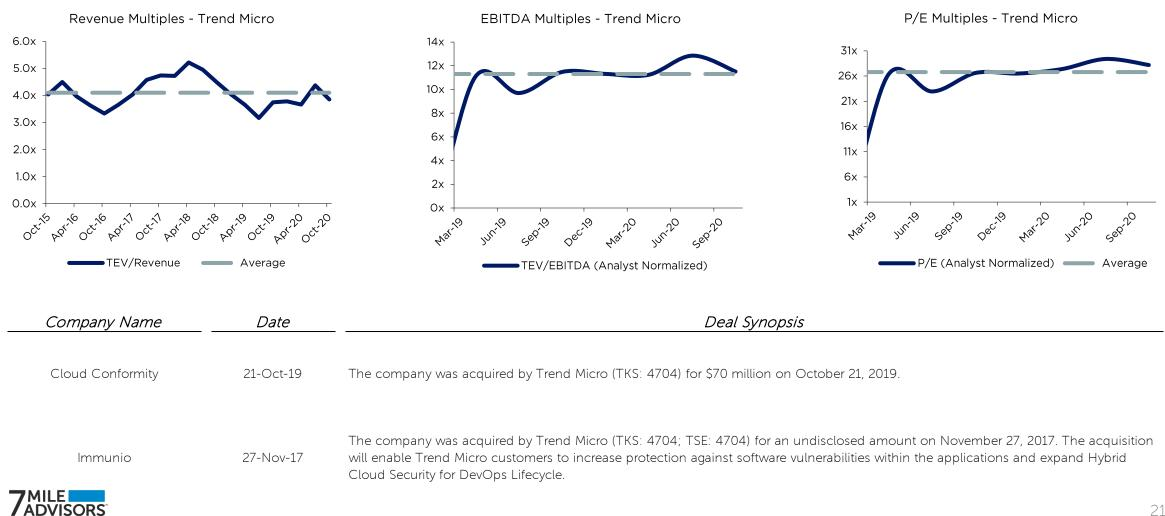
Trend Micro

Trend Micro provides antivirus and other security products that protect the flow of information on PCs, file servers, e-mail servers, and the Internet gateway.

Sales have averaged 75% annual growth over the past decade. Customers include British Airways, Merrill Lynch, Microsoft, Pacific Bell, and governmental agencies in the United States and Japan.



Trend Micro



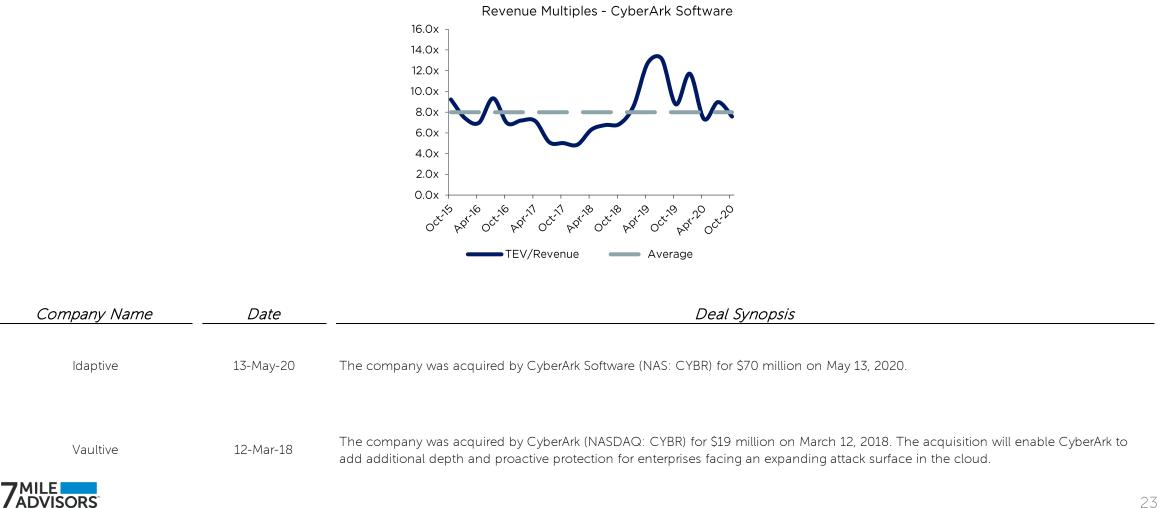
CyberArk Software

CyberArk Software Ltd provides Information technology security solutions to protect data, infrastructure, and assets across the enterprise.

The company software solutions focused on protecting privileged accounts, credentials, and secrets. Its products and services include Enterprise Password Vault, Privileged Session Manager, Privileged Threat Analytics, CyberArk Privilege Cloud. The company provides a solution on Audit and Compliance, Security and Risk Management, Industry Solutions. Geographically, it generates maximum revenue from the United States and also has a presence in the United Kingdom; Europe, the Middle East and Africa and Other countries.



CyberArk Software



23



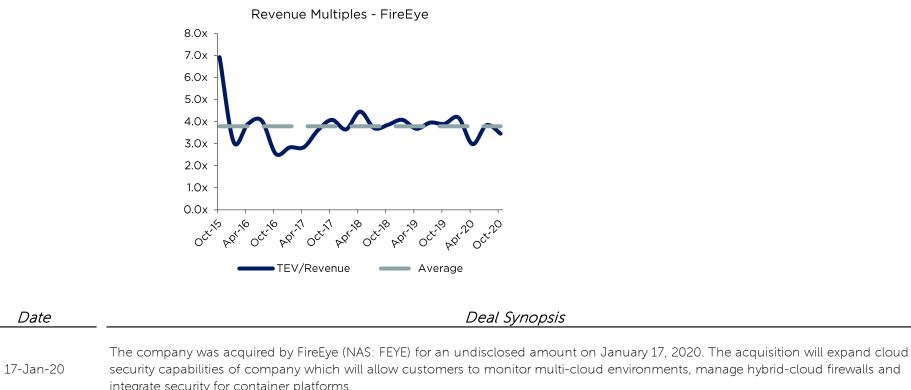
FireEye

FireEye is a pure-play cybersecurity firm that offers solutions for networks, endpoints, and email.

FireEye's products for on-premises and cloud-based security are supplemented by its services division, with its Mandiant consulting group as a main player in the market for breach responses and security assessments. The company's security experts can be used on-demand by customers and help FireEye innovative its product offerings. The California-based company sells products worldwide, was founded in 2004, and went public in 2013.









Company Name

Cloudvisory

security capabilities of company which will allow customers to monitor multi-cloud environments, manage hybrid-cloud firewalls and integrate security for container platforms.

The company was acquired by FireEye (NAS: FEYE) for an estimated \$264.9 million through a combination of stock and cash on May 28-May-19 Verodin 28, 2019.



Public Basket Bluedon Information Security Technology Company

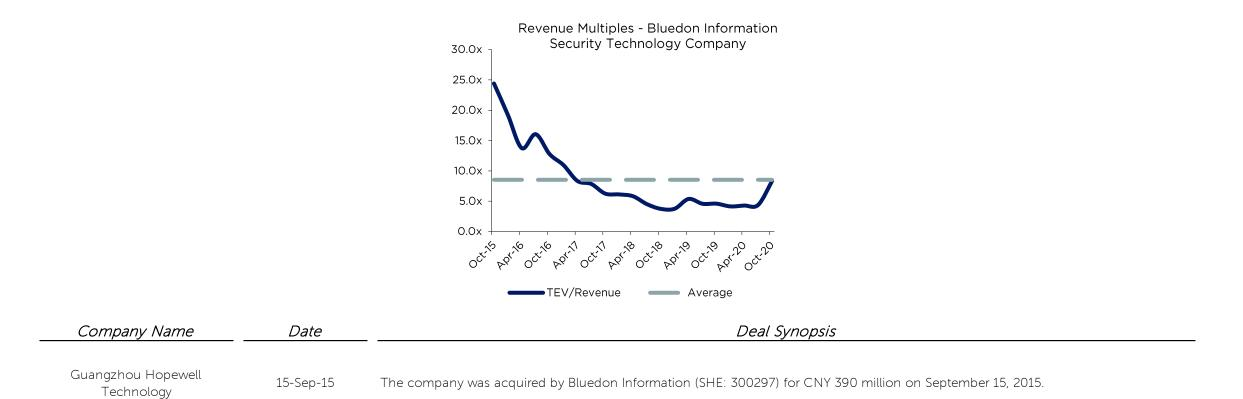
Bluedon Information Security Technology Company

Bluedon Information Security Technologies Co Ltd provides information security solutions in China.

The company covers security solutions, security services, and security operations by providing one-stop information security solutions for customers in all major industries. The company offers a broad range of products grouped into major product categories namely border security, security management, audit security, application security, confidential inspection products, education industry products, mobile security and emergency industry products.



Public Basket Bluedon Information Security Technology Company





SecureWorks

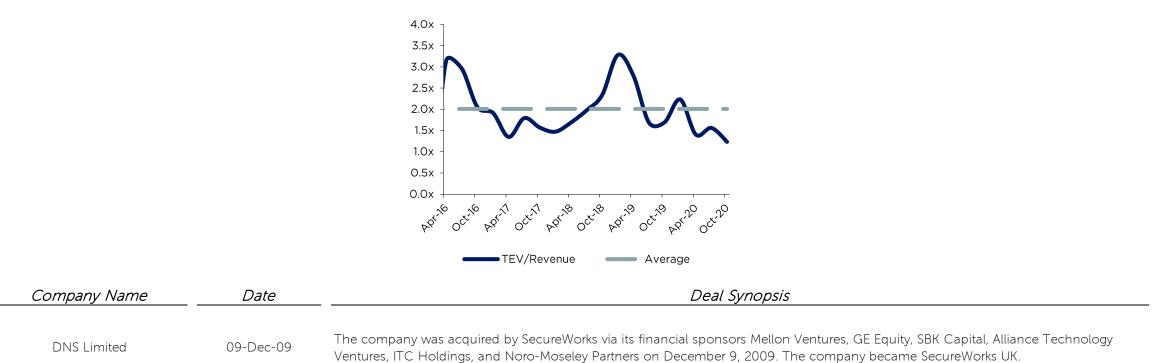
SecureWorks Corp is a provider of intelligencedriven information security solutions exclusively focused on protecting its clients from cyber-

attacks.

Its solutions enable organizations to fortify their cyber defenses to prevent security breaches. The company's solutions include managed security, threat intelligence, security and risk consulting, and incident response. Its solutions enable organizations to fortify their cyber defenses to prevent security breaches, detect malicious activity in real time, prioritize and respond to security incidents, and predict emerging threats.



SecureWorks



Revenue Multiples - SecureWorks



Contact Info

7MA provides Investment Banking & Advisory Services to the Business Services and Technology Industries globally. We advise on M&A and private capital transactions and provide market assessments and benchmarking.

As a close-knit team with a long history together and a laser focus on our target markets, we help our clients sell their companies, raise capital, grow through acquisitions, and evaluate new markets. Securities offered through 7M Securities LLC.

