7 Mile Advisors



Sectorwatch: Advanced Analytics

September 2020



Advanced Analytics

- 4 Sector Dashboard
- 5 Public Basket Overview
- 6 Public Basket Performance
- 8 Operational Metrics
- **11** Vacation Comparison
- 14 Recent Deals
- 15 Appendix



7 Mile Advisors appreciates the opportunity to present this confidential information to the Company. This document is meant to be delivered only in conjunction with a verbal presentation, and is not authorized for distribution. Please see the Confidentiality Notice & Disclaimer at the end of the document. All data cited in this document was believed to be accurate at the time of authorship and came from publicly available sources. Neither 7 Mile Advisors nor 7M Securities make warranties or representations as to the accuracy or completeness of third-party data contained herein. This document should be treated as confidential and for the use of the intended recipient only. Please notify 7 Mile Advisors if it was distributed in error.

Overview

7MA provides Investment Banking & Advisory Services to the Business Services and Technology Industries globally.

We advise on M&A and private capital transactions and provide market assessments and benchmarking. As a close-knit team with a long history together and a laser focus on our target markets, we help our clients sell their companies, raise capital, grow through acquisitions, and evaluate new markets.

We publish our sectorwatch, a review of M&A and operational trends in the industries we focus.

DASHBOARD

- Summary metrics on the sector
- Commentary on market momentum by comparing the most recent 12-month performance against the last 3-year averages.

PUBLIC BASKET PERFORMANCE

• Summary valuation and operating metrics for a basket of comparable public companies.

VALUATION COMPARISON

• Graphical, detailed comparison of valuation multiples for the public basket.

RECENT DEALS

• The most recently announced deals in the sector



Dashboard

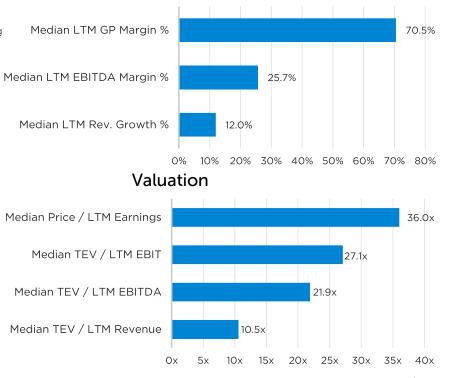
REVENUE GROWTH MOMENTUM

-2.0%

1 - year revenue growth compared to revenue growth average for last 3 years - Current revenue growth rate is less than the average of the last 3 years, indicating that the market may be flattening or declining



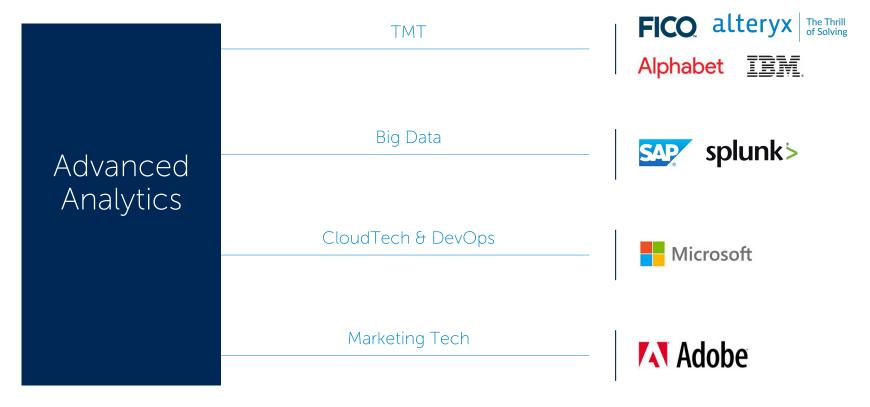
Operating Metrics





4

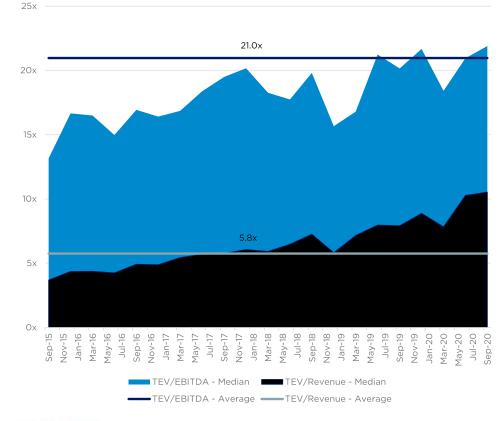
Public Basket Overview





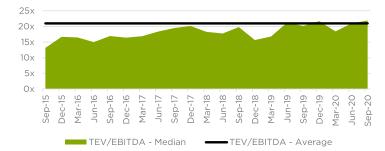
Company	TEV \$m	LTM EBITDA \$m	LTM Rev \$m	Rev Growth YoY	GP %	EBITDA %	TEV / Rev X	TEV / EBITDA X	# FTEs	Rev / FTE \$k
Alteryx	7,416	11	465	50.1%	90.4%	2.4%	16.0x	573.2x	1,478	315
Fair Isaac	13,061	315	1,226	10.3%	71.0%	25.7%	10.7×	41.5x	4,029	304
Splunk	30,197	-496	2,343	14.6%	78.8%	-21.2%	12.9x	N/A	5,800	404
Accenture	131,763	8,016	44,547	4.4%	31.4%	18.0%	3.0x	15.5×	513,000	87
SAP	193,482	8,893	31,066	7.4%	70.5%	28.6%	6.2x	21.8x	101,150	307
Adobe Systems	229,622	4,743	12,436	16.8%	86.0%	38.1%	18.5x	47.2x	22,634	549
International Business Machines	161,732	14,919	75,498	-3.0%	47.8%	19.8%	2.1x	10.8x	381,100	198
Alphabet	875,828	45,996	166,030	12.0%	54.2%	27.7%	5.3x	19.0x	123,048	1,349
Microsoft	1,507,181	68,423	143,015	13.6%	67.8%	47.8%	10.5x	22.0x	144,000	993
Average	350,031	16,758	52,958	14.0%	66.4%	20.8%	9.5x	93.9x	144,027	501
Median	161,732	8,016	31,066	12.0%	70.5%	25.7%	10.5x	21.9x	101,150	315
share price as of 28Sep20										



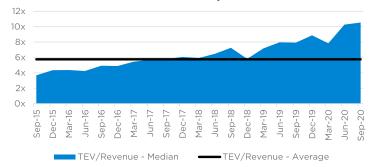




Public EBITDA Multiples over Time



Public Revenue Multiples over Time

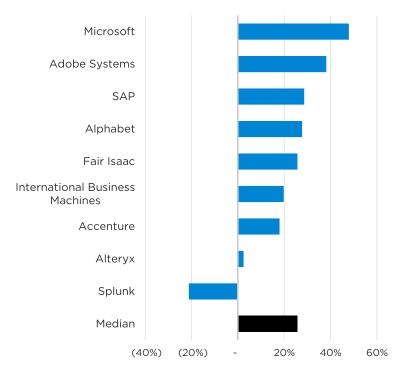


Operational Metrics

Alteryx Adobe Systems Splunk Fair Isaac SAP Microsoft Alphabet International Business Machines Accenture Median 20% 40% 60% 80% 100%

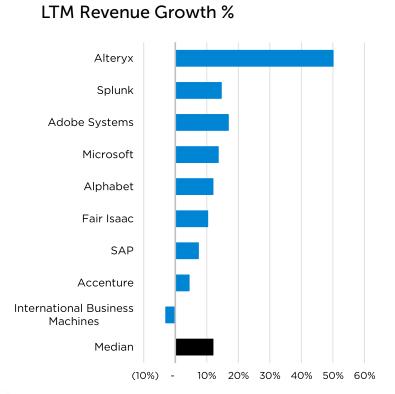
LTM Gross Profit Margin %

LTM EBITDA %

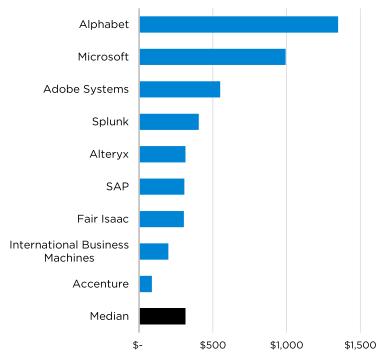




Operational Metrics



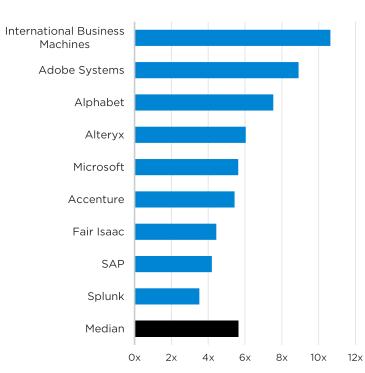
LTM Revenue per Full Time Employee x 000's



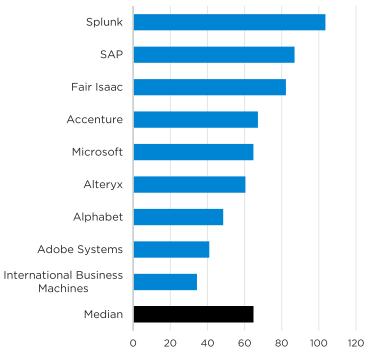


Operational Metrics

Accounts Receivable Turnover

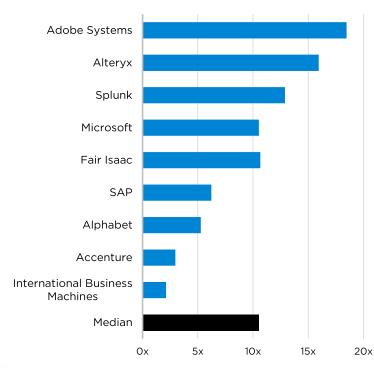


Average Days Sales Outstanding



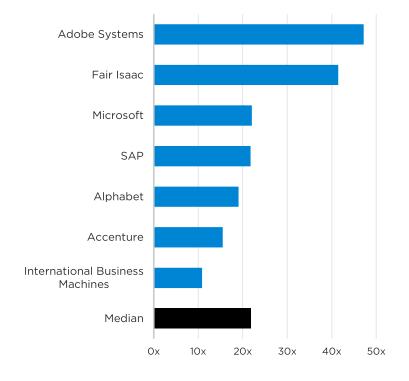


Valuation



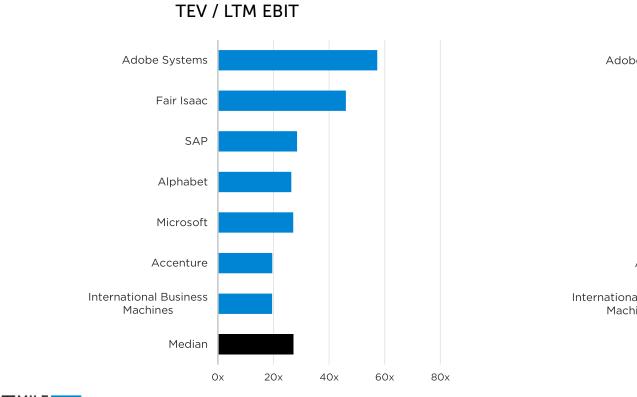
TEV / LTM Revenue

TEV / LTM EBITDA

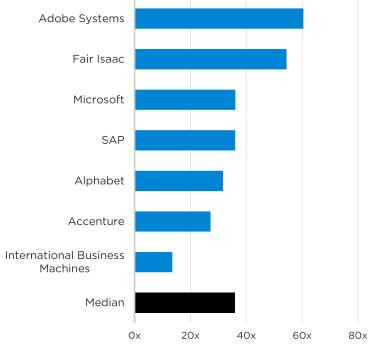




Valuation

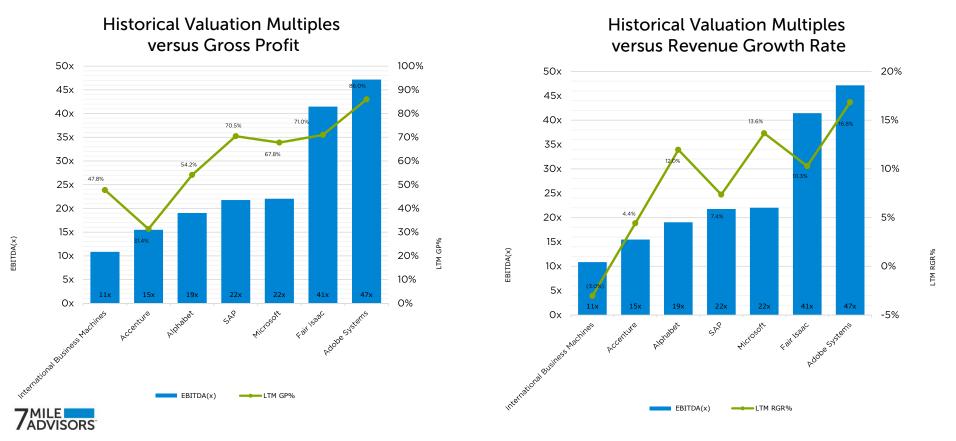


Price / LTM Earnings





Valuation



Recent Transactions

Date	Target	Buyer	Total Transaction Amount	Target Revenue	TEV / Revenue	TEV / EBITDA
24-Sep-20	GPredictive	CrossEngage	-	-	-	-
22-Sep-20	Roam Analytics	Pamplona Capital Management	-	-	-	-
09-Sep-20	Fourth Technologies	Mission Mining	-	-	-	-
08-Sep-20	Fourcast by Devoteam	Devoteam	-	-	-	-
17-Aug-20	GreenBay Technologies	AlpInvest Partners	-	-	-	-
11-Aug-20	NexLP	Gallant Capital	-	-	-	-
05-Aug-20	Coda Global	BC Partners	-	-	-	-
30-Jul-20	Resci	Endurance International Group	35.00	-	-	-
24-Jul-20	FreightWaves	Kayne Anderson Capital Advisors	30.00	-	-	-
23-Jul-20	Proxem	Dassault Systemes	-	-	-	-
15-Jul-20	HVH Precision Analytics	Eversana	-	-	-	-
13-Jul-20	Predictive Partner	Jobvite	-	-	-	-
09-Jul-20	eSoftThings	Lacroix Group	-	-	-	-
07-Jul-20	Avant (Online Lending Firm)	Specialty Program Group	-	-	-	-
06-Jul-20	Wyzerr	PopCom	-	-	-	-
01-Jul-20	Verus Analytics	Kroll	-	-	-	-
30-Jun-20	Antecipa	XP Inc	-	-	-	-
26-May-20	IoTBox	TnP Consultants	-	-	-	-
15-May-20	Close Communications	Mphase Technologies	-	-	-	-
15-May-20	T4G	MNP	-	-	-	-
06-Jun-20	CyberX	Microsoft	-	-	5.07	-
04-May-20	City IQ	Ubicquia	-	-	-	-
01-May-20	VMock	The University of Virginia	-	-	-	-
30-Apr-20	Barquin Solutions	Battle Investment Group	-	-	-	-
22-Apr-20	Miner & Kasch	zData	-	-	-	-
22-Apr-20	Saracus Consulting	Maxburg Capital Partners	-	-	-	-
17-Apr-20	Brightmaven	Mohawk Analytics	-	-	-	-
15-Apr-20	Carbon DMP	Glam Holdings	-	-	-	-
30-Mar-20	Strands	CRIF	-	-	-	-
26-Mar-20	AIQ	Alchemist Codes	2.86	-	-	-



Advanced Analytics - September 2020

Appendix

Public Basket Contact Information



15

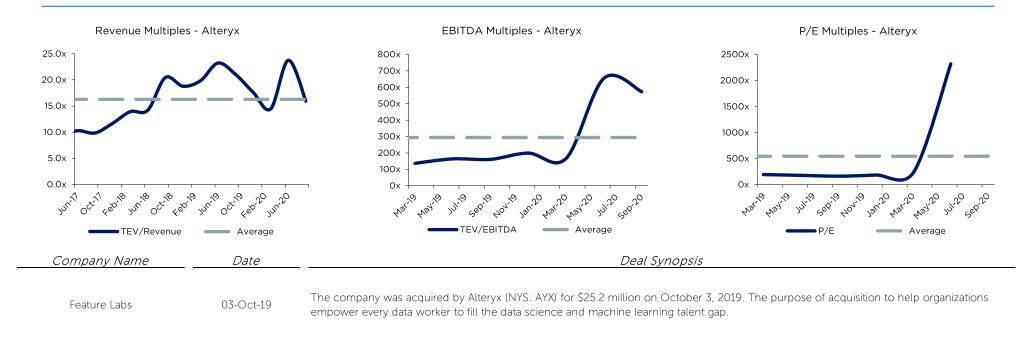
Alteryx

Alteryx Inc is a software company that provides self-service data analytics software.

Its software platform enables organizations to dramatically improve business outcomes and the productivity of business analysts. The firm offers solutions such as advanced analytics, location intelligence, data preparation, technology integrations, and others. The company generates its revenue from the sale of a subscription-based software platform.



Alteryx



ClearStory Data

04-Apr-19

The company was acquired by Alteryx (NYS: AYX) for \$20 million on April 4, 2019. The acquisition creates a natural extension to the Alteryx technology center, needed to support the organization's rapid growth as a leader in the data science and analytics market.



Fair Isaac Corp is a provider of business performance management solutions that allow corporations to automate and improve key decisions.

The firm operates in three segments: applications, which includes preconfigured software for marketing, account origination, and collections; scores, which primarily consists of business-to-business scoring solutions, including the FICO score; and decision management software, composed of analytic and decision management software tools. The company derives revenue from software license agreements and transaction-based fees. The majority of the firm's revenue is generated in the United States, followed by the United Kingdom, Canada, and other countries.



Fair Isaac



QuadMetrics

14-Jun-16

The company was acquired by FICO for \$5.7 million amount on June 14, 2016. In acquiring QuadMetrics, FICO becomes the exclusive licensee of QuadMetrics' intellectual property and pending patents, and gains access to a rich historical pool of development data for additional analytics research.



Splunk

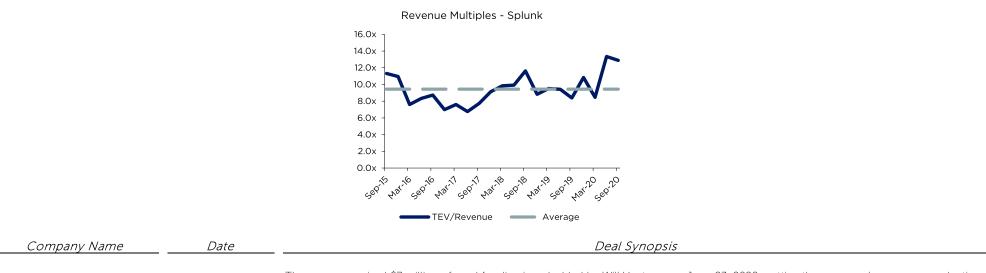
Splunk

Splunk provides software for machine log analysis.

Its flagship solution, Splunk Enterprise, is employed across a multitude of use cases including application management, IT operations, and security. The company has historically deployed its solutions on-premises, but the software-as-a-service delivery model is growing in popularity with Splunk Cloud. The company derives revenue from software licenses, as well as cloud subscriptions, maintenance, and support.



Splunk



Armored Things	23-Jun-20	The company raised \$7 million of seed funding in a deal led by Will Ventures on June 23, 2020, putting the company's pre-money valuation at \$15 million. Rivas Capital, Splunk, Glasswing Ventures, Inovia Capital, and MassVentures also participated in the round. The funds will be used to expand sales and the company's go-to-market strategy.
Streamlio	01-Nov-19	The company was acquired by Splunk (NAS: SPLK) for \$19.8 million on November 1, 2019. The purchase price consisted of \$18.7 million in cash and \$1.1 million in fair value of replacement equity awards attributable to pre-acquisition service.
Z ADVISORS		21

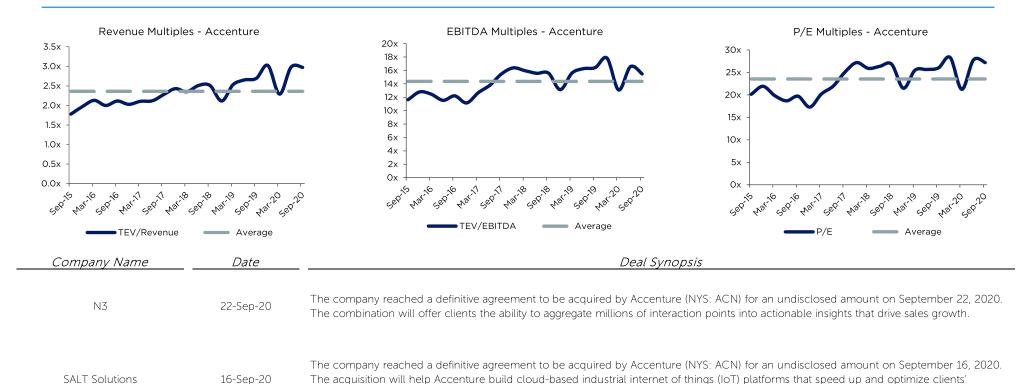
Accenture

Accenture is a leading global IT services firm that provides consulting, strategy, and technology and operational services.

These services run the gamut from aiding enterprises with digital transformation, to procurement services, to software system integration. The company provides its IT offerings to a variety of sectors, including communications, media and technology, financial services, health and public services, consumer products, and resources. Accenture employs just under 500,000 people throughout 200 cities in 51 countries.



Accenture



production and logistics and enable them to reduce quality and waste issues along the entire supply chain.

7ADVISORS

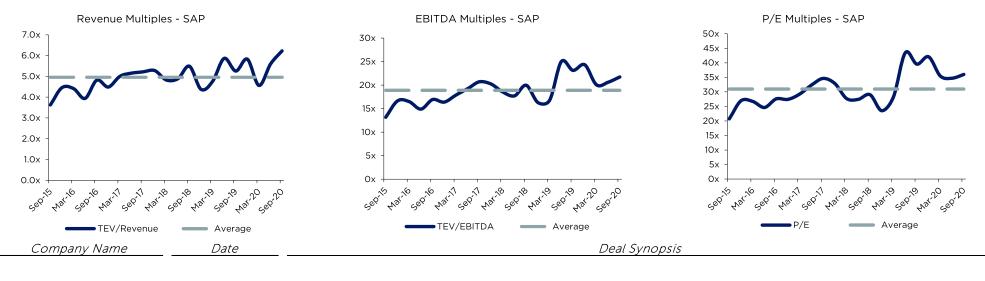
23

SAP

SAP is a global software vendor providing solutions for enterprise resource planning, database management, business intelligence, and vertical-specific software.

Its flagship software products run on SAP's HANA database technology. In fiscal 2019, the company generated roughly 44% of revenue from Europe, the Middle East, and Africa, 41% from the Americas, and 15% from Asia.





Vistex (Illinois) 04-Aug-20

21-Jul-20

The company received an undisclosed amount of financing from SAP on August 4, 2020. This investment in the company showcases SAP's commitment to developing its partner community and reflects the impact that the partner ecosystem has on its overall success.

Crosschq

The company raised \$2.33 million of seed funding from Slack Fund, SAP and Bessemer Venture Partners on July 21, 2020, putting the company's pre-money valuation at \$20 million. GGV Capital, Rocketship and Tiger Global Management also participated in the round. The funds will be used to strengthen the company's core product, grow its team, expand partnerships and focus on building out additional data and analytics capabilities.



Adobe Systems

Public Basket

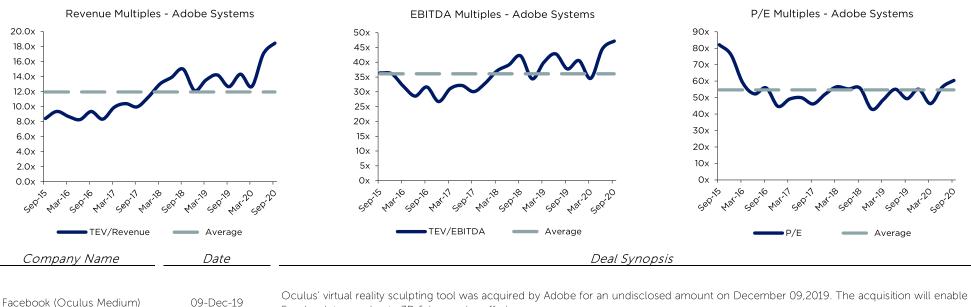
Adobe Systems

Adobe provides content creation, document management, and digital marketing and advertising software and services to creative professionals and marketers for creating, managing, delivering, measuring, optimizing and engaging with compelling content multiple operating systems, devices and media.

The company operates with three segments: digital media content creation, digital experience for marketing solutions, and publishing for legacy products (less than 5% of revenue).



Adobe Systems



Facebook to accelerate 3D & immersive offerings.

Allegorithmic

23-Jan-19

The company was acquired by Adobe Systems (NAS: ADBE) for \$106.1 million on January 23, 2019. With this acquisition, Creative Cloud will benefit from the company's tools that are already helping top gaming, entertainment, retail, and other brands create the textures and materials that give 3D content detail and realism.



International Business Machines

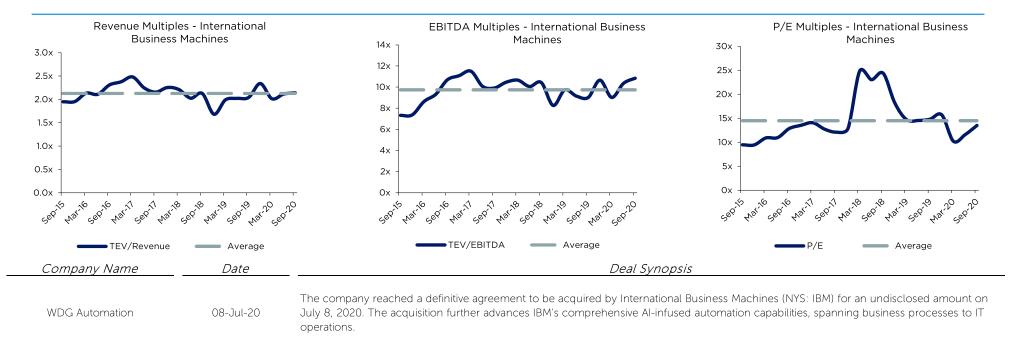
International Business Machines

IBM looks to be a part of every aspect of an enterprise's IT needs.

The company primarily sells infrastructure services (37% of revenue), software (29% of revenue), IT services (23% of revenue) and hardware (8% of revenues). IBM operates in 175 countries and employs approximately 350,000 people. The company has a robust roster of 80,000 business partners to service 5,200 clients--which includes 95% of all Fortune 500. While IBM is a B2B company, IBM's outward impact is substantial. For example, IBM manages 90% of all credit card transactions globally and is responsible for 50% of all wireless connections in the world.



International Business Machines



Spanugo 15-Jun-20 The company reached a definitive agreement to be acquired by International Business Machines (NYS: IBM) for an undisclosed amount on June 15, 2020.



29

Alphabet

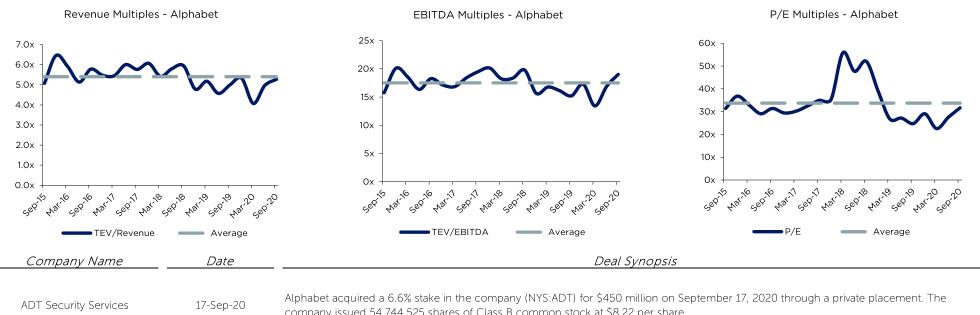
Alphabet

Alphabet is a holding company, with Google, the Internet media giant, as a wholly owned subsidiary.

Google generates 99% of Alphabet revenue, of which more than 85% is from online ads. Google's other revenue is from sales of apps and content on Google Play and YouTube, as well as cloud service fees and other licensing revenue. Sales of hardware such as Chromebooks, the Pixel smartphone, and smart homes products, which include Nest and Google Home, also contribute to other revenue. Alphabet's moonshot investments are in its other bets segment, where it bets on technology to enhance health (Verily), faster Internet access to homes (Google Fiber), self-driving cars (Waymo), and more. Alphabet's operating margin has been 25%-30%, with Google at 30% and other bets operating at a loss.



Alphabet



company issued 54,744,525 shares of Class B common stock at \$8.22 per share.

Dunzo

01-Sep-20

The company closed on \$28 million of an undisclosed targeted amount of Series E venture funding in a deal led by LGT Lightstone Aspada and Alphabet on September 1, 2020, putting the company's pre-money valuation at \$217 million. Moving Capital, Kaplavriksh Fund, Pivot Ventures, Lightbox, Bhoruka Finance Corporation, and 3L Capital also participated in the round. The funds will be used to stay in the race of high capital burn segment with competitors like Swiggy, Zomato, BigBasket and Shadowfax among others.



Microsoft

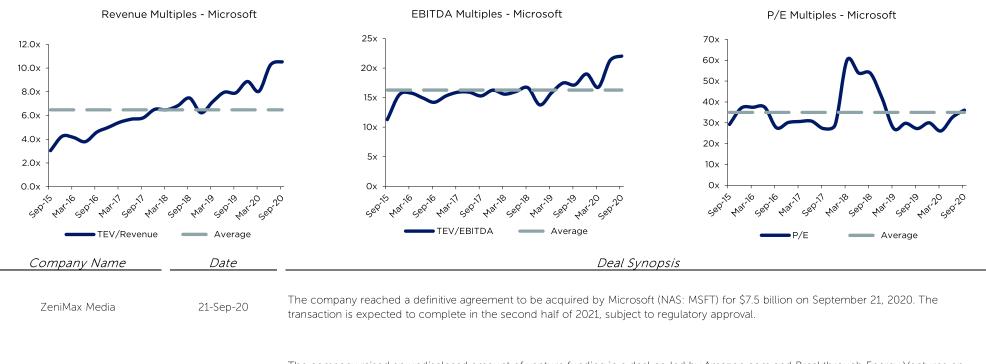
Microsoft

Microsoft develops and licenses consumer and enterprise software.

It is known for its Windows operating systems and Office productivity suite. The company is organized into three overarching segments: productivity and business processes (legacy Microsoft Office, cloud-based Office 365, Exchange, SharePoint, Skype, LinkedIn, Dynamics), intelligence cloud (infrastructure- and platform-as-a-service offerings Azure, Windows Server OS, SQL Server), and more personal computing (Windows Client, Xbox, Bing search, display advertising, and Surface laptops, tablets, and desktops). Through acquisitions, Microsoft owns Xamarin, LinkedIn, and GitHub. It reports revenue in product and service and other revenue on its income statement.



Microsoft



CarbonCure

18-Sep-20

The company raised an undisclosed amount of venture funding in a deal co-led by Amazon.com and Breakthrough Energy Ventures on September 18, 2020. Microsoft, BDC Capital, 2150, Thistledown Capital, Taronga Group, GreenSoil Investments (Israel), Jeffrey Bezos, Marc Benioff, Reid Hoffman and Jack Ma also participated in the round.



Contact Info

7MA provides Investment Banking & Advisory Services to the Business Services and Technology Industries globally. We advise on M&A and private capital transactions and provide market assessments and benchmarking.

As a close-knit team with a long history together and a laser focus on our target markets, we help our clients sell their companies, raise capital, grow through acquisitions, and evaluate new markets. Securities offered through 7M Securities LLC.

Leroy Davis, Partner	704.899.5962	leroy@7mileadvisors.com
Tripp Davis, Partner	704.899.5762	tripp@7mileadvisors.com
Andy Johnston, Partner	704.899.5961	andy@7mileadvisors.com
John Cooper, Managing Director	704.973.3996	john@7mileadvisors.com
Mark Landry, Managing Director	561.972.0609	mark@7mileadvisors.com
Ben Lunka, Managing Director	704.496.2995	ben@7mileadvisors.com
Ariail Barker, Director, Sales & Marketing	704.981.2908	ariail@7mileadvisors.com
Kristina Sergueeva, Director	704.899.5149	kristina@7mileadvisors.com
Tim Frye, Director	704.973.3994	tim@7mileadvisors.com
Ben Garber, Vice President	412.626.7898	ben.garber@7mileadvisors.com
Garth Martin, Vice President	704.973.3997	garth.martin@7mileadvisors.com
Nicholas Prendergast, Vice President	704.973.3995	nicholas@7mileadvisors.com
Ben Bruggeworth, Vice President, Business Development	704.365.8859	ben.bruggeworth@7mileadvisors.com
Emily Halstenberg, Marketing & Sales Coordinator	704.409.9912	emily@7mileadvisors.com
Marty Johnson, Senior Associate	704.973.3999	marty@7mileadvisors.com
Sydney Scadden, Senior Associate	704.973.3998	sydney@7mileadvisors.com
Steve Buffington, Associate	704.960.1828	steve@7mileadvisors.com
Dennis Fox, Associate	704.706.9168	dennis@7mileadvisors.com
Daniel Kim, Associate	704.912.4584	daniel@7mileadvisors.com
Nic Anderle, Analyst	704.826.7492	nic.anderle@7mileadvisors.com
Luke Perda, Analyst	704.851.4013	luke.perda@7mileadvisors.com
Robin Siegel, Analyst	704.285.8173	robin@7mileadvisors.com
Sawyer Willingham, Analyst	704.285.8171	sawyer.willingham@7mileadvisors.com

