7 Mile Advisors



# Sectorwatch: Management Consulting

July 2020



### Management Consulting

- 4 Sector Dashboard
- 5 Public Basket Overview
- 6 Public Basket Performance
- 8 Operational Metrics
- **11** Vacation Comparison
- 14 Recent Deals
- 15 Appendix



7 Mile Advisors appreciates the opportunity to present this confidential information to the Company. This document is meant to be delivered only in conjunction with a verbal presentation, and is not authorized for distribution. Please see the Confidentiality Notice & Disclaimer at the end of the document. All data cited in this document was believed to be accurate at the time of authorship and came from publicly available sources. Neither 7 Mile Advisors nor 7M Securities make warranties or representations as to the accuracy or completeness of third-party data contained herein. This document should be treated as confidential and for the use of the intended recipient only. Please notify 7 Mile Advisors if it was distributed in error.

#### Overview

#### 7MA provides Investment Banking & Advisory Services to the Business Services and Technology Industries globally.

We advise on M&A and private capital transactions and provide market assessments and benchmarking. As a close-knit team with a long history together and a laser focus on our target markets, we help our clients sell their companies, raise capital, grow through acquisitions, and evaluate new markets.

We publish our sectorwatch, a review of M&A and operational trends in the industries we focus.

#### DASHBOARD

- Summary metrics on the sector
- Commentary on market momentum by comparing the most recent 12-month performance against the last 3-year averages.

#### PUBLIC BASKET PERFORMANCE

• Summary valuation and operating metrics for a basket of comparable public companies.

#### VALUATION COMPARISON

• Graphical, detailed comparison of valuation multiples for the public basket.

#### **RECENT DEALS**

• The most recently announced deals in the sector





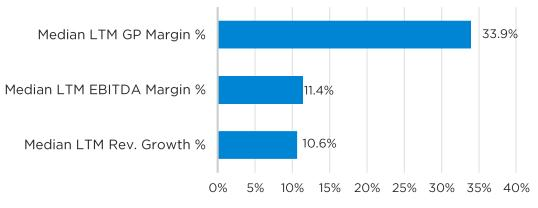
#### **REVENUE GROWTH MOMENTUM**

2.9%

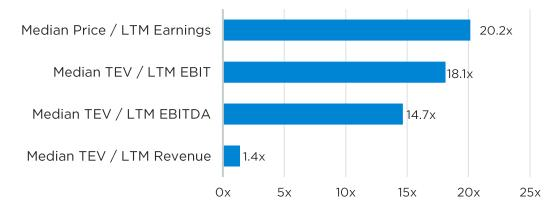
1 - year revenue growth compared to revenue growth average for last 3 years - Current revenue growth rate exceeds the average of the last 3 years by this amount, indicating that market momentum is increasing

#### M&A Activity 250 200 150 100 50 0 2010 2012 2014 2016 2018 2020 ■ Deal Count

#### **Operating Metrics**

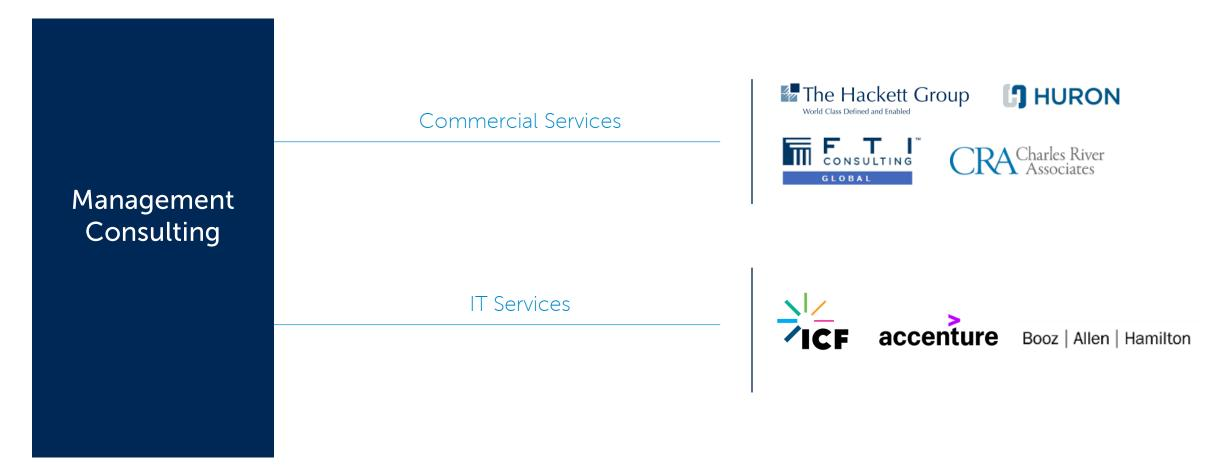


#### Valuation





### Public Basket Overview



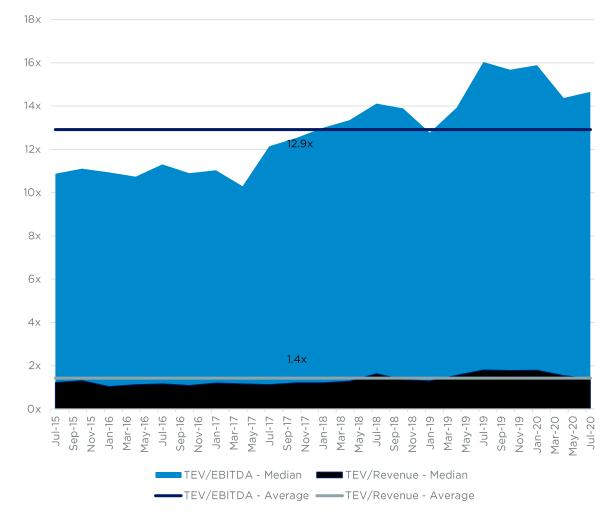


Company	TEV \$m	LTM EBITDA \$m	LTM Rev \$m	Rev Growth YoY	GP %	EBITDA %	TEV / Rev X	TEV / EBITDA X	# FTEs	Rev / FTE \$k
The Hackett Group	397	35	285	1.0%	33.9%	12.2%	1.4x	11.4x	1,143	249
Charles River Associates	506	54	472	11.2%	29.0%	11.4%	1.1x	9.4x	799	590
Huron Consulting Group	1,358	41	984	10.6%	30.6%	4.2%	1.4x	34.7x	3,750	262
ICF International	1,835	125	1,496	8.6%	35.3%	8.4%	1.2x	14.7x	7,000	214
FTI Consulting	4,351	328	2,406	15.6%	34.0%	13.6%	1.8x	13.3x	5,743	419
Booz Allen	12,141	751	7,464	11.3%	54.7%	10.1%	1.6x	16.2x	27,200	274
Accenture	139,085	8,016	44,547	4.4%	31.4%	18.0%	3.1x	17.4x	513,000	87

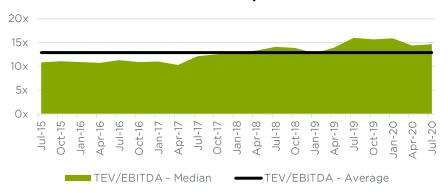
Average	22,811	1,336	8,236	9.0%	35.5%	11.1%	1.7x	16.7x	79,805	299
Median	1,835	125	1,496	10.6%	33.9%	11.4%	1.4x	14.7x	5,743	262

share price as of 28Jul20

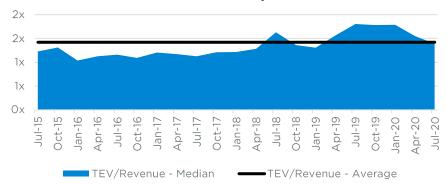




Public EBITDA Multiples over Time

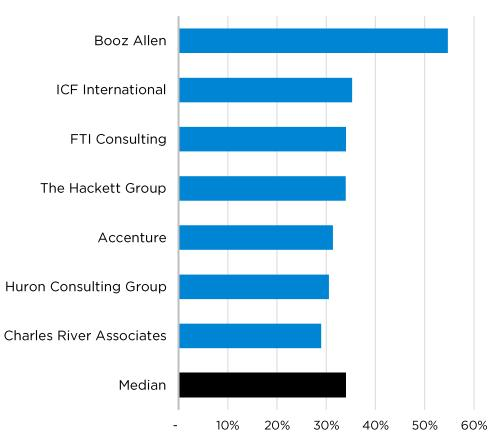


#### Public Revenue Multiples over Time

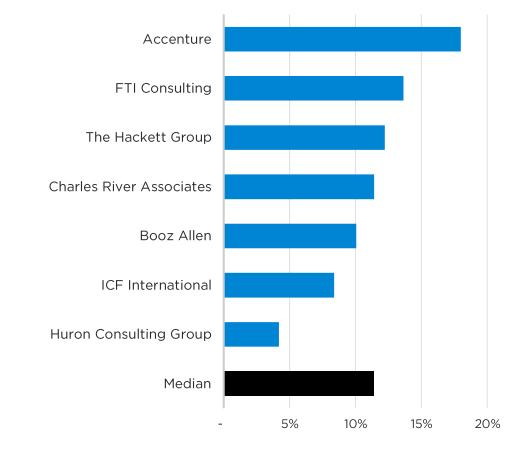




### **Operational Metrics**



#### LTM Gross Profit Margin %



#### LTM EBITDA %



### **Operational Metrics**

#### LTM Revenue Growth % FTI Consulting Booz Allen Charles River Associates Huron Consulting Group ICF International Accenture The Hackett Group Median

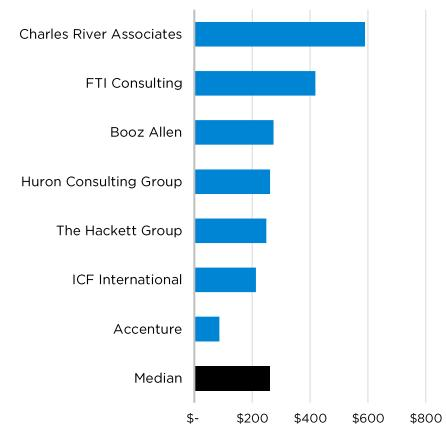
5%

10%

15%

20%

#### LTM Revenue per Full Time Employee x 000's





### **Operational Metrics**

**ICF** International

Charles River Associates

Accenture

FTI Consulting

Median

Оx

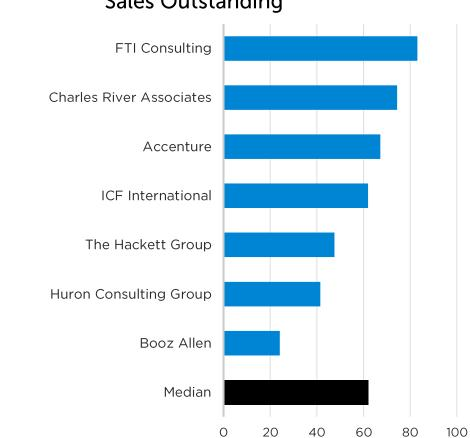
5x

10 x

15x

20x

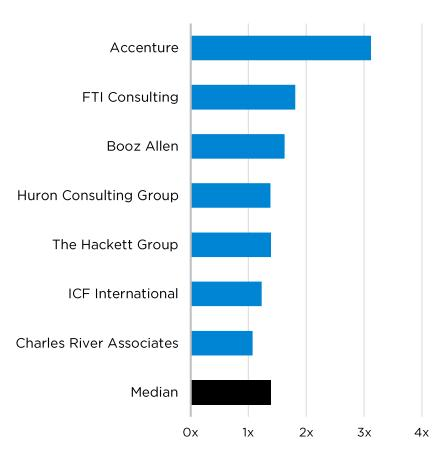
#### Accounts Receivable Turnover Booz Allen Huron Consulting Group The Hackett Group



#### Average Days Sales Outstanding

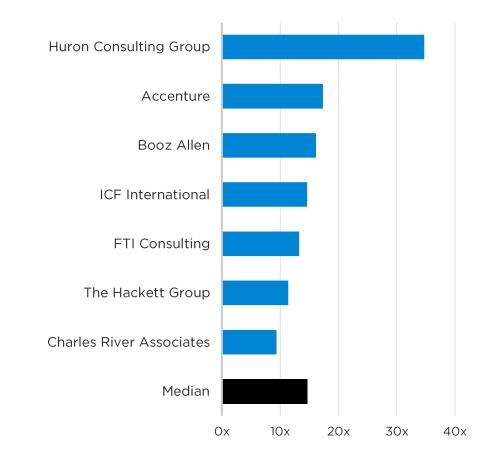


### Valuation



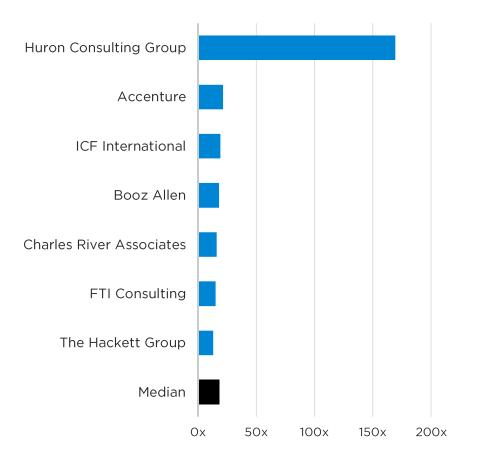
#### TEV / LTM Revenue

TEV / LTM EBITDA



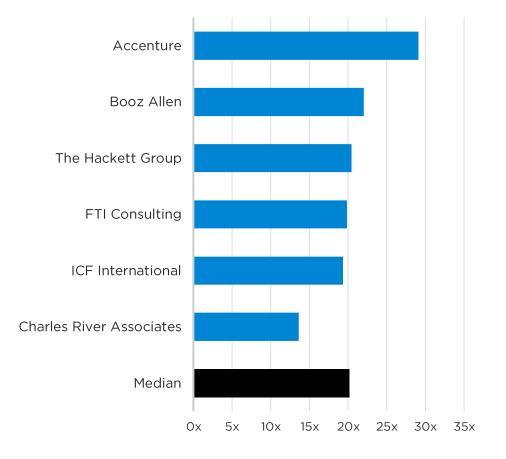


### Valuation



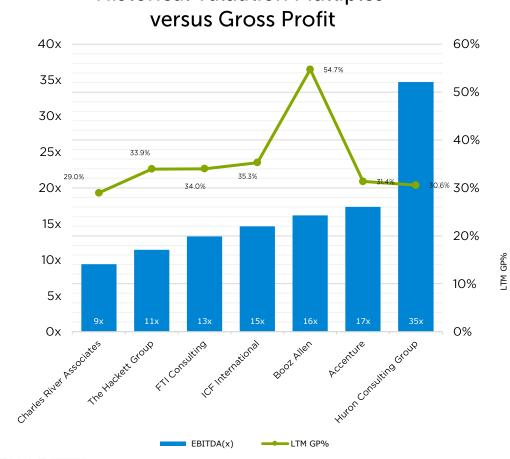
TEV / LTM EBIT

Price / LTM Earnings



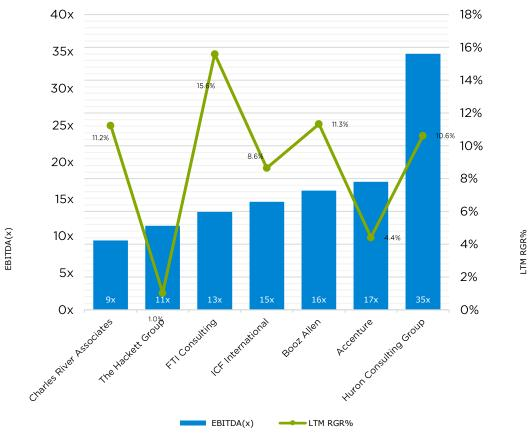


### Valuation



#### **Historical Valuation Multiples**

#### Historical Valuation Multiples versus Revenue Growth Rate



7 MILE

EBITDA(x)

### Recent Transactions

Date	Target	Buyer / Investor	Total Transaction Value	Target Revenue	TEV / Revenue	TEV / EBITDA
28-Jul-20	Clear Capital Advisors	American Discovery Capital		-	-	-
17-Jul-20	Univers Retail	Intys Partners	-	-	-	-
14-Jul-20	WilliamsMarston	Align Capital Partners	-	-	-	-
13-Jul-20	Chaucer Group	Altamir	67.52	-	-	-
13-Jul-20	PlanB Consultancy	Audax Group	-	-	-	-
07-Jul-20	Dynamic Workforce Solutions	Jackson Partners	-	-	-	-
03-Jul-20	Pathfinder Execution	Sia Partners	-	-	-	-
01-Jul-20	Berkeley Research Group	-	25.67	-	-	-
29-Jun-20	Atzelberg	Plenum	-	-	-	-
23-Jun-20	Alderney Advisors	GlassRatner Advisory & Capital Group	-	-	-	-
22-Jun-20	Moore Fleming	NMS Consulting	-	-	-	-
08-Jun-20	DecisionPoint Selling	Overground Cloud Services	-	-	-	-
02-Jun-20	Mmy Consulting	global commerce & information	-	-	-	-
01-Jun-20	CampbellWilson	BKD CPAs & Advisors	-	-	-	-
06-May-20	Kates Kesler Organization Consulting	Accenture	-	-	-	-
30-Apr-20	Expleo Group Management Consulting Austria	Syncier	-	-	-	-
28-Apr-20	Avalution Consulting	Assurance Software	-	-	-	-
23-Apr-20	Dyer Roche & Company	Rea & Associates	-	-	-	-
21-Apr-20	MGT of America Consulting	Trivest Partners	-	-	-	-
16-Apr-20	Ocean Tomo	Bow River Capital Partners	-	-	-	-
15-Apr-20	AOC Key Solutions	-	-	-	-	-
02-Apr-20	SitusAMC	Public Sector Pension Investment Board	-	-	-	-
19-Mar-20	Barraclough & Associates	Carr, Riggs & Ingram	-	-	-	-
11-Mar-20	Reaas	Yard Group	-	_	-	-
11-Mar-20	Talavant	Baker Tilly Virchow Krause	-	-	-	-
06-Mar-20	Lighthouse Lab Services	Elite Diagnostics (North Carolina)	-	-	-	-
06-Mar-20	Northeast Dealer Consultants	Brown & Brown Insurance	-	-	-	-
28-Feb-20	Allolio&Konrad Partnerschaft Unternehmensberater	Analysys Mason	_	_	-	-
26-Feb-20	RWR Legal	Michael Best & Friedrich	_	-	-	-



Management Consulting - July 2020

### Appendix

*Public Basket Contact Information* 



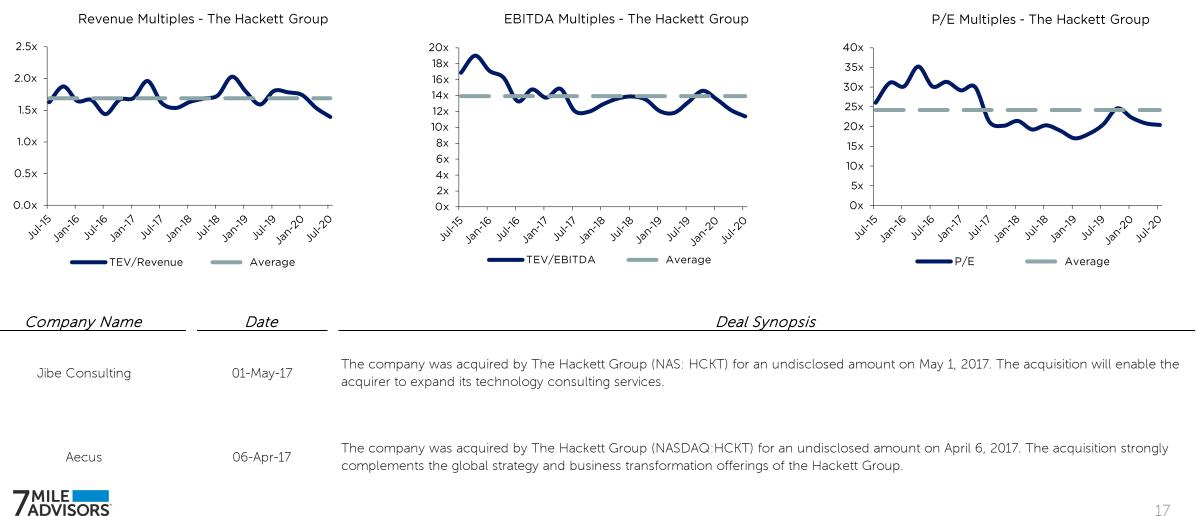
The Hackett Group

# The Hackett Group Inc is a United States based advisory firm.

The company's offerings include executive advisory programs, benchmarking, business transportation, and technology advisory services. The company's executive and practices advisory programs offer performance metrics, peer-learning opportunities, and practice implementation practices. The benchmarking services help organizations measure and assess internal efficiency and effectiveness. The business transformation programs help customers develop strategies to improve performance. The company's technology advisory services help clients improve decision-making capabilities and deploy software applications. The Hackett Group generates the majority of its revenue in the United States.



#### The Hackett Group



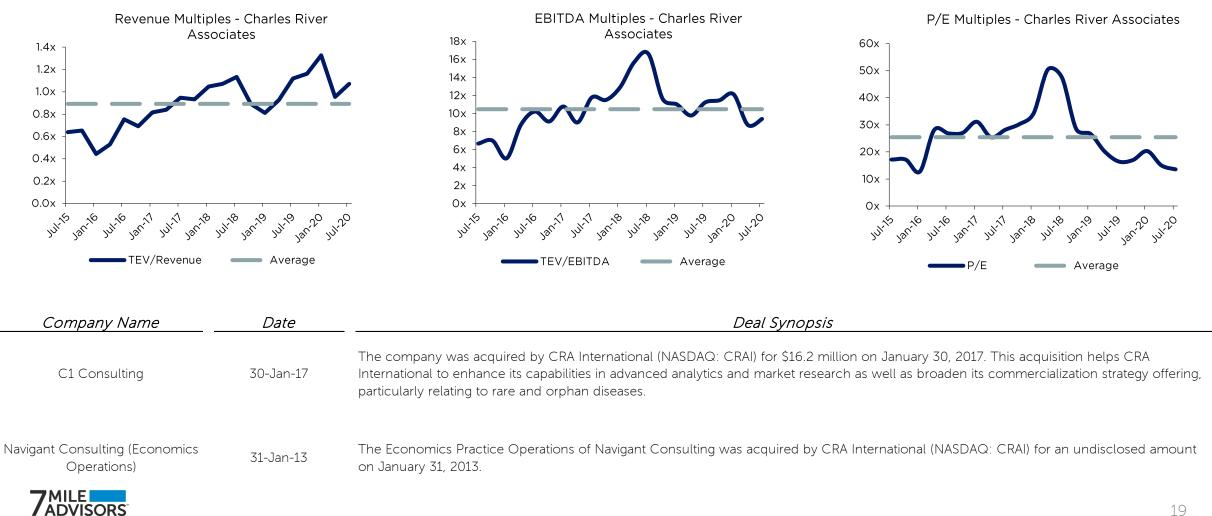
**Charles River Associates** 

#### CRA International, Inc.

is a U.S.-based advisory firm that provides economic, financial, and management consultancy services. The company advises clients on economic and financial issues relating to litigation and regulatory proceedings, and helps businesses set important business strategies and solve performance-related issues. The company's clients include domestic and foreign companies, government agencies, public and private utilities, and national and international trade associations. In addition, CRA International owns a majority stake in NeuCo, a company that develops and markets neutral network software tools and related application consultancy services. CRA International generates almost all its revenue from the United States and United Kingdom.



#### Charles River Associates



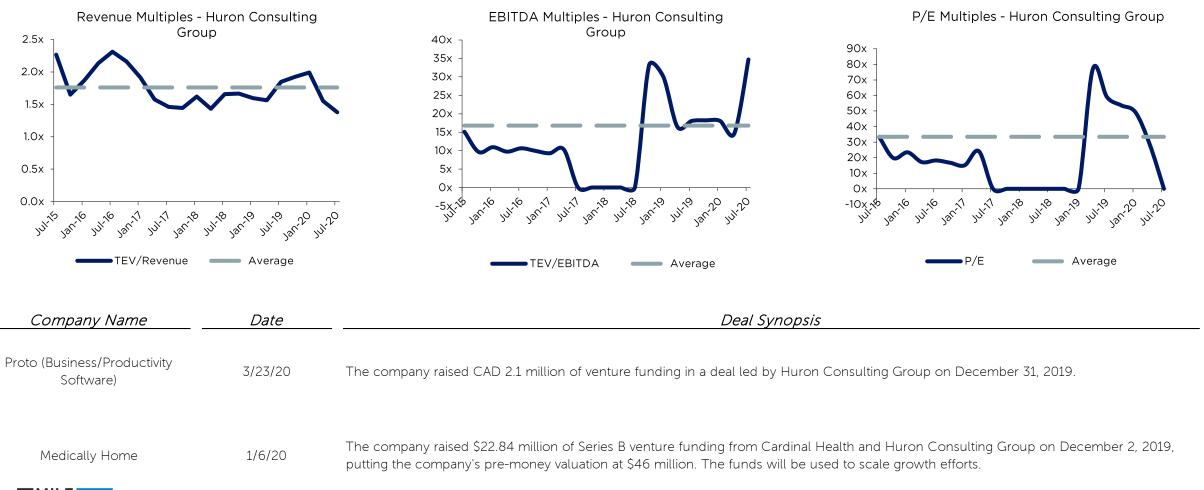
Huron Consulting Group

## Huron Consulting Group Inc is a professional services firm.

The company provides expertise in strategy, technology, operations, advisory services, & analytics through three operating segments namely Healthcare, Education, and Business Advisory. Healthcare segment helps the firms to transform and innovate the delivery model to focus on patient wellness by improving quality outcomes, minimizing care variation and fundamentally improving patient and population health, Education segment provides management consulting and technology solutions, and Business Advisory segment provides services to large and middle-market organizations, not-for-profit organizations, and private equity firms. It generates a majority of its revenue from the Healthcare Segment.



#### Huron Consulting Group





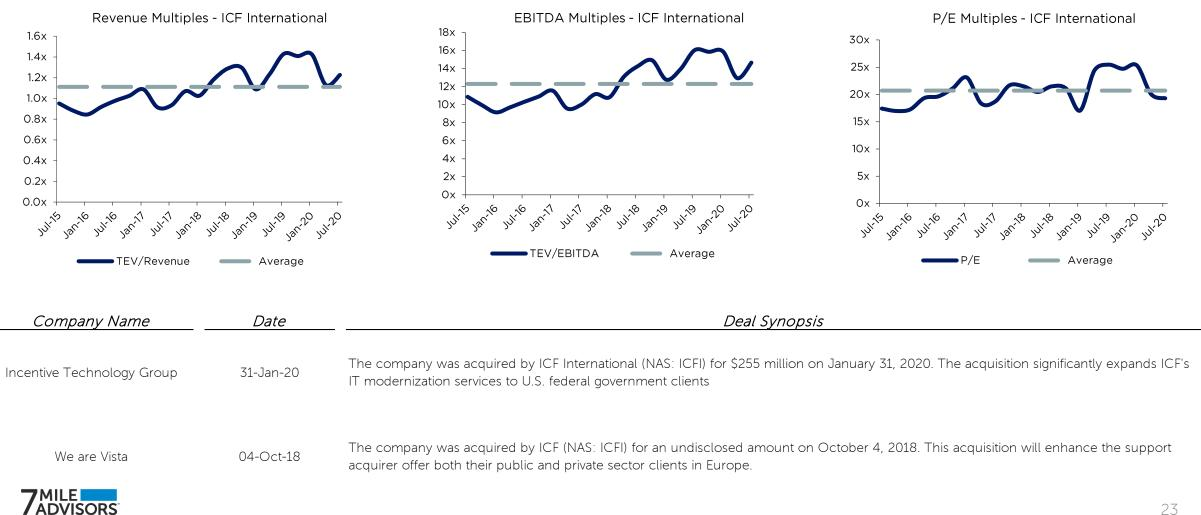
**ICF** International

ICF International Inc provides professional services and technology-based solutions to government and commercial clients, including management, marketing, technology, and policy consulting and implementation services.

Its services primarily support clients that operate in four key markets that include Energy, Environment, and Infrastructure, Health, Education, and Social Programs, Safety and Security and Consumer and Financial. The Company's major clients are United States federal government departments and agencies.



#### ICF International



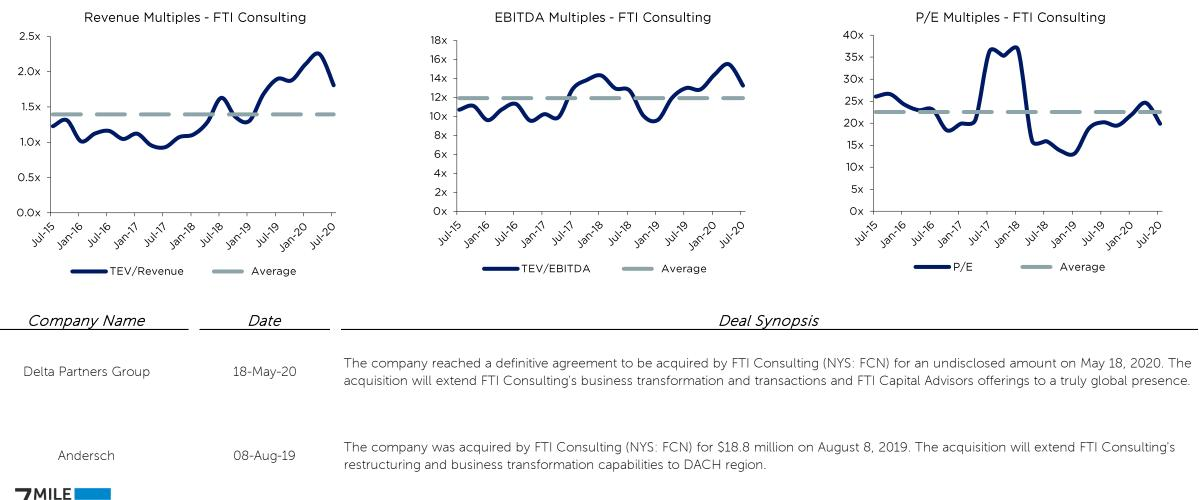
#### **FTI Consulting**

# FTI Consulting Inc is a U.S.-based firm that generates its sales from providing professional business advisory services to customers.

The company operates through five segments, namely corporate finance and restructuring, forensic and litigation consulting, economic consulting, technology, and strategic communications. Customers of the company come from a wide array of sectors, including construction, energy and power, environmental, financial institutions, healthcare and life science, insurance, real estate and infrastructure, retail and consumer products, telecom, media, and technology. The majority of the company's revenue is derived from serving customers in the United States.



#### FTI Consulting





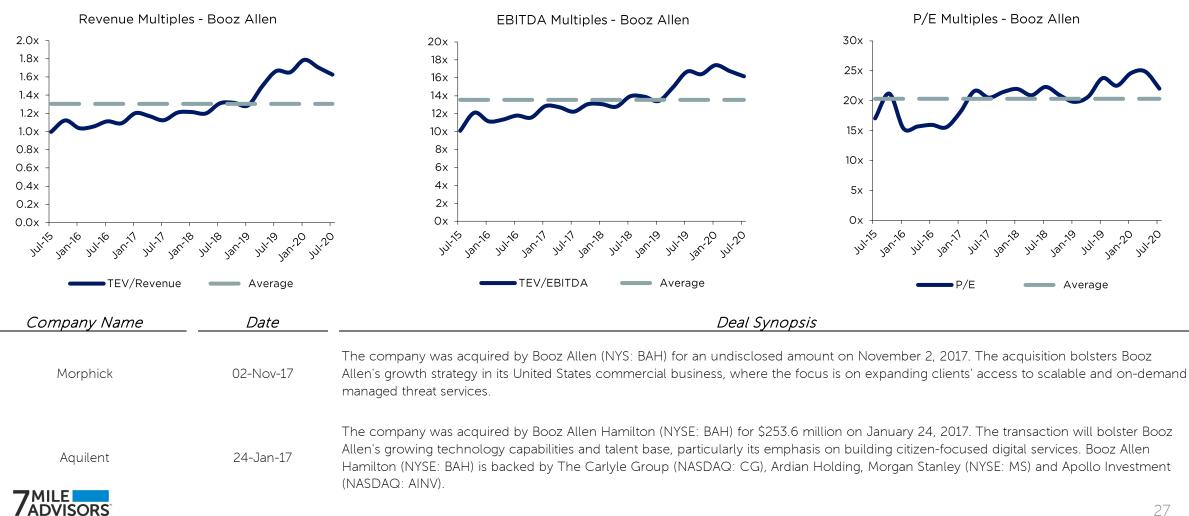
Booz Allen

# Booz Allen Hamilton Holding Corp is a provider of management consulting services to the U.S.

government. Other services offered include technology, such as cloud computing and cybersecurity consulting, and engineering consulting. The consulting services are focused on defense, intelligence, and civil markets. In addition to the U.S. government, Booz Allen Hamilton provides its management and technology consulting services to large corporations, institutions, and nonprofit organizations. The company assists clients in long-term engagements around the globe.



#### Booz Allen



Accenture

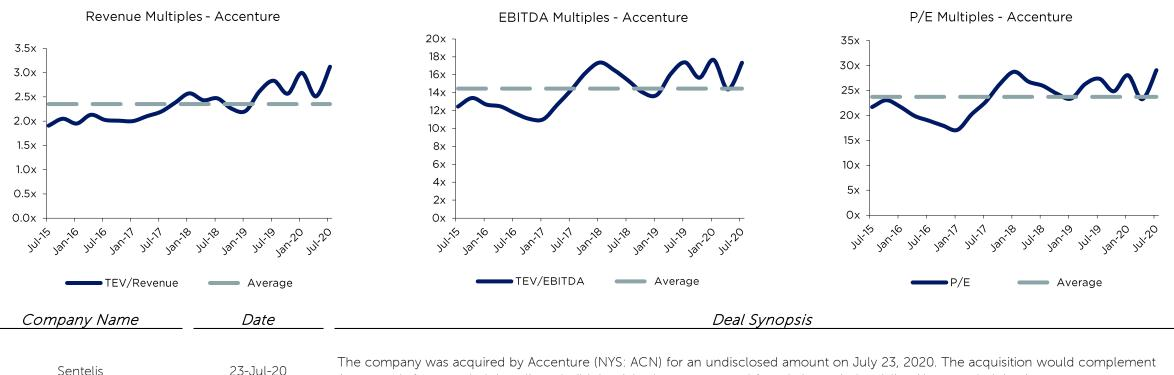
Accenture

#### Accenture is a leading global IT services firm that provides consulting, strategy, and technology and operational services.

These services run the gamut from aiding enterprises with digital transformation, to procurement services, to software system integration. The company provides its IT offerings to a variety of sectors, including communications, media and technology, financial services, health and public services, consumer products, and resources. Accenture employs just under 500,000 people throughout 200 cities in 51 countries.







The company was acquired by Accenture (NYS: ACN) for an undisclosed amount on July 23, 2020. The acquisition would complement Accenture's focus on helping clients build the right data strategy and foundation to industrialize AI across their businesses.

Duck Creek Technologies

Sentelis

10-Jun-20

The company received \$230 million of development capital of Series E from Accenture, Apax Partners, Altamir, Dragoneer Investment Group, Insight Partners, Temasek Holdings, Kayne Anderson Rudnick Investment Management, Whale Rock Capital Management and Neuberger Berman on June 10, 2020. The funds will be used to invest in business growth as well as to buy back equity from certain existing investors



### Contact Info

7MA provides Investment Banking & Advisory Services to the Business Services and Technology Industries globally. We advise on M&A and private capital transactions and provide market assessments and benchmarking.

As a close-knit team with a long history together and a laser focus on our target markets, we help our clients sell their companies, raise capital, grow through acquisitions, and evaluate new markets. Securities offered through 7M Securities LLC.



Leroy Davis, Partner	704.899.5962	leroy@7mileadvisors.com
Tripp Davis, Partner	704.899.5762	tripp@7mileadvisors.com
Andy Johnston, Partner	704.899.5961	andy@7mileadvisors.com
John Cooper, Managing Director	704.973.3996	john@7mileadvisors.com
Mark Landry, Managing Director	561.972.0609	mark@7mileadvisors.com
Ben Lunka, Managing Director	704.496.2995	ben@7mileadvisors.com
Ariail Barker, Director, Sales & Marketing	704.981.2908	ariail@7mileadvisors.com
Kristina Sergueeva, Director	704.899.5149	kristina@7mileadvisors.com
Tim Frye, Director	704.973.3994	tim@7mileadvisors.com
Ben Garber, Vice President	412.626.7898	ben.garber@7mileadvisors.com
Garth Martin, Vice President	704.973.3997	garth.martin@7mileadvisors.com
Nicholas Prendergast, Vice President	704.973.3995	nicholas@7mileadvisors.com
Ben Bruggeworth, Vice President, Business Development	704.365.8859	ben.bruggeworth@7mileadvisors.com
Emily Halstenberg, Marketing & Sales Coordinator	704.409.9912	emily@7mileadvisors.com
Marty Johnson, Senior Associate	704.973.3999	marty@7mileadvisors.com
Sydney Scadden, Senior Associate	704.973.3998	sydney@7mileadvisors.com
Steve Buffington, Associate	704.960.1828	steve@7mileadvisors.com
Dennis Fox, Associate	704.706.9168	dennis@7mileadvisors.com
Daniel Kim, Associate	704.912.4584	daniel@7mileadvisors.com
Robin Siegel, Analyst	704.285.8173	robin@7mileadvisors.com