7-Mile Advisors



Sectorwatch: IT Consulting

June 2020



IT Consulting

- 4 Sector Dashboard
- 5 Public Basket Overview
- 6 Public Basket Performance
- 8 Operational Metrics
- **11** Vacation Comparison
- 14 Recent Deals
- 15 Appendix



7 Mile Advisors appreciates the opportunity to present this confidential information to the Company. This document is meant to be delivered only in conjunction with a verbal presentation, and is not authorized for distribution. Please see the Confidentiality Notice & Disclaimer at the end of the document. All data cited in this document was believed to be accurate at the time of authorship and came from publicly available sources. Neither 7 Mile Advisors nor 7M Securities make warranties or representations as to the accuracy or completeness of third-party data contained herein. This document should be treated as confidential and for the use of the intended recipient only. Please notify 7 Mile Advisors if it was distributed in error.

Overview

7MA provides Investment Banking & Advisory Services to the Business Services and Technology Industries globally.

We advise on M&A and private capital transactions and provide market assessments and benchmarking. As a close-knit team with a long history together and a laser focus on our target markets, we help our clients sell their companies, raise capital, grow through acquisitions, and evaluate new markets.

We publish our sectorwatch, a review of M&A and operational trends in the industries we focus.

DASHBOARD

- Summary metrics on the sector
- Commentary on market momentum by comparing the most recent 12-month performance against the last 3-year averages.

PUBLIC BASKET PERFORMANCE

• Summary valuation and operating metrics for a basket of comparable public companies.

VALUATION COMPARISON

• Graphical, detailed comparison of valuation multiples for the public basket.

RECENT DEALS

• The most recently announced deals in the sector

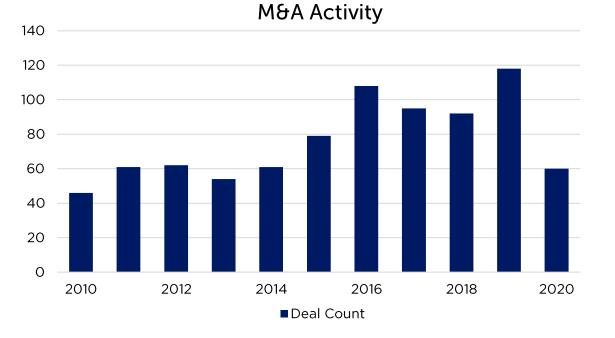


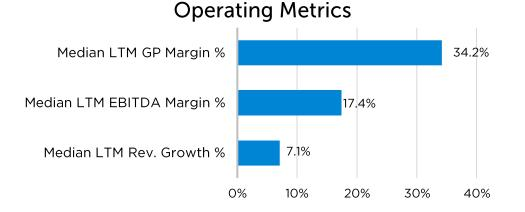
Dashboard

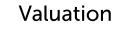
REVENUE GROWTH MOMENTUM

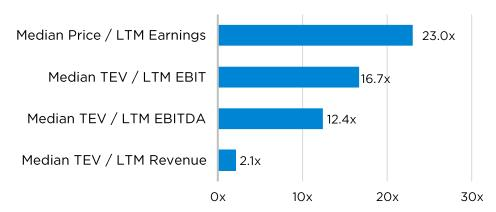
-0.7%

1 - year revenue growth compared to revenue growth average for last 3 years. Current revenue growth rate is less than the average of the last 3 years, indicating that the market may be flattening or declining











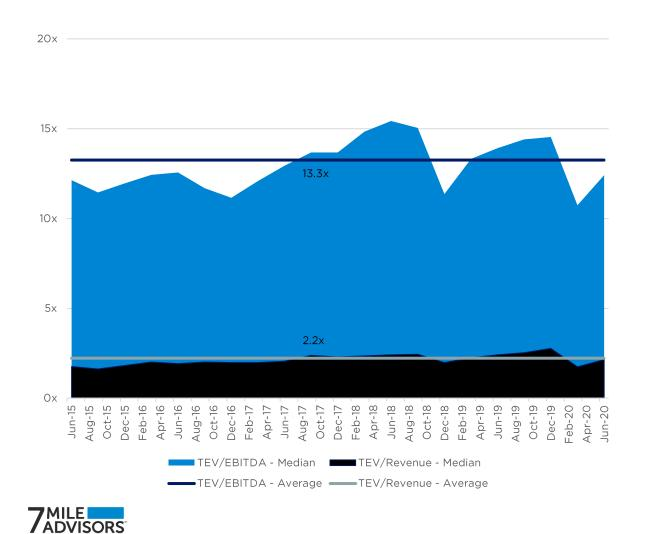
Public Basket Overview



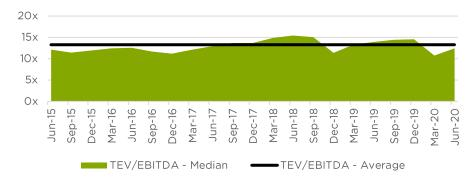


Company	TEV \$m	LTM EBITDA \$m	LTM Rev \$m	Rev Growth YoY	GP %	EBITDA %	TEV / Rev X	TEV / EBITDA X	# FTEs	Rev / FTE \$k
Perficient	1253	78	577	12.9%	37.4%	13.5%	2.2x	16.1x	3,454	167
Reply	2874	224	1351	12.5%	49.5%	16.6%	2.1x	12.8x	8,157	166
EPAM Systems	12955	434	2424	24.9%	35.3%	17.9%	5.3x	29.8x	36,739	66
CGI Group	18918	1646	9223	4.2%	19.1%	17.8%	2.1x	11.5x	78,000	118
Capgemini	20794	2181	15812	7.0%	27.3%	13.8%	1.3x	9.5x	219,314	72
NTT Data	21307	3038	20840	4.8%	25.2%	14.6%	1.0×	7.0x	126,953	164
Cognizant Technology Solutions	28962	2855	16898	3.5%	36.1%	16.9%	1.7x	10.1x	291,700	58
Infosys	39331	3262	12780	8.3%	33.1%	25.5%	3.1x	12.1x	236,486	54
Tata Consultancy Services	101681	6078	22113	7.2%	44.0%	27.5%	4.6x	16.7x	450,738	49
Accenture	132899	8016	44547	4.4%	31.4%	18.0%	3.0x	16.6x	509,000	88
Average	38097	2781	14657	9.0%	33.8%	18.2%	2.6x	14.2x	196,054	100
Median	21050	2518	14296	7.1%	34.2%	17.4%	2.1x	12.4x	173,134	80

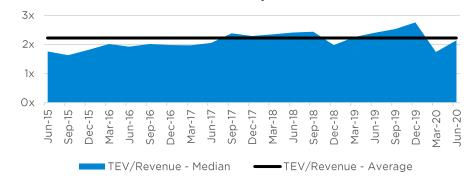




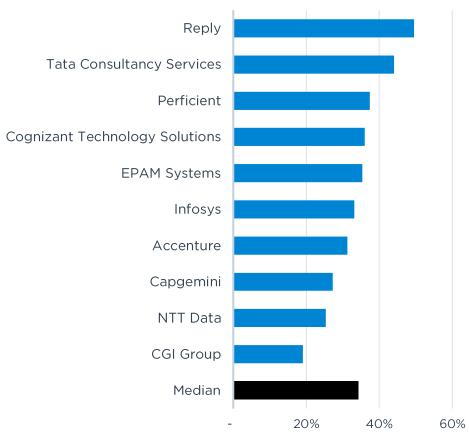
Public EBITDA Multiples over Time



Public Revenue Multiples over Time

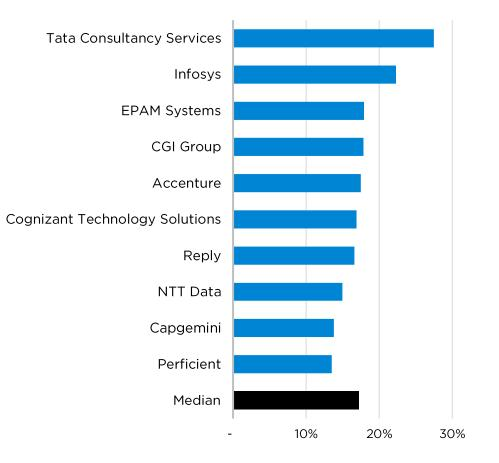


Operational Metrics



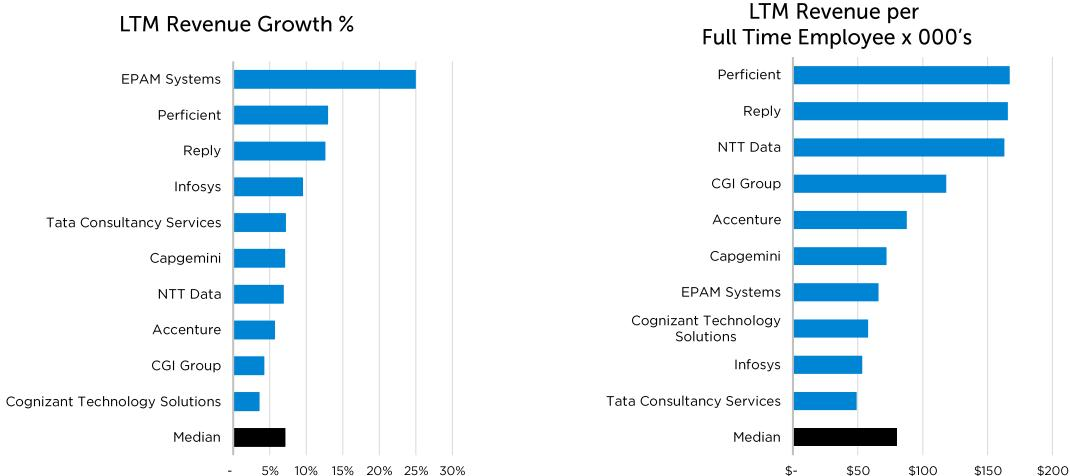
LTM Gross Profit Margin %

LTM EBITDA %





Operational Metrics



LTM Revenue Growth %



Operational Metrics

Accounts Receivable Turnover CGI Group Perficient Capgemini EPAM Systems Tata Consultancy Services Infosys Accenture Cognizant Technology Solutions NTT Data Median Оx 2x 8x 10x 4x 6x

Average Days Sales Outstanding NTT Data Cognizant Technology Solutions Accenture Infosys Tata Consultancy Services **EPAM** Systems Capgemini Perficient CGI Group Median

20

0

40

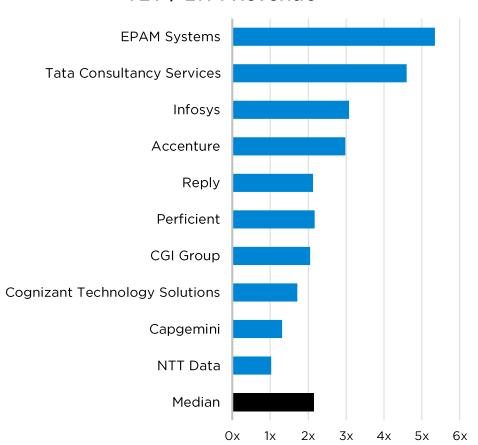
60

80

100

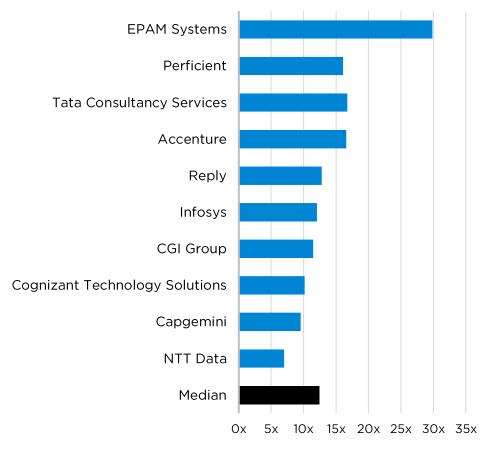


Valuation



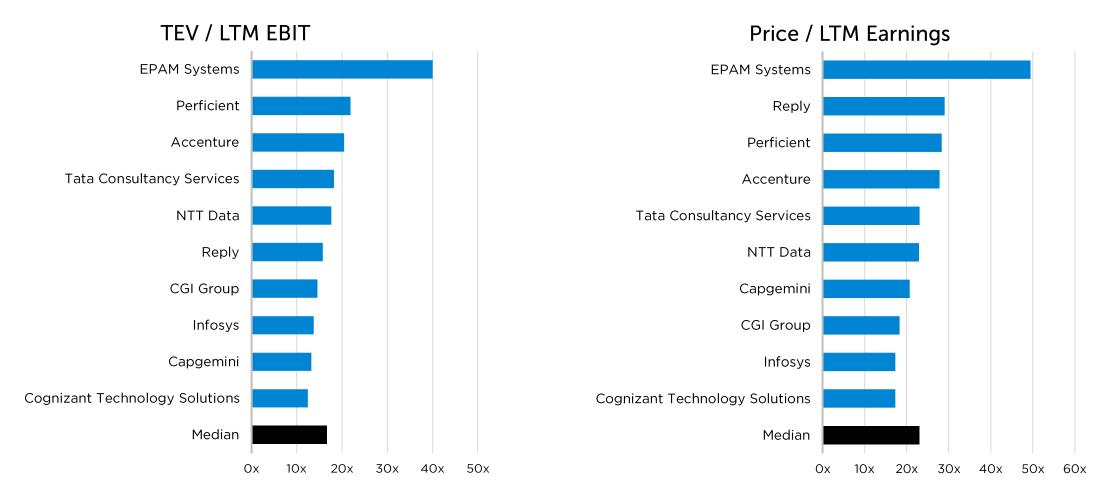
TEV / LTM Revenue

TEV / LTM EBITDA





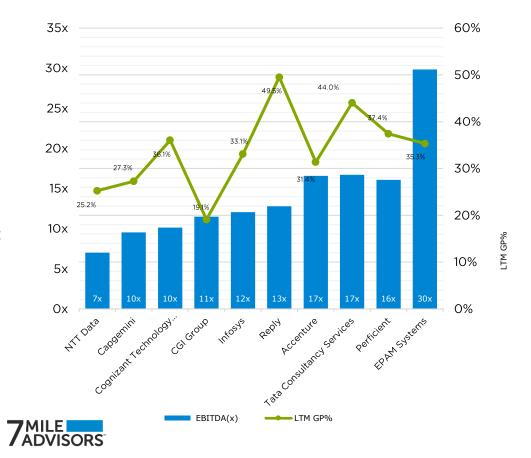
Valuation



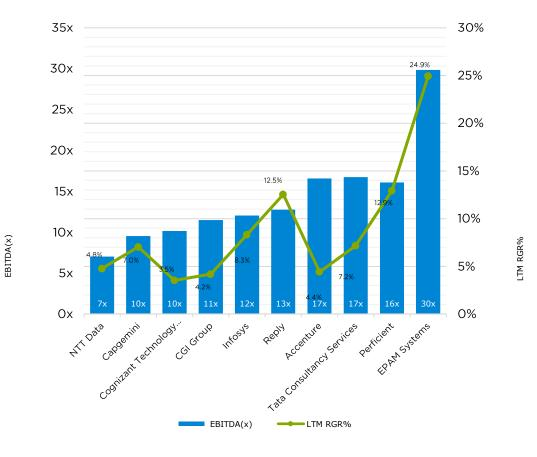


Valuation

Historical Valuation Multiples versus Gross Profit



Historical Valuation Multiples versus Revenue Growth Rate



EBITDA(x)

Recent Transactions

Date	Target	Buyer / Investor	Total Transaction Value	Target Revenue	TEV / Revenue	TEV / EBITDA
24-Jun-20	AliA Consulting	Atos Worldgrid	-	10.08	-	-
16-Jun-20	Hiottu	Raute	-	0.80	-	-
04-Jun-20	Coastal Cloud	Salesforce Ventures	-	-	-	-
02-Jun-20	DNM (Information Technology and Services)	Deloitte Touche Tohmatsu	-	-	-	-
29-May-20	Beringer Associates	Tech-Keys	-	-	-	-
28-May-20	Kate Innovations	BCD Group	-	-	-	-
28-May-20	Level 11	Launch Consulting	-	-	-	-
26-May-20	KWE IT-Experts	Citadelle Systems AG	-	-	-	-
15-May-20	Column Technologies	Parabellum Capital	-	-	-	-
12-May-20	Stansource	Stellar It Solutions	-	-	-	-
11-May-20	ETC-Gauff Solutions	#VALUE!	-	-	-	-
07-May-20	DESEO IT Services	OMNINET Group	-	-	-	-
29-Apr-20	Computer Systems of Sumter	Farmers Telephone Cooperative	-	-	-	-
23-Apr-20	ProActive (IT Consulting and Outsourcing)	Fellowmind	-	-	-	-
23-Apr-20	Valeo Networks	Saalex Information Technology	-	-	-	-
23-Apr-20	Yapa Group	Rxa (Automation/Workflow Software)	-	-	-	-
21-Apr-20	Information Strategies	Sylogist	2.48	4.14	0.60	-
19-Apr-20	Prolog Partners	Accelalpha	-	-	-	-
08-Apr-20	Brightworks Computer Consulting	ICS (New York)	-	-	-	-
06-Apr-20	IKOR Management- und Systemberatung GmbH	Ufenau Capital Partners	-	-	-	-
01-Apr-20	KPN ICT Consulting	Cegeka	-	-	-	-
31-Mar-20	Computer Concepts of Iowa	Ice Technologies, Inc.	-	-	-	-
31-Mar-20	MinervaWorks	Xalles Holdings	-	-	-	-
17-Mar-20	ALMA Consulting	Vitec Software Group	-	-	-	-
16-Mar-20	DVELP	Horizon Capital (London)	-	-	-	-
04-Mar-20	Pebble IT	FPE Capital	-	-	-	-
02-Mar-20	MMRIT	BGF	-	-	-	-
02-Mar-20	vNext IT	Insight Enterprises	_	_	_	-
14-Feb-20	FlexManage	Gemini Investors	_	_	_	_



IT Consulting – June 2020

Appendix

Public Basket Contact Information





Perficient

Perficient Inc provides a variety of information technology, consulting services that focus on digital experience, business optimization, and IT solutions.

The company's services include big data analytics, technology platform implementations, enterprise content management, portals and collaboration, management consulting, custom applications, business integration, business process management, and customer relationship management. It serves healthcare, financial services, retail, and electronics industries. The vast majority of the company's revenue comes from the United States.



Perficient

Revenue Multiples - Perfic	cient	EBITDA Multiples - Perficient	P/E Multiples - Perficient			
$ \begin{array}{c} 4x \\ 4x \\ 3x \\ 3x \\ 2x \\ 2x \\ 1x \\ 1x \\ 0x \\ yyn^{n5} \\ e^{c^{n5}} \\ yyn^{n6} \\ e^{c^{n6}} \\ yyn^{n6} \\ yyn^{n6}$	c ¹⁸ jun ¹⁹ pe ^{c19} jun ²⁰ Average	$25x$ $20x$ $15x$ $15x$ $10x$ $5x$ $0x$ $5x$ $0x$ $ynn^{5} b^{ec}r^{5} ynn^{6} b^{ec}r^{6} ynn^{1} b^{ec}r^{5} ynn^{6} b^{ec}r^{8} ynn^{9} b^{ec}r^{9} ynn^{2} b$ $- \text{TEV/EBITDA} \qquad \text{Average}$	$ \begin{array}{c} \begin{array}{c} \begin{array}{c} \begin{array}{c} \begin{array}{c} \begin{array}{c} \end{array}\\ \end{array}\\ \end{array}\\ \end{array}\\ \end{array}\\ \begin{array}{c} \end{array}\\ \end{array}\\ \end{array}\\ \end{array}\\ \begin{array}{c} \end{array}\\ \end{array}\\ \begin{array}{c} \end{array}\\ \end{array}\\ \end{array}\\ \begin{array}{c} \end{array}\\ \end{array}\\ \begin{array}{c} \end{array}\\ \end{array}\\ \end{array}\\ \begin{array}{c} \end{array}\\ \end{array}$ \left(\begin{array}{c} \end{array}\\ \end{array}\\ \left(\begin{array}{c} \end{array}\\ \end{array} \left(\begin{array}{c} \end{array}\right) \left(\begin{array}{c} \end{array}\\ \end{array} \left(\begin{array}{c} \end{array}\\ \end{array} \left(\begin{array}{c} \end{array} \left(\begin{array}{c} \end{array}\right) \left(\begin{array}{c} \end{array} \left(\begin{array}{c} \end{array} \left(\end{array}) \left(\begin{array}{c} \end{array} \left(\end{array}) \left(\begin{array}{c} \end{array} \left(\end{array}) \left(\end{array} \left) \left) \left(\end{array} \left) \left(\end{array} \left) \left) \left(\end{array} \left) \left) \left(\end{array} \left) \left) \left(\end{array} \left) $\left(\end{array}$ $\left(\end{array}$ \left) $\left(\end{array}$ $\left(\end{array}$ $\left(\end{array}$ \left) $\left(\end{array}$ $\left(\end{array}$ $\left(\end{array}$ $\left(\end{array}$ \left) $\left(\end{array}$ $\left(\end{array})$ $\left(\end{array}$ $\left(\end{array}$ $\left(\end{array}$ $\left(\end{array}$ $\left(\end{array})$ $\left(\end{array}$ $\left(\end{array}$ $\left(\end{array}$ $\left(\end{array}$ $\left(\end{array}$ $\left(\end{array}$ $\left(\end{array})$ $\left(\end{array}$ $\left($ $\left(\end{array}$ $\left($			
Company Name	Date	Deal Syno	psis			
Catalyst Networks	23-Mar-20	The company was acquired by Perficient (NAS: PRFT) for an undisclosed amount on March 23, 2020. The acquisition broadens and deepens Perficient's Sitecore capabilities, bringing strategic skills and expertise in web and content management platform development.				
MedTouch	06-Jan-20	The company was acquired by Perficient (NAS: PRFT) for an undisclosed amount on January 6, 2020. The acquisition deepens Perficient's healthcare consulting capabilities, bringing strategic digital marketing solutions and services focused on patient acquisition, customer experience, patient engagement and loyalty, and physician marketing; adds more than 50 consulting, technology, sales and administrative professionals; and brings a strong concentration of strategic client relationships with Fortune 1000 and leading healthcare institutions, creating significant opportunity for cross-selling synergies.				





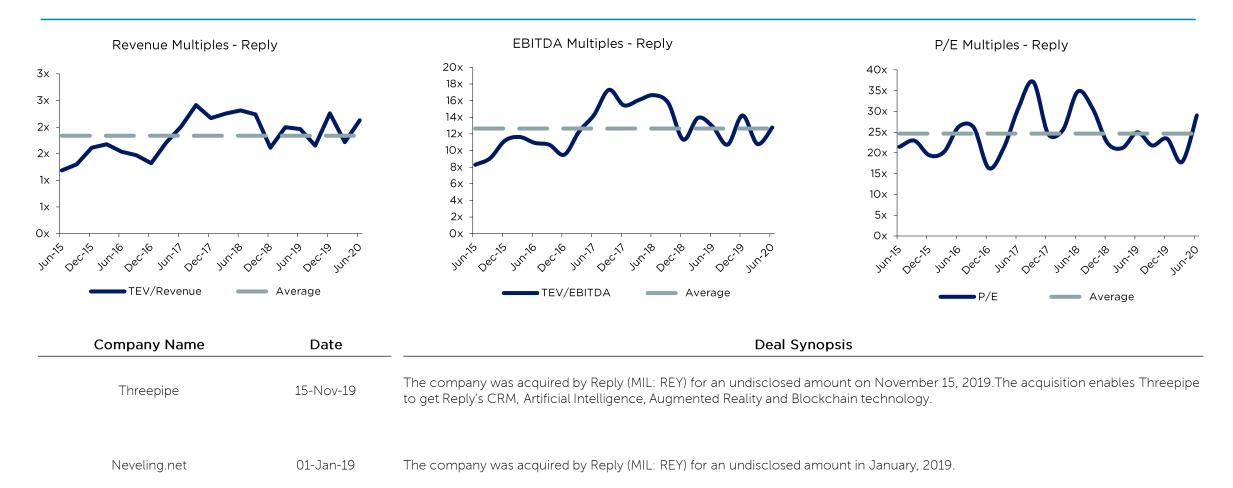
Reply SpA

Reply SpA specializes in consulting, digital services, and the integration of processes, applications and devices.

The company primarily operates in Germany, Italy, and the UK. Reply serves clients in the telecommunication and media, banking, insurance and financial, industry and services, energy and utilities, and public administration industries. The company provides its services mainly through platforms such as Click Reply, Discovery Reply, Gaia Reply, TamTamy, and SideUp Reply. Reply researches, selects, and markets solutions through channels such as data analysis, digital communication, e-commerce, mobile, and social media.











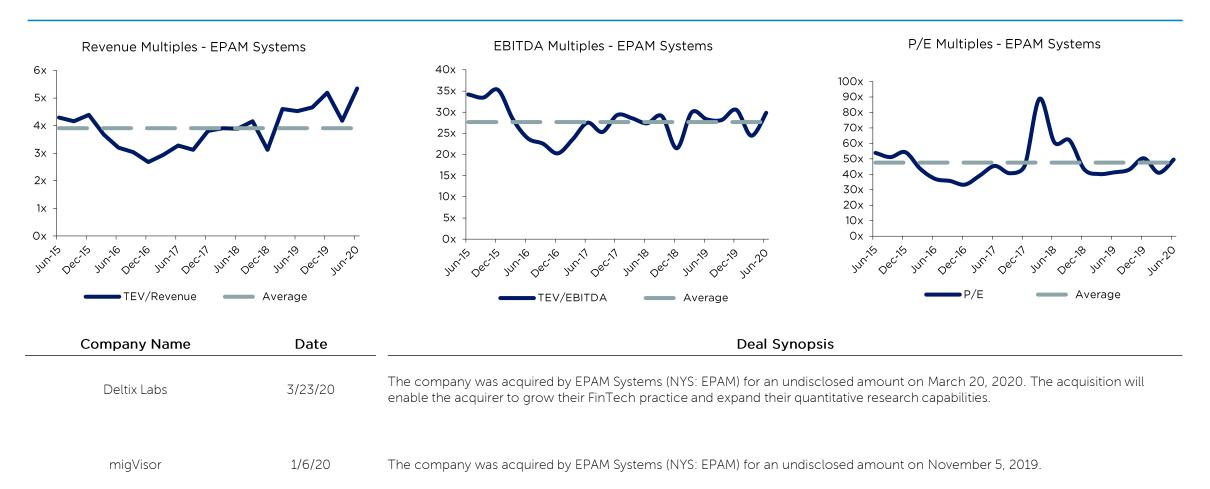
EPAM Systems

EPAM Systems Inc provides software product development and digital platform engineering services to clients located around the world.

The company offers six main services: Software Product Development, Custom Application Development, Application Testing, Enterprise Application Platforms, Application Maintenance, and Support and Infrastructure Management. The company focuses on innovative and scalable software solutions. The company uses industry standard and custom developed technology, tools, and platforms to deliver results to handle business challenges. The company primarily offers their solutions in the following industries: financial services, travel and consumer, software and hi-tech, life sciences and healthcare. The majority of revenue is generated from North American clients.



EPAM Systems







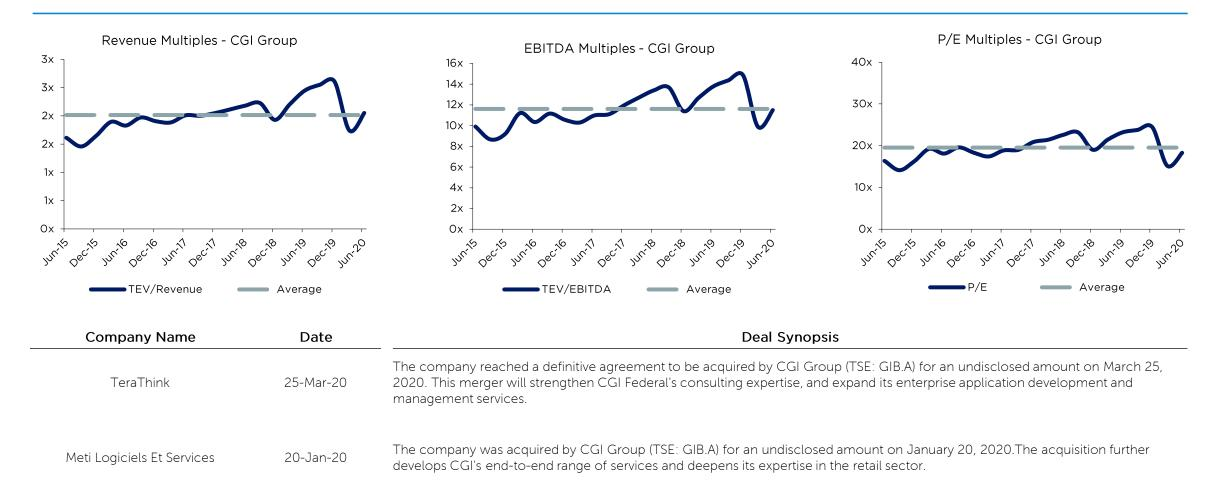
CGI Group

CGI Group is a Canada-based IT-services provider with an embedded position in North America and Europe.

The company generates more than CAD 12 billion in annual revenue, employs over 77,000 personnel, and operates across 400 offices in 40 countries. CGI offers a broad portfolio of services such as consulting, systems integration, application maintenance, and business process outsourcing. The company's largest vertical market is government, which contributes around 33% of group revenue.













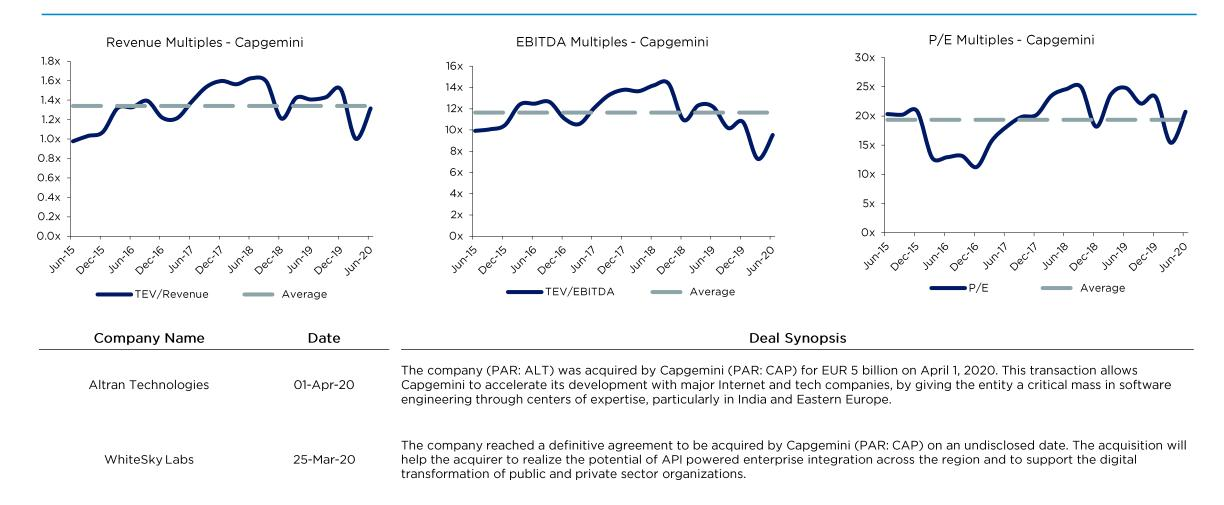
Capgemini

Capgemini is a French IT services company with a global presence.

The firm has over 450 offices globally, with more than half of its employees based in India. Capgemini provides services related to IT consulting, infrastructure management, and business process outsourcing.



Capgemini







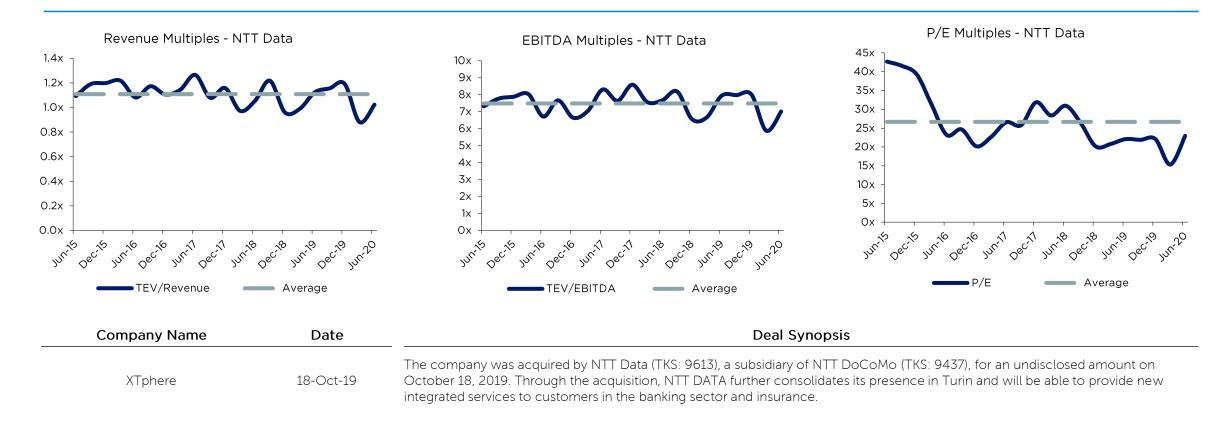
NTT Data

NTT Data Corp provides IT services to a wide range of business fields.

The company's operations are divided into three segments: global, public and social infrastructure; enterprise and solutions; and financial. Each segment contributes approximately an even proportion of the company's revenue. The services the company provides include system integration by constructing systems tailored to individual customer needs, multiple Internet and computer network-based information and processing services, consulting that evaluates customers' management issues, system support for large-scale systems, and new IT-based business models. The company is based in Japan but has a global presence.







CloudHedge 21-Jun-19 The company received an undisclosed amount of financing from NTT Data (TYO: 9613) on June 21, 2019. The financing would allow the company to expand its offerings in multiple geographies with NTT DATA to support increased client and product demands.





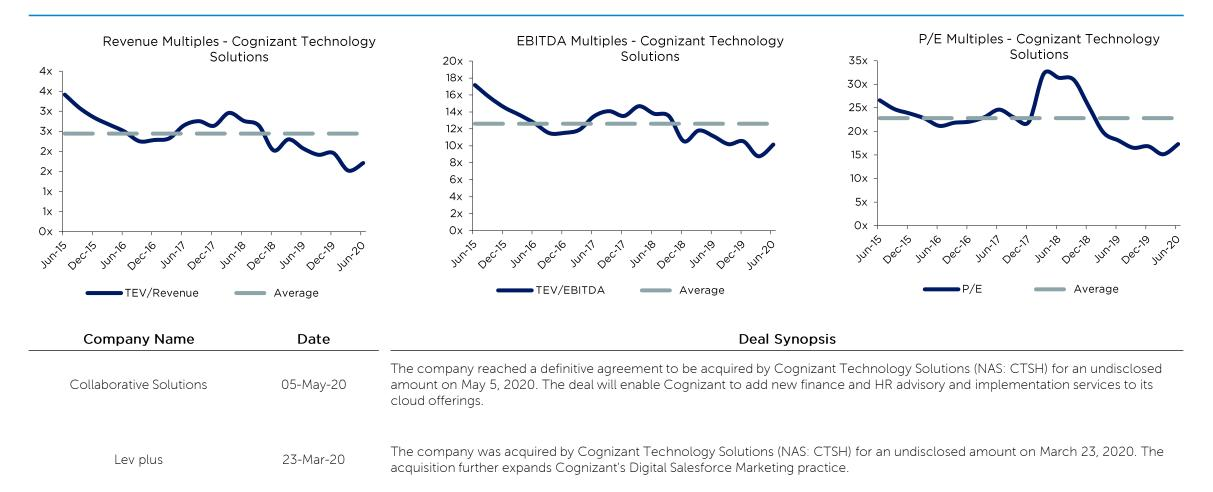
Cognizant Technology Solutions

Cognizant is a global IT services provider, offering consulting and outsourcing services to some of the world's largest enterprises.

Cognizant is a global IT services provider, offering consulting and outsourcing services to some of the world's largest enterprises spanning the financial services, media and communications, healthcare, natural resources, and consumer products industries. Cognizant employs nearly 300,000 people globally, roughly 70% of whom are in India, although the company's headquarters are in Teaneck, New Jersey.



Cognizant







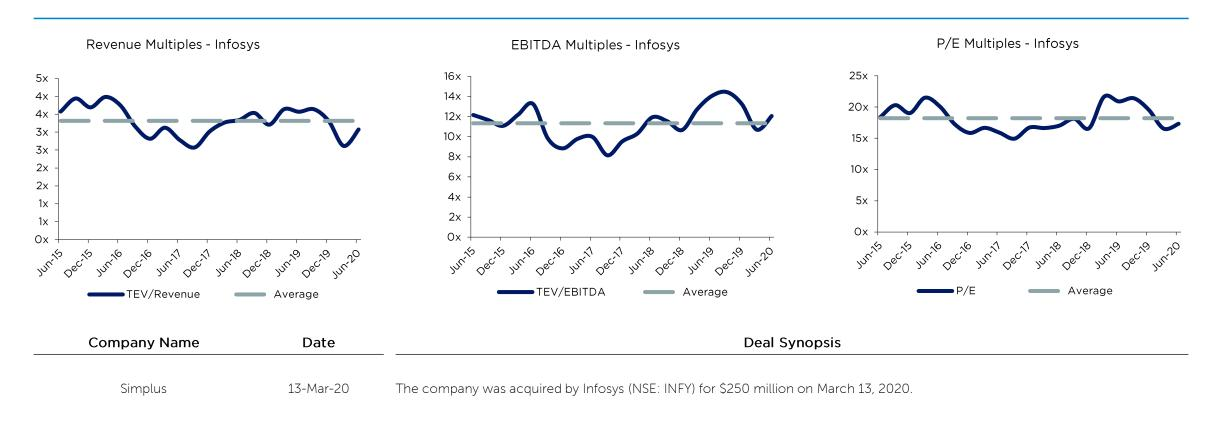
Infosys

Infosys is a global provider of consulting and IT services.

The company was founded in 1981, employs more than 200,000 staff, and serves clients in over 40 countries. Infosys provides myriad services, including business process outsourcing, IT outsourcing, consulting and systems integration, among many others. The firm serves more than 20 industries ranging from financial services and healthcare to manufacturing and consumer packaged retail.



Infosys



Eishtec 07-Oct-19 The company was acquired by Infosys BPM, a subsidiary of Infosys (NSE: INFY) for an undisclosed amount on October 7, 2019.





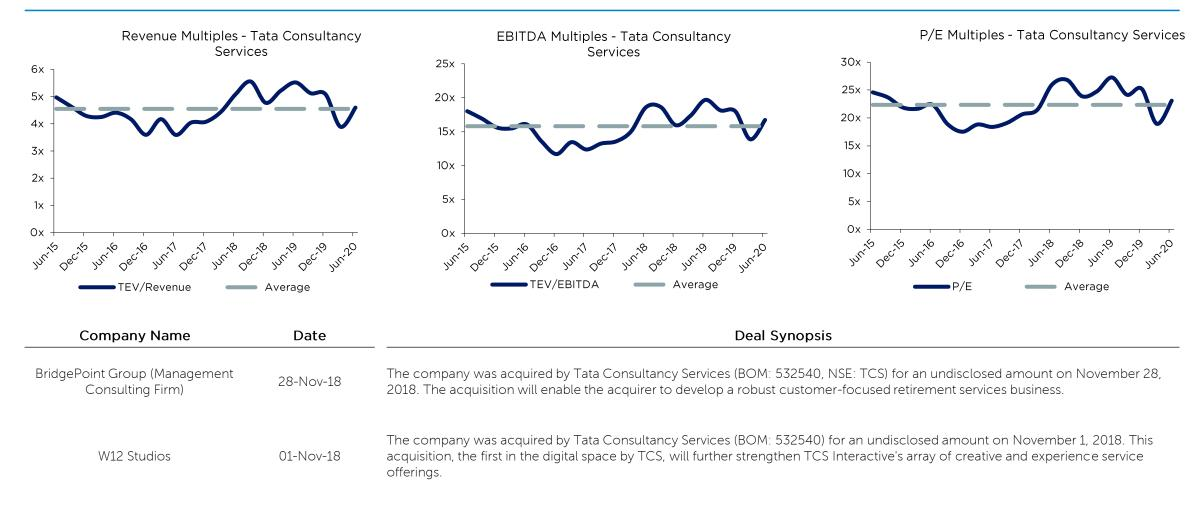
Tata Consultancy Services

Tata Consultancy Services is India's largest IT services provider.

The company was founded in 1968 and has its headquarters in Mumbai. The firm provides end-to-end IT and consulting services across the globe and has over 200 offices in 50 countries and 183 solution centers in 19 countries. The company employs over 430,000 staff, which makes it one of the largest IT employers in the world. TCS derives a significant portion of its revenue from the North American market and the banking, financial services, and insurance industry.



Tata Consultancy Services







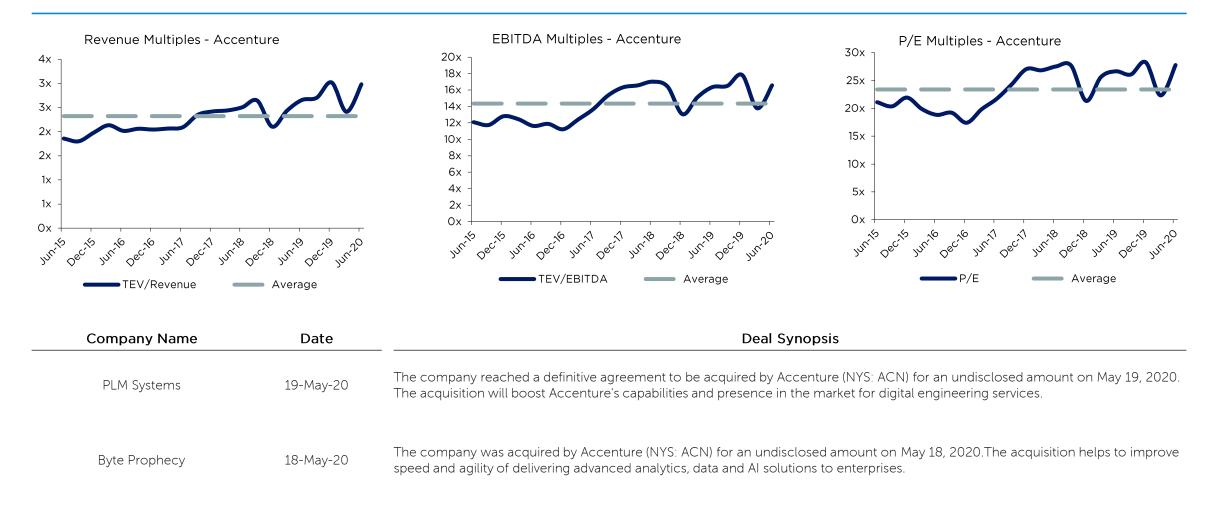
Accenture

Accenture is a leading global IT services firm that provides consulting, strategy, and technology and operational services.

These services run the gamut from aiding enterprises with digital transformation, to procurement services, to software system integration. The company provides its IT offerings to a variety of sectors, including communications, media and technology, financial services, health and public services, consumer products, and resources. Accenture employs just under 500,000 people throughout 200 cities in 51 countries.



Accenture





Contact Info

7MA provides Investment Banking & Advisory Services to the Business Services and Technology Industries globally. We advise on M&A and private capital transactions and provide market assessments and benchmarking.

As a close-knit team with a long history together and a laser focus on our target markets, we help our clients sell their companies, raise capital, grow through acquisitions, and evaluate new markets. Securities offered through 7M Securities LLC.

