





July 2018



Sector Dashboard [4]

Public Basket Performance [5]

Operational Metrics [7]

Valuation Comparison [10]

Recent Deals [13]

Appendix [14]



Overview

7MA provides Investment Banking & Advisory Services to the Business Services and Technology Industries globally. We advise on M&A and private capital transactions, and provide market assessments and benchmarking. As a close knit team with a long history together and a laser focus on our target markets, we help our clients sell their companies, raise capital, grow through acquisitions, and evaluate new markets. We publish our sectorwatch, a review of M&A and operational trends in the industries we focus.

Dashboard

- Summary metrics on the sector
- Commentary on market momentum by comparing the most recent 12-month performance against the last 3-year averages.

Public Basket Performance

 Summary valuation and operating metrics for a basket of comparable public companies

Valuation Comparison

Graphical, detailed comparison of valuation multiples for the public basket

Recent Deals

 The most recently announced deals in the sector



Dashboard



Revenue Growth Momentum

↓-0.002

1 - year revenue growth compared to revenue growth average for last 3 years

Current revenue growth rate is less than the average of the last 3 years, indicating that the market may be flattening or declining

Pricing / Gross Margin Momentum

1.2%

1 - year gross profit % compared to gross profit % average for last 3 years

Current gross profit margin exceeds the average of the last 3 years gross profit margin by this amount, indicating supplier pricing power

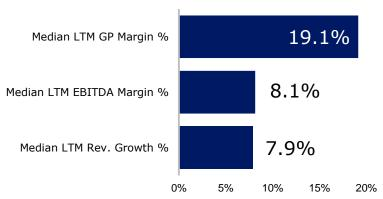
Profitability Momentum

10.9%

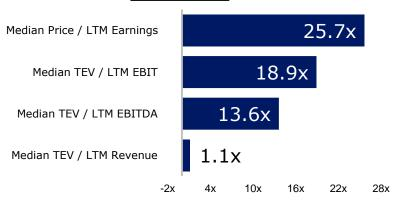
1 - year EBITDA % compared to EBITDA % average for last 3 years

Current EBITDA margin exceeds the average of the last 3 years EBITDA margin by this amount, a condition that may attract new entrants

Operating Metrics



Valuation







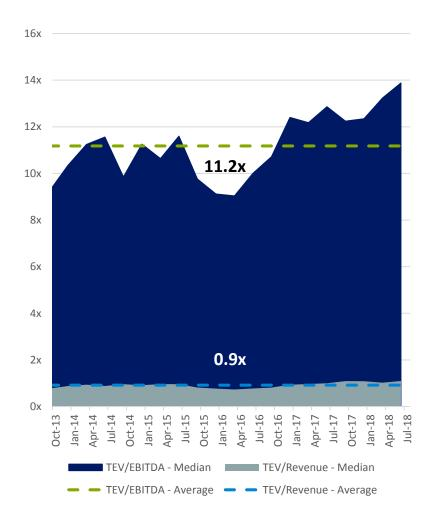
Company	TEV \$m	LTM Rev \$m	Rev Growth YoY	GP %	EBITDA %	TEV / Rev X	TEV / EBITDA X	# FTEs	Rev / FTE \$k
Willdan Group, Inc.	278	260	7%	30%	7%	1.1	15.3	631	411
NV5 Global, Inc.	861	364	50%	50%	12%	2.4	19.0	1,653	220
RPS Group plc	858	852	6%	26%	10%	1.0	10.1	5,340	160
Arcadis NV	2,050	3,865	-3%	18%	6%	0.5	9.1	26,162	148
Stantec Inc.	3,497	2,655	2%	53%	10%	1.3	13.0	22,000	121
Tetra Tech, Inc.	3,635	2,110	4%	18%	11%	1.7	15.4	16,000	132
WSP Global Inc.	6,277	5,598	11%	18%	7%	1.1	15.5	42,000	133
AECOM	8,595	19,120	9%	3%	4%	0.4	9.7	87,000	220
SNC-Lavalin Group Inc.	9,634	7,690	19%	20%	9%	1.3	14.2	52,448	147
Jacobs Engineering Group Inc.	10,993	11,854	16%	19%	7%	0.9	13.6	44,800	265
Average	4,668	5,437	12%	25%	8%	1.2	13.5	29,803	196
Median	3,566	3,260	8%	19%	8%	1.1	13.9	24,081	154

share price as of 07Jul18

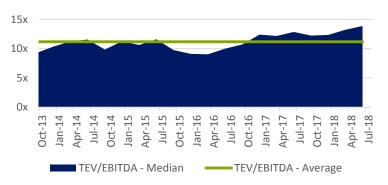


Public Basket Valuation Trends

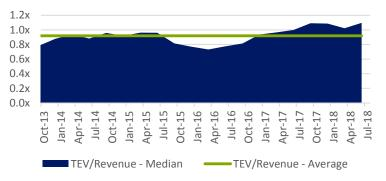




Public EBITDA Multiples over Time



<u>Public Revenue Multiples over Time</u>

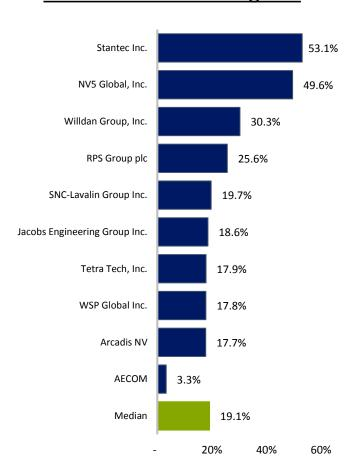




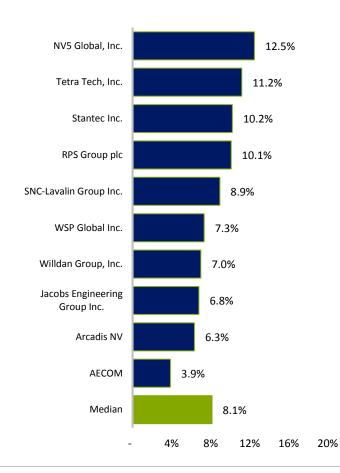
Operational Metrics



LTM Gross Profit Margin %



LTM EBITDA %

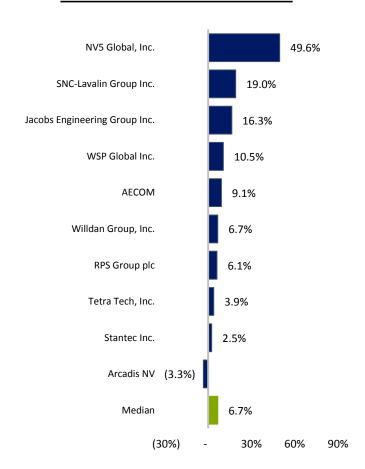




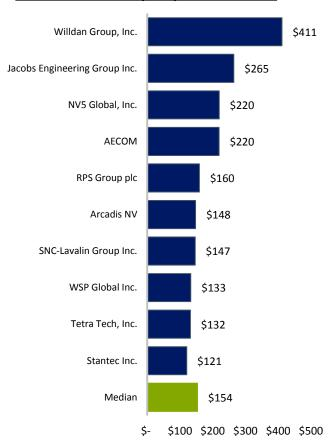
Operational Metrics



LTM Revenue Growth %



LTM Revenue per Full Time Employee x 000's

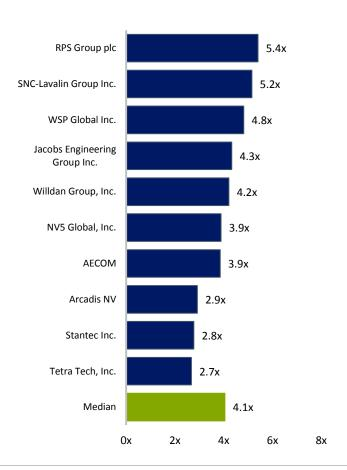




Operational Metrics



Accounts Receivable Turnover



Average Days Sales Outstanding



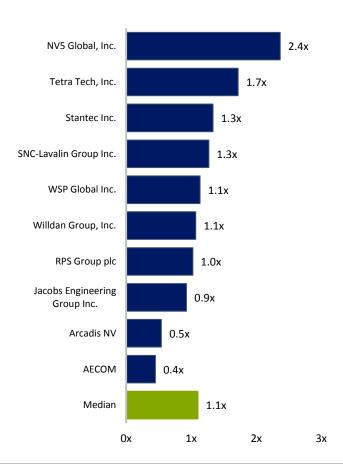


200

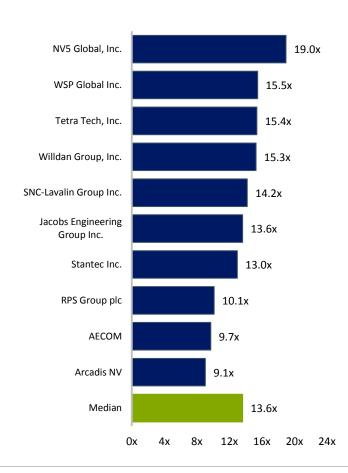
Valuation

\$

TEV / LTM Revenue



TEV / LTM EBITDA

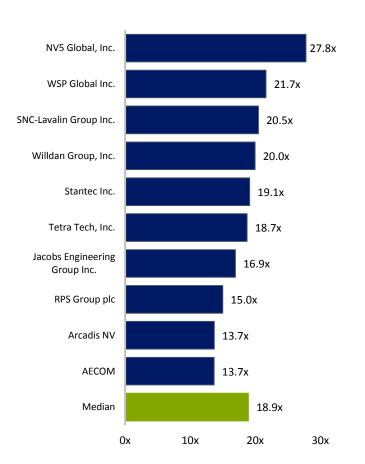




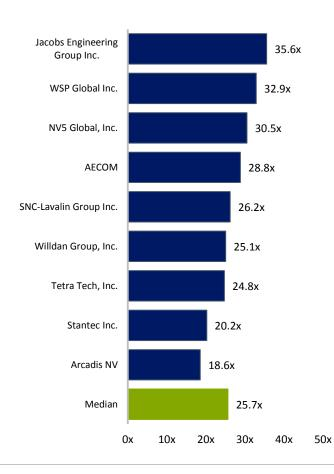
Valuation



TEV / LTM EBIT



Price / LTM Earnings

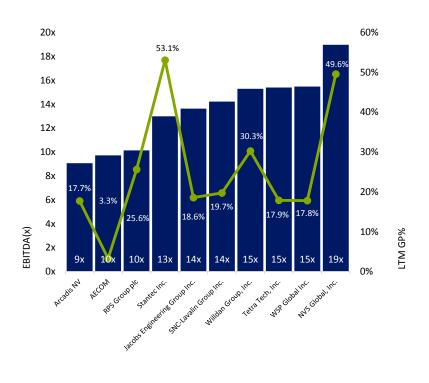




Valuation

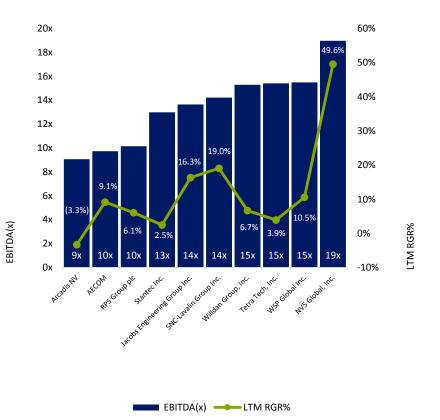
\$

<u>Historical Valuation Multiples</u> <u>versus Gross Profit</u>



■ EBITDA(x) ———LTM GP%

Historical Valuation Multiples versus Revenue Growth Rate





Recent Transactions

Date	Target	Buyer / Investor	Transaction Value	Target Revenue	TEV / Revenue	TEV / EBITDA
30Jun18	Western Utility and Tetra Tech Utility Construction of Tetra Tech, Inc.	Hylan	-	-	-	-
28Jun18	Source Testing Group Of Burns & McDonnell, Inc.	Civil & Environmental Consultants, Inc.	-	-	-	-
26Jun18	Vali Cooper & Associates, Inc.	TRC Companies, Inc.	-	-	-	-
1Mar18	McDowell Scheduling, Inc.	Gafcon, Inc.	-	-	-	-
23Jun18	StoneHill Environmental, Inc.	Corporate Environmental Advisors Inc.	-	-	-	-
21Jun18	BergerABAM Inc.	The Louis Berger Group, Inc.	-	-	-	-
18Jun18	CLEAResult Consulting, Inc.	TPG Growth; TPG The Rise Fund	-	-	-	-
18Jun18	30 Forensic Engineering	-	-	-	-	-
14Jun18	Mmi Engineering Limited	Thornton Tomasetti, Inc.	-	-	-	-
12Jun18	Lord, Aeck & Sargent, Inc.	Katerra Inc.	-	-	-	-
11Jun18	Canadian Industrial Services Division of AECOM	Mullen Group Ltd.	-	-	-	-
1Apr18	Shadpour Consulting Engineers, Inc.	MNS Engineers, Inc.	-	-	-	-
7Jun18	NTA Monitor Limited	Intertek Group plc	-	4.30	-	-
5Jun18	Industrial Environmental Technology Business of Babcock & Wilcox Enterprises, Inc.	Dürr Inc.	130.00	-	-	-
5Jun18	F.X. Browne, Inc.	Bogia Engineering Inc.	-	-	-	-
1Jun18	Community Planning Partners, Inc.	Summit Design And Engineering Services, Pllc	-	-	-	-
30May18	Michael Green Architecture Inc.	Katerra Inc.	-	-	-	-
30May18	Walker Coen Lorentzen Architects, Inc.	RDG Planning & Design	-	-	-	-
29May18	Tsiouvaras Simmons Holderness, Inc.	Reynolds Smith & Hills Inc.	-	-	-	-
23May18	Babcock & Wilcox Enterprises, Inc.	Steel Partners Holdings L.P.	837.91	1,477.99	0.6x	NM
22May18	GVA How Planning	GVA Grimley Ltd.	-	-	-	-
21May18	Polaris Alpha	Parsons Corporation	-			-
21May18	BHNT Architects, P.C.	LaBella Associates, D.P.C.	-	-	-	-
18May18	Assets of GreenOwl Mobile Inc	IBI Group Inc.	-	-	-	-
17May18	Substantially All Assets of Blue Mountain Inc.	The Thrasher Group	-	-	-	-
15May18	Nevada Construction Services Inc.	Partner Assessment Corporation, Inc.	_	_	_	_
14May18	JVP Engineers, PC	Ameresco Federal Solutions, Inc.	-	-	-	-
8May18	Cirrus Associates, LLC	EnSafe, Inc.	-	-	-	-
7May18	Ricor Engineering Ltd.	Dillon Consulting Limited	-	-	-	-
7May18	Pastor, Behling & Wheeler, LLC	Golder Associates Inc.	-	-	-	-
3May18	Centerpoint Engineering Inc.	Barry Isett & Associates, Inc	_	_	_	_
1May18	James W. Sewall Company	Treadwell Franklin Infrastructure Capital IIc	_	_	_	_
2May18	E Co Consultants, Inc.	Ardurra Group LLC	_	_	_	_
30Apr18	Newcomb Anderson McCormick, Inc.	Willdan Group, Inc.	_	_	_	_
30Apr18	Concept Design PC	Ghafari Associates, LLC	_	_	_	_
26Apr18	Cegertec Inc.	Stantec Inc.	_	_	_	_
25Apr18	Luiz Leon & Associates Ltd.	McIntosh Perry Consulting Engineers Ltd.	_	_	_	_
23/hpi 10	Ediz Econ & Associates Etai	refricts ren, consulting Engineers Ltd.				

Total









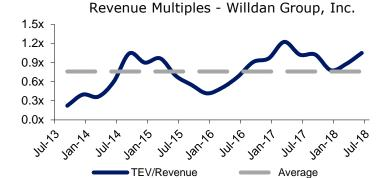
Willdan Group, Inc.

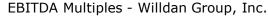
Willdan Group, Inc., together with its subsidiaries, provides professional technical and consulting services to utilities, private industry, and public agencies at various levels of government primarily in the Unites States. It operates through four segments: Energy Efficiency Services, Engineering Services, Public Finance Services, and Homeland Security Services. The Energy Efficiency Services segment offers comprehensive surveys, program design, master planning, benchmarking analysis, design engineering, construction management, performance contracting, installation, alternative financing, and measurement and verification services. The Engineering Services segment provides a range of engineering related services, such as building and safety, city engineering, code enforcement, development plan review and inspection, disaster recovery, geotechnical and earthquake engineering, landscape architecture, planning, program and construction management, contract staff support, structural engineering, surveying and mapping, traffic engineering and planning, transportation, and water resources services. Willdan Group, Inc. was founded in 1964 and is headquartered in Anaheim, California.

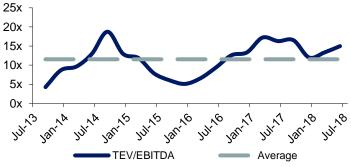


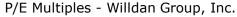
Key Development Headline

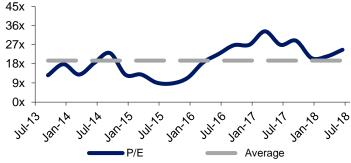
4/30/18 Willdan Group, Inc. (NasdaqGM:WLDN) acquired Newcomb Newcomb Anderson Mccormick, Inc.















NV5 Global, Inc.

NV5 Global, Inc. provides professional and technical engineering and consulting services to public and private sector clients in the infrastructure, energy, construction, real estate. environmental markets in the United States and internationally. It operates through two segments, Infrastructure; and Building, Technology & Sciences. The company offers site selection and planning, design, water resources, transportation, structural engineering, land development, surveying, power delivery, building code compliance, and other services; and construction materials testing and engineering, geotechnical engineering and consulting, and forensic consulting services. It also provides governmental outsourcing and consulting, and technical outsourcing services, as well as building program management services. In addition, the company offers mechanical, electrical, and plumbing design services; commissioning services; energy performance, management, and optimization services. NV5 Global, Inc. was founded in 1949 and is headquartered in Hollywood, Florida.

Date Key Development Hea	adline
--------------------------	--------

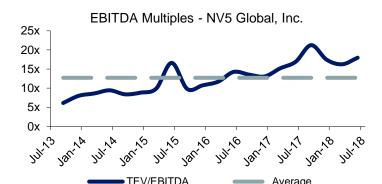
6/7/18 NV5 Global Seeks Acquisitions 3/8/18 NV5 Global Mulls acquisitions

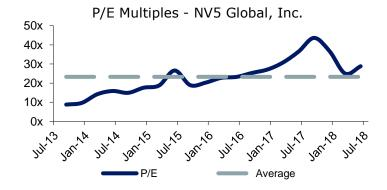
2/6/18 NV5 Global, Inc. (NasdaqCM:NVEE) acquired CSA (M&E)

Limited.

TEV/Revenue

Revenue Multiples - NV5 Global, Inc.









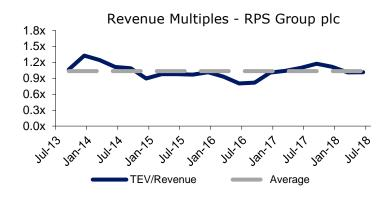
RPS Group plc

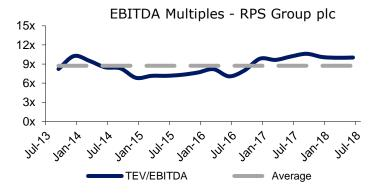
RPS Group plc, a consultancy company, provides advice on the development and management of the built and natural environment: planning and development strategic infrastructure; and evaluation and development of energy, water, and other resources. The company operates through Built and Natural Environment, Energy, and Australia Asia Pacific segments. It offers consultancy services, including environmental assessment, project management, water resources management, oceanography, health and safetv. management, town and country planning, building, landscape and urban design, surveying, and transport planning to various aspects of the property and infrastructure development and management sectors. The company also provides integrated technical, commercial, and project management support and training services in the fields of geoscience, engineering and health, safety, and environment to the oil and gas sector. The company operates primarily in Europe, North America, and Australia. RPS Group plc was incorporated in 1987 and is headquartered in Abingdon, the United Kingdom.

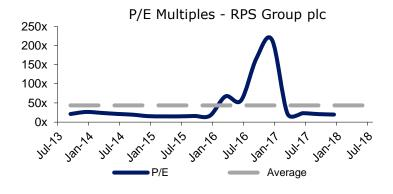
|--|

Key Development Headline

3/1/18 RPS Group plc Seeks Acquisitions







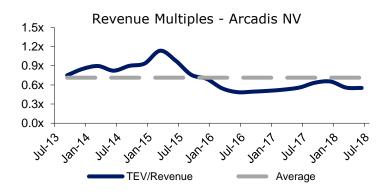


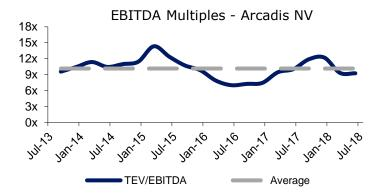


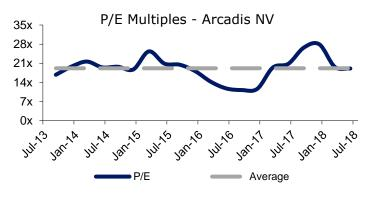
Arcadis NV

Arcadis NV operates as a design and consultancy firm for natural and built assets worldwide. The company operates through Europe & Middle East, the Americas, Asia Pacific, and CallisonRTKL segments. It offers design, consultancy, engineering, project, and management services for various sectors. The company provides architectural design, landscape architecture, and performance driven architecture services; business advisory services for asset strategy and performance, business transformation and resiliency, investment and finance, and technology and information; and construction management and site supervision, cost management, program management, and project management services. Arcadis NV was founded in 1888 and is headquartered in Amsterdam, the Netherlands.

Date	Key Development Headline
6/4/18	Arcadis and Techstars Partner to Bring Innovative Solutions to
	the Natural and Built Environment
1/9/18	ARCADIS NV (ENXTAM:ARCAD) acquired Skipworth Engelhardt
	Asset Management Strategists Limited.
10/24/17	An unknown buyer acquired infrastructure business in the Czech
	Republic from Arcadis NV (ENXTAM:ARCAD).
7/26/17	${\sf ARCADIS\ NV\ (ENXTAM:} ARCAD)\ acquired\ E2\ ManageTech,\ Inc.$







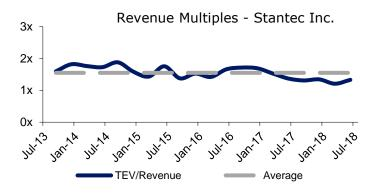


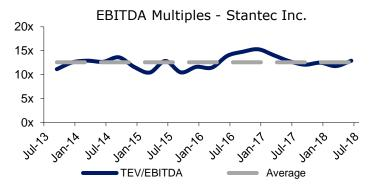


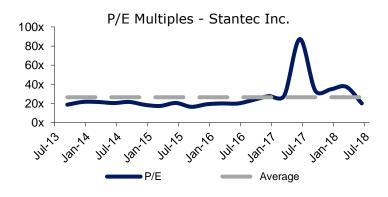
Stantec Inc.

Stantec Inc. provides professional consulting services in the area of infrastructure and facilities for clients in the public and private sectors in Canada, the United States, and internationally. It operates through four segments: Consulting Services - Canada, Consulting Services - United States, Consulting Services -Global, and Construction Services. The company offers consulting services in engineering, architecture, interior design, landscape architecture, surveying, environmental services, project management, and project economics. It also provides construction, construction management, and project delivery atrisk services primarily on water-related projects, as well as professional supervision services to various clients in the United States and the United Kingdom. The company was formerly known as Stanley Technology Group Inc. and changed its name to Stantec Inc. in October 1998. Stantec Inc. was founded in 1954 and is headquartered in Edmonton, Canada.

Date	Key Development Headline
5/16/18	Stantec, Tetra Tech and Hatch Forms Joint Venture
5/10/18	Stantec Seeks Acquisitions
4/25/18	Stantec Inc. (TSX:STN) entered into a letter of intent to acquire
	Cegertec Inc.
3/31/18	Stantec Inc. (TSX:STN) completed the acquisition of Traffic
	Design Group.
3/29/18	Stantec Inc. (TSX:STN) completed the acquisition of Occam
	Engineers Inc.







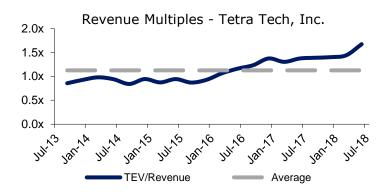


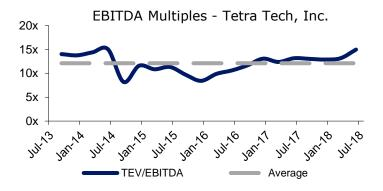


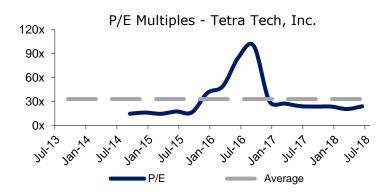
Tetra Tech, Inc.

Tetra Tech, Inc. provides consulting and engineering services worldwide. It operates through two segments, Water, Environment and Infrastructure (WEI); and Resource Management and Energy (RME). The WEI segment offers early data collection and monitoring, data analysis and information technology, science and engineering applied research, engineering design, construction management, and operations and maintenance services; and climate change and energy management consulting, as well as greenhouse gas inventory assessment, certification, reduction, and management services. It serves governments, and commercial and industrial clients in water resources analysis and water management, environmental restoration, government consulting, and civil infrastructure master planning and engineering design markets. Tetra Tech, Inc. was founded in 1966 and is headquartered in Pasadena, California.

Date	Key Development Headline
7/1/18	Hylan acquired Western Utility and Tetra Tech Utility Construction
	of Tetra Tech, Inc. (NasdaqGS:TTEK).
5/16/18	Stantec, Tetra Tech and Hatch Forms Joint Venture
5/3/18	Tetra Tech Seeks Acquisitions
2/1/18	Tetra Tech Mulls Acquisitions
1/24/18	Tetra Tech, Inc. (NasdaqGS:TTEK) acquired Bridgenet
	International Inc.







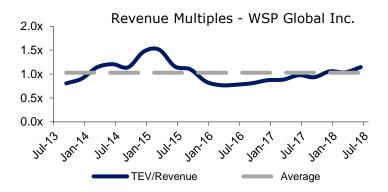


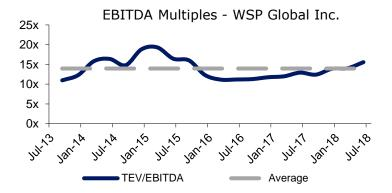


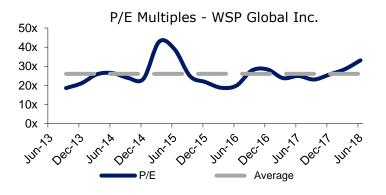
WSP Global Inc.

WSP Global Inc. operates as a professional services company in the United States, Canada, the United Kingdom, Sweden, and internationally. The company's Property & Buildings segment provides technical and management consultancy services, such as structural and mechanical, electrical, and plumbing engineering; and a range of specialist services, including fire engineering, lighting design, vertical transportation, acoustics, intelligent building systems, audiovisual systems, information technology, facade engineering, and green building design. WSP Global Inc. was founded in 1959 and is headquartered in Montreal, Canada.

Date	Key Development Headline
3/21/18	WSP Global Inc. (TSX:WSP) acquired UnionConsult Gruppen AS.
3/15/18	WSP Global Mulls Acquisitions
1/3/18	WSP Global Inc. (TSX:WSP) acquired ISS Proko Oy from ISS Palvelut Oy.
11/26/17	WSP Global Inc. (TSX:WSP) completed the acquisition of Opus International Consultants Limited (NZSE:OIC) from Opus International (NZ) Limited, Accident Compensation Corporation, Paul Robertshawe, Blair Cooper, Blair Tallot, Aspiring Asset Management Limited, Salt Funds Management Limited and other shareholders.
11/1/17	WSP Global Inc. (TSX:WSP) acquired Consultoría Colombiana S.A.







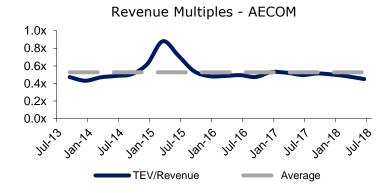


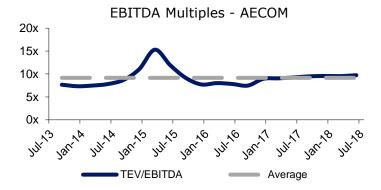


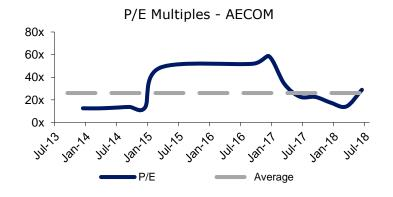
AECOM

AECOM, together with its subsidiaries, engages in designing, building, financing, and operating infrastructure assets worldwide. The company operates through four segments: Design and Consulting Services (DCS), Construction Services (CS), Management Services (MS), and AECOM Capital (ACAP). The DCS segment provides planning, consulting, architectural and engineering design, program management, and construction management services for industrial, commercial, institutional, and government clients, such as transportation, facilities, environmental, and energy/power markets. The CS segment offers building construction and energy, as well as infrastructure and industrial construction services. AECOM was founded in 1980 and is headquartered in Los Angeles, California.

Date	Key Development Headline
6/24/18	Mullen Group Ltd. (TSX:MTL) completed the acquisition of
	Canadian industrial services division of AECOM.
6/10/18	Mullen Group Ltd. (TSX:MTL) entered into an agreement to
	acquire Canadian industrial services division of AECOM.
6/7/18	AECOM and Shanghai Greenland Construction Group Co. Ltd.
	Announce Strategic Cooperation to Develop Integrated Delivery
	Projects in People's Republic of China and Globally
6/6/18	AECOM and Mushroom VR to Develop Virtual Reality
	Technologies
5/8/18	AECOM Seeks Sale Of Non-core Oil And Gas Operation







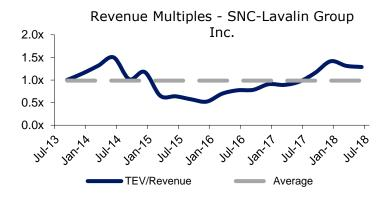


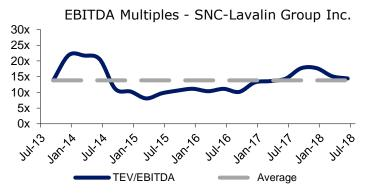


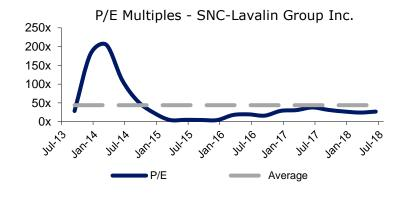
SNC-Lavalin Group Inc.

SNC-Lavalin Group Inc. provides consulting, design, engineering, construction, and operation and maintenance services worldwide. It operates through Mining & Metallurgy, Oil & Gas, Power, Infrastructure, Atkins, and Capital segments. The company offers various solutions for projects in the aluminum, gold, copper, iron ore, nickel, fertilizer, sulphur, and other projects. It also undertakes oil and gas projects in the upstream, midstream, downstream, and supporting infrastructure sectors, as well as supports clients in the asset lifecycle from front-end evaluation through decommissioning. SNC-Lavalin Group Inc. was founded in 1911 and is headquartered in Montreal, Canada.

Date	Key Development Headline
12/20/17	SNC-Lavalin to Form a Joint Venture with ABB
10/30/17	SNC-Lavalin Group Inc. (TSX:SNC) acquired Data Transfer
	Solutions, Inc. for \$45 million.
9/29/17	SNC-Lavalin Group Inc. (TSX:SNC) completed the acquisition of
	additional 26% stake in Saudi Arabia Kentz Co. LLC.
8/2/17	SNC-Lavalin Group Inc. (TSX:SNC) signed an agreement to
	acquire additional 26% stake in Saudi Arabia Kentz Co. LLC for
	\$45.8 million.
7/26/17	SNC-Lavalin Seeks Acquisitions







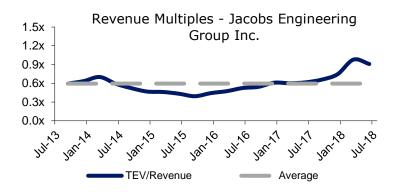


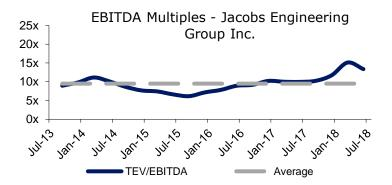


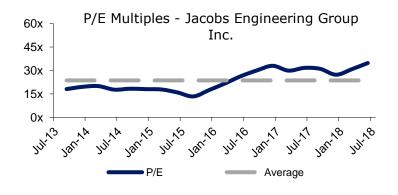
Jacobs Engineering Group Inc.

Jacobs Engineering Group Inc. provides technical, professional, and construction services. It offers project services that include engineering, architectural, interiors, design, planning, and related services, as well as planning, scheduling, procurement, estimating, cost engineering, project accounting and delivery, safety, and other support services. The company also provides process, scientific, and systems consulting services, including performing pricing studies, market analyses, and financial projections in determining the feasibility of a project; performing gasoline reformulation modeling; analyzing and evaluating layout and mechanical designs for complex processing plants; analyzing automation and control systems; The company was founded in 1947 and is headquartered in Dallas, Texas.

Date	Key Development Headline
12/14/17	Jacobs Engineering Group Inc. (NYSE:JEC) completed the
	acquisition of CH2M HILL Companies, Ltd. from Apollo
	Management VIII, L.P., managed by Apollo Global Management,
	LLC (NYSE:APO) and others.
9/28/17	Neste Oyj (HLSE:NESTE) acquired the remaining 40% stake in
	Neste Jacobs Oy from Jacobs Engineering Group Inc.
	(NYSE:JEC).
8/30/17	Jacobs Engineering Group Inc. (NYSE:JEC) acquired Blue
	Canopy Group, LLC.
8/2/17	CH2M HILL Companies, Ltd., Jacobs Engineering Group Inc
	M&A Call
8/2/17	CH2M HILL Companies, Ltd., Jacobs Engineering Group Inc
	M&A Call









Contact Information

7MA provides Investment Banking & Advisory Services to the Business Services and Technology Industries globally. We advise on M&A and private capital transactions, and provide market assessments and benchmarking. As a close-knit team with a long history together and a laser focus on our target markets, we help our clients sell their companies, raise capital, grow through acquisitions, and evaluate new markets. Securities offered through 7M Securities LLC.

Leroy Davis, Partner	704.899.5962	leroy@7mileadvisors.com
Tripp Davis, Partner	704.899.5762	tripp@7mileadvisors.com
Andy Johnston, Partner	704.899.5961	andy@7mileadvisors.com
Tom Dinnegan, Managing Director	310. 426.2410	tom@7mileadvisors.com
Ben Lunka, Managing Director	704.496.2995	ben@7mileadvisors.com
Jeff Stoecklein, Managing Director	312.373.3737	jeff@7mileadvisors.com
Kristina Sergueeva, Director	704.899.5149	kristina@7mileadvisors.com
Neil Churman, Director	704.899.5960 x 121	neil@7mileadvisors.com
John Cooper, Director	704.973.3996	john@7mileadvisors.com
Tim Frye, Director	704.973.3994	tim@7mileadvisors.com
Casey Augustine, Business Development - Manager	704.973.3999	casey@7mileadvisors.com
Nicholas Prendergast, Financial Analyst	704.899.5960	nicholas@7mileadvisors.com
Ariail Siggins, Marketing Director	704.899.5960 x 123	ariail@7mileadvisors.com
Sydney Larese, Associate	704.899.5960	sydney@7mileadvisors.com
Marty Johnson, Associate	704.899.5960	marty@7mileadvisors.com
Rory Julyan, Associate	704.899.5960	rory@7mileadvisors.com
Garth Martin, Associate	704.899.5960 x 109	garth.martin@7mileadvisors.com
Chevonese Dacres, Analyst	360.499.1502	chevonese@7mileadvisors.com

